
Confrontation Against An Armed Shooter For Educational Staff

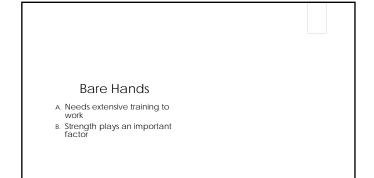


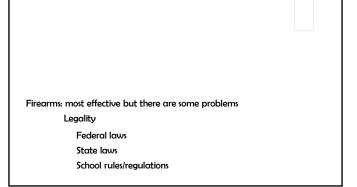


<u>video</u>

Window breaking







Impact weapons

Blunt or sharp Blunt heavy objects hammer

Sharp weapons

Screwdriver Scissors

Fire Extinguisher

A. Easy to find

- A. Easy to find
 B. Easy to get off hanger
 C. Makes great smoke screen
 D. Effects eyes and breathing
 E. Heavy, strong can be used for striking and a breaching tool

Attack

Head, face, neck with aggression and speed multiple times

Take away gun


- Keep away from the muzzle and make sure its not pointed at you
- Push barrel up to avoid pointing at others
- Take away then strike face and/or neck area with weapon




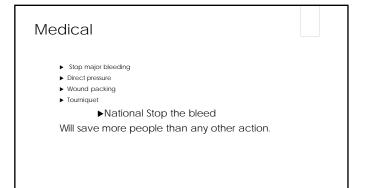
Secure Door

Pile desks chairs and other heavy objects at door Stand to the side of the door Attack shooter when he pushes thru

Live fire	
Gunshots sound different than movie sounds.	
Gunfire inside sounds different than outside	







Communication plan Have a way to communicate with the outside words A. Cellphone B. Facebook, email etc. C. Witten words taped in the windows C. Yelling