

Table of Contents

SURVEY SALARY DATA

- 1 Population, Valuation, County Commissioner, and County Manager
- 2 Assistant County Manager and Assistant to the Manager
- 3 Board of Elections, Elections Director, and Elections Specialist
- 4 Clerk to the Board of County Commissioners
- 5 County Attorney
- 6 Finance Director, Purchasing Agent, Accountant, and Accounting Technician
- 7 Human Resources Director, Analyst, and Technician
- 8 Planning Director, County Planner, Planner, and Senior Planner
- 9 Information Technology Director, Systems Administrator, and PC Consultant
- 10 Tax Administration Positions

Part One: Tax Administrator, Tax Assessor, Tax Collector, and Property/Revaluation Appraiser

Part Two: Property Mapper, Business Personal Property Appraiser, Tax Customer Service Representative, and Tax Technician

- 11 GIS Administrator and Technician
- 12 Library Director, Public Health Director, Mental Health Director, and Social Services Director
- 13 Librarian, Library Branch Manager, and Library Assistant
- 14 Register of Deeds, Assistant Register of Deeds, and Deputy Register of Deeds
- 15 Parks and Recreation Positions

Part One: Parks and Recreation Director, Recreation Program Supervisor, Senior Center Supervisor, and Nutrition Program Supervisor Part Two: Parks Maintenance Supervisor, Parks Maintenance Technician, and Natural Resources Conservation Technician

16 Sheriff's Office Positions

Part One: Sheriff, Chief Deputy and Deputies, and Detention/Correctional Positions

Part Two: Emergency Telecommunications

- 17 Animal Control Officer, Animal Shelter Attendant
- 18 Director of Emergency Services, Assistant Director—EMS, and Other EMS Positions
- 19 Fire Marshal, Fire Inspector, Emergency Services Director, Emergency Management Coordinator, and Veteran Services Officer
- 20 Building, Electrical, Plumbing, or Mechanical Inspector
- 21 Public Utilities Director, Water System Supervisor, and Water/Wastewater Treatment (Varied Positions)
- 22 Solid Waste Management Positions

Part One: Solid Waste Director, Landfill Supervisor, and Solid Waste Truck Driver

Part Two: Landfill Equipment Operator, Solid Waste Site Attendant, and Equipment Mechanic

- 23 Environmental Health Supervisor and Specialist, Income Maintenance Caseworker, and Social Worker
- 24 Office Assistant/Processing Assistant, Public Health Nurse, Physician Extender, and Nutritionist
- 25 Public Health Educator, Foreign Language Interpreter, Business Officer, Medical Records Assistant, and Substance Abuse Counselor
- 26 County Engineer, Custodian, and Grounds Maintenance Worker
- 27 Zoning Code Enforcement Officer, Economic Development Director, Tourism Director, and Public Information Officer
- 28 Administrative Support Specialists, Office Assistant, and Utility Customer Service Representatives
- 29 Risk Manager and Safety Coordinator
- 30 Social Services Attorney
- 31 North Carolina Cooperative Extension Service County Extension Director

EMPLOYEE BENEFITS

- 32 Holidays and Vacation Leave
- 33 Part-Time Employee Benefits and Sick Leave
- 34 Reimbursement Rates, Employment Data, and Longevity Pay Plans
- 35 Workweek and Overtime Policies
- 36 Employee/Retiree Health Insurance
- 37 Dental and Life Insurance
- 38 401k, Position Classification, and Pay System
- 39 County Commissioner Benefits
- 40 Miscellaneous HR Practices

Introduction

The School of Government has been producing *County Salaries in NC* for nearly 65 years. This means that County Salaries reports have been produced since the introduction of color television, the British Invasion (of the Beatles), the introduction of the Sony Walkman, the fall of the Berlin Wall, and the launch of the Hubble Telescope. County Salary reports have seen quite a bit of U.S. history.

The millennium is a completely different time for counties, both economically and politically. Public service is a tougher enterprise and budget constraints have not made it easier. Yet county employees continue to effectively deliver public goods and services, whether giving flu shots, or responding to natural disasters.

To help you effectively manage the human capital necessary to deliver these functions, the School of Government is pleased to publish the *2014 County Salaries in NC* information on salaries and working conditions in North Carolina counties

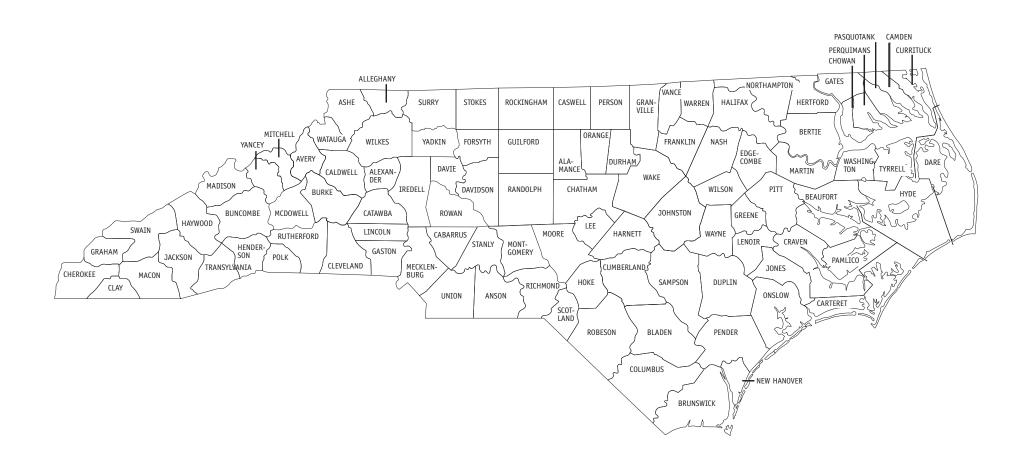
Of course, your willingness to provide salary and benefits information makes this report possible. As do the efforts of Larry Kerr and the MAPS Group, who engage in tedious and painstaking work to compile and analyze the data.

Ninety-five percent of counties responded to the survey, providing data about 127 appointed classes/ positions and four elected positions that are typically a part of county government in this state. Among the highlights: 19 percent of responding counties increased performance pay (by an average 2.4%), while 31 percent of responding counties provided cost-of-living increases (by 2.3% on average.) This translates to average pay increases of nearly than 5/10 of 1 percent for performance and more than 7/10 of one percent for cost-of-living across the 95 responding counties in North Carolina.

We hope you find the data useful as you hire, promote and reward county employees.

Leisha DeHart-Davis Associate Professor Idehart@sog.unc.edu 919.966.4189


North Carolina Counties



January 2014						
January 2017		Approx.				T
	Est.	Valuation	Chair			
	Pop'n	2012-2013	Board of	County		County
County	2013	(Millions)	Commissioners	Commissioner	YOS	Manager/Administrator
Alamance	153,029	\$12,353	\$11,000 + \$9,600 meetings + \$1,500 travel	\$9,900 + \$8,400 meetings + \$1,500 travel	4	\$115,000 + \$3,000 travel
Alexander	36,853	2,346	\$12,000	\$12,000	1	\$114,312
Alleghany	11,237	1,776	\$4,800	\$3,000		\$69,1547
Anson	25,000	1,721	\$9,757 + \$3,500 travel	\$8,298 + \$3,500 travel	2	\$92,308
Ashe	27,000	4,127	\$9,700	\$8,400		vacant ²
very	17,700	4,387	\$8,755	\$5,665		\$79,449 ²
Beaufort	47,759	5,871	\$17,157 + \$3,000 travel	\$9,884 + \$1,800 travel	12	\$119,544 + \$6,000 travel
Bertie	20,653	1,211	\$11,356 + \$4,800 travel	\$9,937 + \$4,800 travel	0.3	\$96,000 + \$4,800 travel
laden	35,000	2,630	\$9,026 + \$4,800 travel	\$8,089 + \$3,600 travel	12	\$101,757 + \$7,200 travel
runswick	107,431	24,282	\$26,000	\$21,000		\$175,862 ¹
uncombe	no data	no data	\$35,584	no data	16	\$218,535
Burke	90,000	6,246	\$7,565 + \$720 travel	\$6,585 + \$720 travel	2	\$124,476
abarrus	184,498	18,928	\$14,049 + \$554 travel	\$12,309 + \$508 travel	2	\$170,520
Caldwell	81,930	5,713	\$5,800 + \$3,816 travel	\$5,800 + \$3,816 travel	4	\$111,011 ⁵
Samden	no data	no data	no data	no data		\$87,150 ¹
arteret	67,632	15,262	\$4,800 + \$3,458 travel + \$35/meeting	\$3,600 + \$2,592 travel + \$35/meeting	2	\$131,950 + \$6,000 travel
aswell	23,719	1,494	\$7,920	\$6,960	6	\$75,000 ²
Catawba	155,500	14,988	\$11,400 + \$3,000 travel	\$9,000 + \$3,000 travel	34	\$211,384 + \$12,000 travel
Chatham	63,505	8,360	\$16,050 + \$6,000 travel + \$150/meeting	\$15,000 + \$6,000 travel + \$150/meeting	17	\$138,6790 + \$6,000 travel
Cherokee	27,444	3,034	\$13,610 + \$1,500 travel + \$125/meeting	\$13,186 + \$1,500 travel + \$125/meeting	3	\$71,400 + \$3,600 travel
Chowan	14,772	1,509	\$7,200	\$6,000	- 1	\$116,000 + \$7,200 travel
Clay	10,853	1,943	\$16,066	\$10,432		78750 ⁴
Cleveland	99,128	7,470	\$10,968 + \$7,200 travel	\$8,748 + \$7,200 travel		\$159,000 + \$7,200 travel
Columbus	57,683	3,158	\$16,235 + \$1,500 travel	\$13,361 + \$1,500 travel		\$97,793
raven	103,505	9,738	\$12,792 + \$6,600 travel	\$11,544 + \$6,600 travel	2	\$148,144 + \$4,800 travel
Cumberland	324,000	19,897	\$27,355 + \$8,400 travel	\$20,492 + \$7,200 travel	-	\$198,469 + \$8,100 travel
Currituck	23,644	5,616	\$15,600	\$14,400		\$111,180 ²
Dare	34,573	11,940	\$9,256 + \$4,900 travel	\$8,801 + \$3,600 travel	6	\$239,794
avidson	162,697	12,942	\$11,691 + \$231/meetings + \$3,660 travel	\$10,208 + \$231/meeting + \$3,360 travel	14	\$135,666
avidson Vavie	41,433	3,681	\$6,098 + \$2,400 travel	\$4,052 + \$2,400 travel	5	\$113.039 + \$7,500 travel
Ouplin	60,398	3,442	\$9,360	\$9,360	8	\$111,498
Ourham	273,392	30,061	\$25,303 + \$3,000 travel	\$21,494 + \$3,000 travel	13	\$205,373 + \$7,200 travel
dgecombe	56,552	2,903	\$6,981 + \$5,400 travel	\$5,278 + \$4,620 travel	12	\$117,260 + \$6,600 travel
orsyth	380,000	31,500	\$23,374	\$20,072	7	\$179,836 + \$7,000 travel
ranklin	62,520	4,244	\$13,752 + \$3,600 travel	\$12,556 + \$3,600 travel	6	\$108,257 ²
Saston	208,049	15,127	\$14,193 + \$6,825 travel	\$12,057 + \$6,175 travel		vacant
Sates	200,010	10,127	ψ11,100 · ψ0,020 ttατοί	ψ12,007 · ψ0,170 travor		radant
Graham						
Granville	59,976	4,115	\$11,400 + \$3,600 travel	\$10,200 + \$3,600 travel	0	\$98,000 + \$5,600 travel
Greene	21,000	1,044	\$2,613	\$3,401		vacant
Guilford	483,081	45,516	\$24,300 + \$1,500 travel	\$20,700 + \$1,500 travel	0.5	\$183,720
lalifax	54,691	3,379	\$10,000 + \$3,000 travel	\$8,600 + \$2,700 travel	10	\$110,006 + \$7,200 travel
arnett	120,000		\$8,994 + \$4,920 travel	\$7,728 + \$4,900 travel	1	\$115,000 + \$6,m0,200 travel
aywood	57,000	6,542	\$13,949	\$12,205	3	\$120,019 + \$7,200 travel
lenderson	108,448	12,475	\$17,565 + \$75/meeting + \$3,650 travel	\$10,906 + \$75/meeting + \$3,650 travel	- f	\$166,235 + \$7,800 travel
lertford	24,669	1,511	\$12,595	\$12,350	8	\$99,277 1
łoke	46,952	2,600	\$10,045	\$9,050	5	\$132,798 ²
lyde	5,822	1107	\$5,493	\$4,120	0.1	\$85,000
redell	162,708	21,107	\$10,917 + \$6,240 travel	\$10,137 + \$5,472 travel	6	\$136,6425 + \$7,000 travel
Jackson	40,448	11,047	\$16,514 + \$50 per meeting	\$11,750 + \$50 per meeting	 	\$123,163 ¹


January 2014						
		Approx.				
	Est.	Valuation	Chair			
	Pop'n	2012-2013	Board of	County		County
County	2013	(Millions)	Commissioners	Commissioner	YOS	Manager/Administrator
Johnston	173,016	13,670	\$7,115 + \$6,000 travel	\$5,244 + \$4,800 travel	14	\$153,700
Jones	10,185	757	\$10,704 + \$3,864 travel	\$1,020 + \$3,864 travel		\$82,315 + \$8,700 travel
_ee	59,989	4,839	\$11,440	\$9,928	6	\$134,112 + \$9,000 travel
-enoir	59,314	3,944	\$18,250	\$14,559		\$102,950
_incoln	79,313	8,790	\$8,568 + \$3,600 travel	\$7,344 + \$3,600 travel	1	\$127,005
McDowell	45,000	3,473	\$10,465 ¹	\$10,465 ¹	26	\$109,014 1,3
Macon	.0,000	0,	7 - 5, - 5 -	¥ ,		
Madison	21,178	1,858	\$7,702 + \$6,840 travel	\$5,269 + \$3,420 travel	0.5	\$68,000 ¹
Martin	25,593	1,995	\$8,785 + \$6,000 travel	\$7,781 + \$6,000 travel	2	\$92.550
Mecklenburg	1,000,000	925,534	\$30,555	\$24,444	0.1	\$228,000 + \$13,200 travel
Mitchell	15,687	1,715	\$4,500 + \$3,600 travel	\$3,000 + \$3,000 travel	0.1	\$65,764
Montgomery	10,007	1,710	\$8,460	\$8,460	2	\$90,000 + \$6,000 travel
	02 202	11 204	\$6,360 + \$2,700 travel			\$115,000 ¹
Moore	92,302	11,204		\$4,680 + \$2,700 travel		
Nash	95,708	6,936	\$10,080	\$8,737		vacant
New Hanover	202,000	29,192	\$24,234+ \$4,290 travel	\$16,446 + \$3,640 travel	1	\$175,000 + \$6,000 travel
Northampton	23,200	1,912	\$7,825 + \$3,888 meeting fee	\$6,933 + \$3,888 meeting fee		\$70,724
Onslow	183,263	13,674	\$13,093 + \$4,800 travel	\$12,059 + \$4,800 travel	4	\$156,000 + \$5,400 travel
Orange	138,550	16,326	\$18,999 + \$3,300 travel	\$14,562 + \$2,700 travel		\$167,713 ¹
Pamlico	13,144	no data	\$4,276 + \$50 meeting + \$3,000 travel	\$3,646 + \$50 meeting + \$2,400 travel		\$82,192 + \$2,400 travel
Pasquotank	40,661	3,441	\$8,400 + \$25/\$50 per meeting	\$7,200 + \$25/\$50 per meeting	0.5	\$107,310
Pender	54,195	6,600	\$16,255 + \$4,800 travel	\$15,362 + \$4,800 travel		\$106,260 + \$10,000 allowance
Perquimans	13,690	1,758	\$6,000 + \$75 meeting fee	\$4,800 + \$75 meeting fee		\$80,919 + \$3,000 travel
Person	39,268	4,055	\$12,684	\$10,080		\$108,459 + \$7,500 travel
Pitt	172,554	11,608	\$11,427 + \$4,800 travel	\$11,427 + \$2,400 travel		\$165,905
Polk	20,000	2,729	\$7,534	\$6,101		\$80,000 ²
Randolph	142,466	10,200	\$8,400 + \$3,000 travel	\$6,000 + \$1,800 travel		\$128,500
Richmond	46,600	2,000	\$10,176 + \$3,000 travel	\$9,528 + \$2,400 travel		\$130,571 + \$5,000 travel 3
Robeson	134,168	5,305	\$18,798 + \$8,400 travel	\$14,512 + \$8,400 travel		\$127,500 ²
Rockingham	93,643	5,505	\$9,401 + \$3,000 travel	\$8,201 + \$3,300 travel		\$139,596
Rowan	138,180	11,695	\$15,206 + \$3,600 travel	\$12,671 + \$3,600 travel		\$135,802 + \$4,200 travel
Rutherford	63,424	no data	\$10,368	\$10,368		\$100,597 + \$3,600 allowance
Sampson	63,649	4,205	\$9,360 + \$30 meeting + \$3,000 travel	\$5,916 + \$30 meeting + \$3,000 travel		\$115,008 + \$3,600 allowance
Scotland	36,000	no data	\$9,636	\$6,276		\$96,240 + \$6,000 travel
Stanly	60,585	4,314	\$10,690 + \$6,000 travel	\$9,432 + \$6,000 travel		\$103,540 + \$6,000 travel
Stokes	00,000	7,014	ψ10,030 1 ψ0,000 μανσι	ψο,τος ι ψυ,υυυ μανει	- 3	ψ100,040 1 ψ0,000 ((ave)
	73,473	5,029	\$8,388 + \$3,600 travel	\$7,548+ \$3,600 travel		\$95,500
Surry Swain	13,413	3,029	φο,300 + φ3,000 liavei	φ7,346+ φ3,000 traver		\$95,500
			044.007	00.040		©404 204 1
Fransylvania	no data	no data	\$11,007	\$9,210		\$104,304 ¹
Tyrrell	4,364	485	\$5,400 + \$150 meeting fee	\$1,800 + \$150 meeting fee		\$85,000 + \$2,700 travel
Jnion	210,393	23,910	\$10,074 + \$7,508 travel	\$8,685 + \$7,508 travel	3	\$159,395 + \$7,200 travel
/ance	45,132	1,823	\$8,748	\$6,252	<u></u>	\$126,060 + \$7,200 travel
Vake	952,151	982,800	\$23,299	\$19,867	17	\$239,121 + \$6,000 travel
Varren	20,000	2,400	\$12,353	\$10,282	7	\$94,516 ¹
Vashington	13,228	8,540	\$8,100 + \$2,700 travel/cell phone	\$6,900 + \$2,700 travel/cell phone		\$90,000
Vatauga	51,871	no data	\$11,924 + \$8,688 meetings + \$3,236 travel	\$9,639 + \$7,212 meetings + \$2,427 travel	2	\$109,242
Vayne	123,697	8,949	\$8,435 + \$50 per meeting + \$3,328 travel	\$6,850 + \$50 per meeting + \$3,328 travel		\$168,585 + \$10,800 travel
Vilkes	69,592	5,310	\$6,500 + \$3,000 travel	\$6,500 + \$2,400 travel		\$92,319
Vilson	no data	no data	\$7,800	\$6,600		\$155,564
Yadkin	38,084	2,828	\$7,500 + \$30 meeting + \$1,800 travel	\$6,000 + \$300 meeting + \$1,200 travel	3	\$93,500 + \$6,000 travel
Yancey	18,500	2,385	\$9,078	\$7,842	5	\$61,200

January 2014						
		Approx.				
	Est.	Valuation	Chair			
	Pop'n	2012-2013	Board of	County		County
County	2013	(Millions)	Commissioners	Commissioner	YOS	Manager/Administrator
1. Car available		-			-	•
2. Car assigned						
3. Also Economic	Development Direct	tor				
4. Also clerk to the	e board					
5. Unspecified tra	vel allowance					




Haywood			n/a				34,345	51,518	50,197	***
Henderson		2			94,095		n/a			T
Hertford			n/a		1	1	31,702	46,140	31,702	5
Hoke		3	73,766	104,229	79,438	16	30,651	43,309	32,203	1
Hyde			n/a				32,889	48,550	36,260	T
Iredell			91,631	142,120	vacant		31,137	48,294	41,583	T
Jackson			n/a		<u> </u>		33,456	65,597	35,504	5
Johnston		1	81,186	144,695	96,589	12	n/a		<u> </u>	1
Jones			n/a		1	-	see HR director/cle	rk to the b	oard	\dagger
Lee		3	81,551	114,171	99,283	12	36,296	50,815	38,022	1
Lenoir			55,694	98,278	93,542		n/a	1		\dagger
Lincoln		1	74,818	114,130	91,686	1	n/a	<u> </u>	1	1
McDowell	-	-	n/a	<u> </u>			38,610	56,748	55,356	
Macon					·			1		\dagger
Madison		+	n/a	-	- 	<u> </u>		-	39,425	5
Martin			n/a				n/a	-		
Mecklenburg	4 positions	17	150,168	262.794	198,196	1	52.790	92.382	65,899	1
Mitchell	- F	1	n/a				n/a			
Montgomery		-	n/a				n/a	-		
Moore		-	81,097	131,142	vacant	5	n/a			
Nash		1	82,298	131,677	109,023	·	n/a	+		
New Hanover	2 positions	· · · · · · · · · · · · · · · · · · ·	104,208	159,869	129,335	4	n/a	-	+	
Northampton	_ pooliiono		54,032	93,345	54,031	·	n/a	+		
Onslow	1 position	0.2	72,170	131,392	106,756		43,844	70,151	49,044	
Orange	3 positions		91,191	149,426	134,207	5	67,806	111,107	89,186	5
Pamlico	o positions		n/a	143,420	104,207		n/a	111,107	00,100	
Pasquotank			n/a	-			26,686	37,361	32,026	
Pender			n/a				n/a	37,301	32,020	
Perquimans			n/a	-			n/a			
Person		1	71,371	110,624	74,940		n/a			
Pitt			n/a	110,024	74,940		n/a			
		2		125 020	79 200	5				
Polk		2	63,961	135,938	78,200	12	see finance officer	CE CEO	E0 000	8
Randolph			76,440	117,728	97,993		42,557	65,652	50,900	
Richmond		0.5	n/a	100 150	04.040	5	n/a			
Robeson		0.5	81,013	100,456	81,013	16	n/a			
Rockingham		2	74,990	112,495	103,943	12	n/a	ļ		
Rowan		0.1	101,155	160,673	119,555		n/a			
Rutherford		1	n/a	04.000	00.500	2	n/a			
Sampson		14	61,332	91,968	68,520	-F	see public informati		45.000	-
Scotland			n/a				35,892	50,712	45,936	
Stanly			n/a				n/a	ļ		-
Stokes	<u></u>								_	
Surry	finance director	1					n/a			1
Swain	1	1							1	- [

T			74.004	144.400	404.004		1			#
Transylvania			74,984	11,486	104,304	ļ	n/a		-	+
Tyrrell			n/a	110 110	400 000	17	n/a		05.400	1
Union		6	97,433	146,149	130,082	9	57,334	86,000	85,139	4
Vance			69,840	111,732	73,332	15	n/a			\downarrow
Wake	2 positions	9	100,999	181,400	162,354	10	64,750	110,250	92,025	_
Warren			n/a				n/a			
Washington			n/a				n/a			\perp
Watauga			n/a				n/a			
Wayne			n/a				n/a			
Wilkes			n/a				n/a			
Wilson		20	57,372	96,960	78,444	8	n/a			
Yadkin		3	60,497	90,746	69,491	12, 16	n/a			
Yancey			n/a				24,086	36,008	30,538	
						-				+
1. \$5,100 tra	vel allowance			1			!			
2. \$1,800 tra	vel allowance				***************************************					~~~
	vel allowance									
	vel allowance									
Car availa										
	ivel allowance									
, ,	ivel allowance									
8. also clerk										
9. also plann	ing director an Services Direc									
	an Services Direction d									
12. also parks		iii ectoi								
13. \$7,500 tra										
14. 6 position										
15. 2 position										
16. also HR D										
	vel allowance									



Johnston	\$3,600	in/a	7	43,838	78,132	54,761		n/a		
	\$25 per meeting	\$25 per meeting	·	38,383	48,395	40,250	1	part time		\$8.25/hr
ones ee	\$2,400	\$1,800	8	45.447	63,626	47,930	1	30,320	42,448	32,355
		\$2,953	0					4		
enoir	\$3,920 \$2,800	\$2,400	2	38,571 55,619	68,062 84,864	49,374	2	21,230 33,945	37,462 51,792	26,513 42,661
incoln			2 7			55,619	1 1			
/lcDowell	\$1,200 + \$50 per meeting	\$1,200 + \$50 per meeting		38,610	54,672	44,262	1 1	23,484	33,672	26,262
/acon	***	PO 400				20.005	1 4			20.004
/ladison	\$2,400	\$2,400	2 4	00.470	45 500	36,865	1			36,681
/artin	\$60 per meeting	\$40 per meeting	_ i	28,478	45,526	32,218	2 4	n/a	50.400	40.400
/lecklenburg	no data	no data	15	77,061	134,856	112,227	2 15		58,428	46,469
/litchell	\$2,450	\$2,400	ļ.,	26,193	51,704	36,774	1	part-time		25,592
Montgomery	no data	no data	14	ļ		39,432	1 1	21,288	34,164	24,240
/loore	\$2,400	\$1,800	32	49,786	80,509	66,500	3	37,152	60,079	42,768
lash	\$3,000 + \$50 per meeting	\$50 per meeting		42,690	68,304	60,000	2		42,030	29,223
lew Hanover	\$30 per meeting	\$25 per meeting	2	68,661	105,206	77,427		n/a		
Northampton	\$30 per meeting	\$30 per meeting	4	31,591	55,747	35,744		n/a		
Onslow	\$25 per meeting	\$25 per meeting	22	40,537	64,859	52,186		n/a		
Orange	\$60 per meeting	\$50 per meeting		67,806	111,107	85,662	1 3	32,327	52,970	45,577
amlico	\$9.30 per hour	\$9.00 per hour	6	29,649	55,814	36,335		n/a		
Pasquotank	no data	no data	0.75	38,760	50,016	38,760	1	26,688	37,361	26,688
Pender	\$35 per meeting + \$140 election day +	\$35 per meeting + \$140 election day +	8	47,310	75,695	47,693	1 1	33,622	53,795	3,958
	\$75 canvass day	\$75 canvass day								
Perquimans	\$50 per meeting	\$50 per meeting	13	21,144	43,683	34,225		n/a		
Person	\$40 per meeting	\$40 per meeting	1	39,061	60,545	42,245	1	33,262	51,556	35,973
Pitt	\$1,200 + \$50 per meeting	\$1,200 + \$50 per meeting		56,470	89,252	64,999		n/a		
olk	\$35 per meeting + \$135 election day	\$35 per meeting	0.7	30,925	50,674	37,679	1	24,231	39,705	26,746
Randolph	\$2,100	\$1,200	3	46,925	72,280	48,445	2	28,808	44,366	30,182
Richmond	\$2,304	\$1,608	20	34,980	50,892	40,058	1 1	27,667	40,260	20,676
Robeson	\$3,900	\$2,100		46,140	57,212	vacant	1 2	25,532	31,660	30,639
Rockingham	\$3,300	\$2,400	1	46,180	69,272	48,029		n/a		
Rowan	\$1,846	\$1,404	21	48,381	76,800	52,606	2		42,571	28,816
Rutherford	\$1,050 + \$50 per meeting + \$40 travel	\$1,050 + \$50 per meeting + \$40 travel	18	41,688	62,814	56,168	1 2		40,164	26,990
Sampson	no data	\$2,100	3	38,736	58,128	43,356		n/a		
Scotland	\$1,500 + \$25 per meeting	\$1,200 + \$25 per meeting	7	39,264	55,476	41,256	1	25,044	35,388	25,968
Stanly	\$30 per meeting (less than 4 hrs),	\$30 per meeting (less than 4 hrs),	7	36,235	54,352	49,154	2		39,672	27,775
,	\$60 (more than 4 hrs) + \$720 per year	\$60 (more than 4 hrs) + \$720 per year	÷	100,200	01,002	.0,101		20,110	00,0.2	
Stokes	φου (more than 4 ms) · ψ/20 per year	φου (more than 4 ma) · φ/20 per year								
Surry	\$50 canvas day + \$35 per meeting	\$125 election day + \$60 per seminar + \$35 per meeting	6	35,532	59,520	46,224	1	28,728	47,328	35,532
Swain	φου canvas day · φου per meeting	4 120 clostori day 1 400 per seriiniar 1 400 per inecting		00,002	00,020	70,227		20,720	77,020	00,002
ransylvania	\$26.52 per hour	\$22.11 per hour	 	48,339	72,508	63,036	1 2	29,211	43,816	42,170
			6	40,339	72,300				43,010	42,170
yrrell Inion	\$50 per meeting \$3,000	\$50 per meeting \$2,400	6	52.450	70 600	\$13.504/hr 67,521	7	n/a 25,745	50.424	35 400
nion			12	52,459	78,688			j	50,434	35,408
ance	\$3,060	\$1,740	13	34,536	55,260	46,392	1	25,380	40,608	25,380
/ake	\$25 per meeting	\$25 per meeting	22	51,960	E4 700	116,865	111	/	49,000	35,848
/arren	\$25 per meeting	\$25 per meeting	-	34,101	54,722	46,575	1	23,080	37,034	30,450
Vashington	\$40 per meeting	\$40 per meeting		27,804	40,236	29,952		n/a	40 405	20 100
Vatauga	\$4,200 + \$4,200 meetings	\$2,700 + \$2,700 meetings	20	38,135	59,109	58,987	2		43,435	30,128
/ayne	\$40 per meeting	\$40 per meeting	1			68,000	1	26,425	41,214	32,196
Vilkes	\$2,400	\$1,200	17	34,640	53,692	41,896	2		35,926	28,829
Vilson	\$2,820	\$2,172	3	45,408	76,740	57,936	2		52,776	31,998
⁄adkin	\$55 per meeting	\$55 per meeting	18	34,469	51,704	39,319	1	31,378	47,067	32,240

Yancey	no data	no data	2	30,740	45,957	33,891	1	part-time	9	9,901
			:							
Car available		······								
2. \$4,200 travel allowa										
3. \$3,480 travel allowa										




	asst.—3 positions		78,919								
Pamlico	asst. —5 positions	 	10,515	no data	no data		no data	no data		acde	ABCEGIKLMRV
Pasquotank		11	87,281	no data	no data	1	35,695	no data			ABCDEFHIJLMORUVW
Pender			07,201	48,000		<u> </u>	n/a	normal		ac	ABCDEFGHIJKLMPTV
Perquimans		 	 	40,000	20,320		n/a	normal			ABCDEFHIKLPRSTUVW
Person		-		ļ	\$150/hr.		II/a	normal			X
Pitt		9	131,319	 	Ψ130/111.	1	57,149	iloilliai			ABCDEFGHIMOSTVW
	1 assistant	 	86,115	 		·	07,140				ABOBEI CHIMOCT VVV
Polk	T doolotant	 	00,110	11,918	56,537		n/a	lower		acdef	ABCDEFIJKMOSTUVW
Randolph		 	 	15,000	2,100		n/a	lower		а	I
randoipii	associate	+	59,904-92,227	10,000	2,100		11/4	101101		<u> </u>	
Richmond	1	 	100,001.02,221	6,000	26,203	1	35,799	normal		acdef	x
Robeson			vacant	0,000	20,200		n/a				ABCDEFGHIKLMOPRTVW
Rockingham		1	106,575	 			n/a				ABCDEFGIJLMOSTVW
Rowan		+	1.00,0.0	15,996	128.548		n/a	normal			ABCDEFGHIJKLMOQTVW
Rutherford		†		10,000	132,976			normal		acdef	ABCDEFIJKLMOPQSTVW
Sampson		+	<u> </u>	1 -,	26,565		n/a	normal			ABCDEFGHIJKLMOPQRSTVW
Scotland		+	 	no data	no data					a	ABCDEFHIJKLMOPSTUVW
Stanly		+	83,673	+	+		n/a	normal			ABCDEFGIJLMOPQSTV
Cuay	1 assistant		39,735	1							ABCDEFGHIJLMOPQRSTV
Stokes	i deciciani	+	100,100	 	-						ALDESE: CHIEZING: Q. C. T.
Surry		+	 	4,800	164.588		n/a	higher	1	acdef	ABCDEFGHIKLMOPSTUVW
Swain		 		1,,,,,,	1.0.,000			g	ļ .		
Transylvania		 		6,000	21,608		n/a	normal		acdef	ABCDEFGIJKLMOSTVW
Tyrrell		 	 	28,320			n/a	normal		acdef	ABCDEFHIKLMPRTVW
Union		 	 		\$55-\$250/hr			normal		bcef	ABCDEFGIJKLMPRTVW
		Sr. Staff A	Atty 97433-146,14		,,,,,,,,,,,,,,,,,,,,,,,,,,,,,,,,,,,,,,,						
			rney 54,855-82,28								
Vance		1	T	6,000	43,000		n/a	normal		acdef	ABCDEFHIJLMOSTUVW
Wake		1	173,467	† ·			n/a				ABCDFGHJKLMNOVW
	asst.—10 positions	†	95,381								
Warren		†	1	4,800	164,061		n/a	normal		ace	ACDEFGHIJKLMOPSTUVW
Washington		1	44,568	1							no data
Watauga					111,313		n/a	normal		acdef	ABDEFHIKLMSTVW
Wayne		38	98,675				n/a				IJLMOQSTVW
Wilkes		1	T	1	205,255		n/a	normal			X
Wilson				no data	no data		no data			acdef	ABCDEFGIJKLMORUVW
Yadkin				105,000				lower		ace	X
Yancey				no data	no data						ABCDEFIKMPTUVW
Codes for Depa	rtments Served by County	Attorney			Codes for Rea	son if Higher					
A. Board of Cor	mmissioners				1. unusual litig	ation or comp	lex busine	ess transaction	i		
B. General Adn	ninistration				2. substantial i	ncrease in sa	lary or ret	ainer			
C. Tax Supervis	sor				3. revaluation	year					
D. Tax Collecto	r				4. unusual nur						
E. Sheriff					5. additional se	ervices reque	sted by bo	ard of commis	ssioners		
F. Register of D	eeds				6. payments to	more than o	ne attorne	у			
G. Public Healt					7. also serves		nager				
H. Social Service	ces				qualified ca	ndidate					
 Board of Electrical 	ctions										
J. Public Librar	у										
K. Recreation					Codes for Sen	vices Covered	by Retair	ner			
L. Planning										of commissione	rs
M. Inspections					b. attendance						
N. Mental Healt										s and county d	epartment heads
	Medical Services				d. drafting ordi						
P. Public Works					e. preparation			ents (deeds, si	mple contra	acts, etc.)	
Q. Airport Autho					f. preparation	of legal adver	tisements				
R. Water Syste	m	T	1								
S. Economic De	evelopment	T	T								
T. Veterans' Se											
U. Agricultural E	Extension		1								
V. Animal Cont											
W. Landfill											
X. All departme	ents										

	T	Finance Dir	ector	Purchasing Agen	•		Acc	ountant			Account	s Payable 1	Technician		Payro	I Technici	an	
ounty		Min.	Max. Actual	Min.	Max.	Actual		Min.	Max.	Actual	No.	Min.	Max.	Actual	No.	Min.	Max.	Actual
amance		54,332	86,932 87,984	\$36,561	\$58,498	\$57,756	1	\$36,561	\$58,498	\$51,156	4	\$28,075	\$44,921	\$38,943	1	\$33,480	\$53,568	\$56,292
exander	11	71,228	100,644 95,794	n/a	-		1	47,980	67,795	59,921	1	30,765	43,470	40,366	1	30,765	43,470	40,306
eghany son	0	46,013 56,699	69,020 46,013 ^{3,4} 87,884 79,200	finance diretor	 	+		n/a n/a	+	++		n/a 25.947	40,218	31,284		n/a 25.947	40,218	31,284
he	24	54,252	76,656 71,181	n/a	+	+	1	43,707	61,755	51,954	2	33,777	54,267	40,137		n/a	40,210	01,204
ery			unty manager	n/a				n/a		,,,,	1	30,390	42,378	31,928	1	31,606	44,075	32,238
aufort	1		unty manager and human re					n/a			1	30,071	42,098	34,565	1	30,071	42,098	36,085
rtie		54,686	84,764 62,753	n/a	35,090	32,011		n/a	-		1	27,882	43,218	vacant		n/a	20.224	34,964
unswick	+''	51,967 87,210	66,976 64,668 139,535 118,649	27,702 assistant county m		32,011	2	n/a 54,313	86,902	61,949	2	28,979 34,962	36,707 55,940	31,556 37,927	- 1	30,256 40,767	38,324 65,222	46,177
incombe	12	01,210	141,387	n/a	T		2	48,481	74,114	57,979	5	29,878	45,703	38,449	1	38,915	59,493	43,792
ırke	22	71,314	110,535 88,424	36,016	55,824	36,917	1	41,694	64,624	47,239	1	25,595	39,674	28,859	1	31,110	48,224	31,110
abarrus	1	82,960	128,083 96,976	39,915	61,604	60,413	3	46,203	71,326	56,854	4	32,824	50,690	37,914	1	38,004	56,668	37,345
aldwell	4	50,878	84,798 67,962	30,001	50,002	43,881		n/a			2	27,473	45,789	30,391		27,473	45,789	39,748
amden arteret	15	57,403 45,000	86,105 110,679 97,824 ⁵	finance director 40,000	69,203	47,081	1	n/a 41,000	69,203	52,124	1	31,964 27,702	47,946 38,972	38,489 28,000	1	n/a 35,000	49,842	35,000
aswell	111	10,000	50,628	n/a	03,203	47,001		n/a	03,203	02,124	2	27,702	30,372	21,984		55,000	73,072	29.988
atawba	13	91,283	141,619 118,100 4	53,352	82,786	71,518	1	50,815	78,845	60,945	7	32,757	50,816	36,291	2	34,402	53,352	45,133
natham	37	86,953	134,777 112,831 1	37,936	58,801	48,905	1	53,382	82,742	96,054	1	31,212	48,378	36,349	1	31,212	48,378	vacant
nerokee	3	57,255	95,671 76,464	34,340	55,315	37,172		n/a		↓		29,454	46,292	36,734		n/a	ļ	
nowan ay	┼		68,000 53,199	n/a n/a	-	+		n/a n/a		 		28,491 n/a	50,351	48,002		n/a n/a	-	+
eveland	13	69,732	108,846 84,102	32,958	51,456	37,074	1	36,198	56,490	42,654	3	27,348	42,654	28,344	1	31,476	49,098	32,958
olumbus	6	53,729	80,594 64,902	34,267	51,401	46,342		n/a			1	25,012	37,518	28,233	1	27,366	41,049	32,966
aven			inty manager	47,139	45,243	49,405	5	35,581	71,890	39,040	11	32,395	65,454	35,422	2	37,294	75,338	46,428
ımberland	0.1	91,756	154,525 128,500	37,834	65,189	40,980	6	46,394	89,504	65,372	3	29,423	54,272	37,602	2	32,247	54,272	36,999
ırrituck are	12	64,333 110,133	89,418 83,798 176,212 145,524	n/a 40,330	64,526	64,527	1	38,833 44,380	53,711 71,006	45,174 49,418	12	26,082 24,998	48,610 58,640	32,348 34,533	11	29,724 30,267	40,957 48,428	32,082 46,210
avidson		66,644	102,967 94,727	56,531	84,796	77,249	1	53,839	80,758	66,357	1	28,633	42,949	28,994	3	38,300	57,449	50,139
avie	5	60,219	93,386 76,630	n/a	1		1	49,542	76,829	52,019	2	28,966	44,921	39,696	1	36,969	57,331	38,817
ıplin	29	61,556	109,313 95,164 1.2	finance dirctor			1	38,270	67,964	39,036	1	29,005	51,508	30,175	1	26,795	47,585	27,878
urham		93,210	160,472 153,859	49,052	84,444	84,444	4	40,261	69,307	48,306	6	29,933	51,534	39,302	1	33,043	56,885	56,885
dgecombe orsyth	11/	50,312 102,718	87,187 66,450 166,917 163,758	30,887 n/a	53,525	34,319	1	35,755 44,414	61,962 72,173	39,728 52,759	18	26,681 26,601	43,237 43,226	29,646 32,936	1 2	28,015 29,990	48,549 48,733	28,015 44,658
anklin	19	66,524	99,788 90,045 6	n/a	1	+	1	44,001	66,001	48,500	1	29,105	43,662	34,546	1	36,617	54,926	36,581
aston	8	88,535	137,234 124,951	39,319	60,947	51,978	3	39,319	60,947	51,327	8	29,356	45,504	38,540		n/a		
ates																		
raham	-	51 220	00 204	2/2	_	+		n/c	1		4	21 470	EE E44	50 077		20 525	50 221	20 201
ranville reene	+	51,239 42,066	90,384 vacant 58,730 39,962	n/a n/a	+	+		n/a n/a	+	++		31,470 31,523	55,514 43,968	50,977 vacant		28,535	50,334	38,224 \$14.04/h
uilford	2	99,350	168,894 135,000	70,606	120,030	85,927	2	39,316	66,837	51,282	18	32,345	54,987	36,658	18	32,345	54,987	36,658
alifax			unty manager	n/a	1		2	41,534	67,425	53,350	1	22,880	37,141	23,450	1	27,911	45,308	30,825
arnett	I		vacant	34,934	54,147	34,934	1	49,605	72,703	59,904	1	28,301	43,867	28,301	1	36,435	56,475	45,910
ywood	13	71,354	107,031 104,436	34,345	51,518	40,327	1	34,345	51,518	45,407	1	31,450 28,665	47,177	35,765 30.049	11	26,133	39,198	33,322
enderson ertford	20	70,610 46,840	109,473 97,200 72,602 57,179	39,195 n/a	60,782	39,195	1	n/a 33,288	51,597	41,433	3	26,083	44,421 40,428	29,273		36,251 n/a	56,180	44,212
oke	5	77,454	109,440 85,495	n/a	+	+		n/a	01,007	71,400	2	30,651	43,309	33,833		37,257	52,643	45,394
yde	2	49,240	72,763 63,891	n/a				n/a			1	32,889	48,550	34,205	_	n/a		1
edell		83,749	129,895 122,960	44,620	69,207	65,512	1	38,989	60,472	60,472	2	28,459	44,140	33,891	2	32,570	50,516	42,823
ickson	33	63,087	123,693 121,268 2	finance director				n/a		I	1	28,901	56,665	30,069	1	36,886	72,321	49,189
nes	5	64,616	unty manager 86,374 67,828	n/a n/a	-	-	1	47,872 n/a	85,324	55,153	11	40,144 29,056	71,551 36,649	44,880 33,463		n/a n/a	-	
ee	+-		unty manager	n/a	-	+		n/a	+	++	1	28,988	40,582	30,366		36,296	50,815	38,022
enoir	t	48,527	85,631 65,264	n/a				n/a	 	1	1	30,656	54,096	44,399	1	n/a	1	1
ncoln	1	67,787	103,397 79,622	45,656	69,659	54,330	4	35,672	51,792	44,715	6	27,872	42,515	28,833		n/a		T
cDowell	26	52,020	76,450 74,586	31,644	46,510	24,786		n/a	<u> </u>	ļ	3	24,684	35,386	24,684	1	27,258	48,878	27,258
acon adison	8		63 659	n/a	-	-		n/a	-		1			43,304	_	n/a		
artin	10	50,485	80,666 61,479	n/a	-	+		n/a	+	+-+	2	37,095	59,301	38,022	1	29,747	47,555	30,491
ecklenburg	7	127,600	223,300 187,164	77061	134850	vacant	33	42,014	73,525	50,035	54	31,924	55,867	38,761		n/a		
itchell	1	no data		n/a				n/a			1	29,748	40,707	30,224	accour		technician	
ontgomery	-	62,292 70,054	99,732 vacant 113,285 98,455	n/a 40,959	66,235	50.044	1	31,008 47,416	49,680 78,676	49,000 71,972	2	26,094 33,697	35,000 54,492	38,886		n/a 33,697	54,492	42,392
oore	19	71,500	114,400 100,520	n/a	00,235	53,011	1	40,735	65,176	48,242	1/2	29,848	47,757	36,803		33,915	54,492	44,418
ew Hanover	1	95,555	146,578 110,045	50,440	77,376	51,689	2	46,779	71,802	49,314	24	30,098	46,238	33,269	- 	n/a	1 .,	1
orthampton	40	62,549	110,374 88,378 7	27,290	48,156	35,805	2	36,571	64,534	42,617	4	24,753	43,679	32,278		n/a		T
nslow	1	82,120	131,392 102,960	28,480	45,569	32,032	2	38,977	62,364	42,988	4	28,480	45,569	38,457	1	32,037	51,259	36,400
range	13	89,403	145,781 131,911 78 542 61 800	45,677	74,846	72,960	1	50,418	82,615	70,666	3	33,963	55,650	41,737		41,381	67,805	54,398
amlico asquotank	15	57,680	80,751 75,161	n/a n/a	+	++		34,624 n/a	53,155	37,802	1	26,877	40,977	34,548		26,877 n/a	41,347	34,548
ender	2	63,399	101,439 78,200	payroll technician				n/a			2	30,496	48,794	31,994	1	40,868	65,388	41,191
erquimans	16	26,712	62,120 52,353	n/a				n/a			1	part-time		26,794		n/a		
erson	5	63,266	98,062 77,532	n/a	1	 	1	39,061	60,545	41,836	1	29,484	45,700	31,536	1	33,262	51,556	37,320
it olk	14	103,878 43,516	164,176 114,088 ¹ 71,306 61,487	n/a n/a	+	++	1	55,884 n/a	85,164	60,610		n/a 25.442	41,690	30,243	3	33,716 25,442	53,291 41,690	39,688
andolph	+		unty manager	40,539	62,421	42,995	1	46,925	72,280	48,455	4	30,243	51,355	31,669	1	36,774	56,618	43,994
chmond	9	50,892	74,048 67,418	n/a			1	44,211	64,322	62,820	8	24,030	46,329	42,027		n/a		L
obeson	11	76,257	94,559 91,508	41,383	51,315	vacant		n/a			2	35,043	43,453	42,753	1	39,799	48,350	47,759
ockingham		74,990	113,486 95,759	35,501	53,251	43,752		n/a	90.670	52.242		n/a	40.571	24.000	1	31,059	46,590	31,062
owan otherford		assistant co 68,521	Inty manager 103,241 70,243	43,848 n/a	69,605	48,381	3	41,742 35,915	80,673 54,114	52,348 37,744	4 111	26,818 n/a	42,571	31,990	4 2	29,590 28,014	46,967 42,209	34,908
mpson		61,332	91,968 81,084	n/a	†	+		n/a	10.,117	1	3	28,092	42,144	34,080	1	36,996	55,500	48,692
otland	0.1	49,164	69,468 49,164	39,264	55,476	38,064	1	41,076	58,032	43,152	4	26,196	40,500	27,678	1	28,656	40,500	30,864
anly	5	62,157	93,235 66,770	n/a			1	39,644	59,467	42,711	3	27,664	41,496	33,190		n/a	L	
okes	22	EE E00	04 972 00 460 5	20.042	40 570	24 770		27.000	45.040	22 600		22.640	54 200	29 700		22.640	E4 202	27 070
rry vain	23	55,596	94,872 90,468 5	30,012	49,572	34,776	2	27,600	45,216	32,688		32,616	54,300	38,796	1	32,616	54,300	37,872
ansylvania	1-	64,771	97,156 82,256	29,211	43,816	31,324		n/a	+	 	1	26,500	39,741	32,123	1	29,211	43,816	35,688
rrell	\perp		vacant	n/a				n/a			1			21,533	1			27,223
nion	1	97,433	146,149 139,925	62,621	93,933	80,000	1	62,621	93,933	87,703	11	29,409	57,620	39,798	1	35,165	52,747	41,431
ince		58,560	93,708 81,504	n/a		10.116		n/a	00.000	10.000	1	25,380	40,606	26,552	1	31,632	50,604	31,632
ake arren	0.5	125,000 55,545	165,000 125,000 89,133 78,235	32,750 n/a	55,750	43,146	9	37,000 n/a	36,000	49,923	16	25,500 24,234	43,100 38,889	34,219 26,917	11	34,000 26,719	55,750 42,875	39,416 37,413
arren ashington	٢	54,264	78,624 76,692	n/a n/a	1	+		n/a n/a	+	+ +	11	24,234	29,448	26,917	- '-	26,719 n/a	72,015	91,413
atauga	6	67,585	104,756 75,013	n/a	†	++		n/a	+	++	3	29,285	51,798	50,207	1	33,419	51,798	50,207
ayne		81,165	126,590 94,127	45,196	70,490	49,888	1	49,828	77,715	60,711	1	43,044	67,133	43,044	1	43,044	67,133	43,044
lkes	15	56,102	86,958 65,675	30,706	47,594	34,028		n/a			2	26,147	40,528	31,613	1	36,060	55,893	32,377
ilson	4	60,108	101,640 83,244	n/a		1	1	32,700	55,296	36,324	1	29,796	50,340	29,796	1	43,332	73,200	48,144
dkin	1	assistant co 32,277	48,258 42,840	n/a n/a	 	++	1	43,569 n/a	65,339	53,316	11	26,028 part-time	39,042	26,028 \$11.22/hr		n/a n/a	 	+
ncey	8										14							

© 2014 School of Government, University of North Carolina at Chapel Hill


Also assistant or deputy county manager
 Also serves as purchasing agent
 Also facility manager
 Also facility manager
 Also serves as assistant to the county manager
 Also serves as assistant to the county manager
 Also decitor of general administration
 Also decit of depending the county manager
 Also decit to the board



Guilford	0.2	94,619	160,852	125,720	analyst	5	47,789	81,241	55,980	specialist	2	37,444	63,655	38,532
					sr. analyst	5 3	52,687	89,568	53,565	officer	2 1	43,346	73,688	43,346
						1	58,088	98,749	66,999					
Halifax	1	53,250	86,442	60,280		3	35,783	58,068	42,080		-	n/a		
	1		1		b	1	32,396	52,592	33,627		1			
Harnett	1	65,692	101,823	82,500			n/a			technician	1	32,112	49,774	35,323
	1									ben. Coordinator	1	36,435	56,475	36,435
Haywood	2	48,842	73,263	63,449	benefits spec. II	1	39,193	58,790	43,670			n/a		
Henderson	12	62,810	97,288	84,121			n/a			technician	1	33,540	51,948	
Hertford	1	46,840	72,602	46,840			n/a					n/a		
Hoke	assis	tant county n	nanager		accounting tech.	1	29,192	41,247	29,192	technician II	1	26,478	37,412	26,478
	†									technician I	1	24,016	33,934	24,016
Hyde	1	40,327	62,506	42,343			n/a					n/a		
redell	3	66,883	10,376	75,388	analyst	1	42,658	66,163	46,665	sr. specialist	1	34,068	52,839	52,839
	1	Ť	1				1				1	32,570	50,516	32,570
	1	***************************************	1				1				1	28,469	44,140	···
Jackson	1	57,221	112,194	58,366		·	n/a				·	n/a		***************************************
Johnston	3	65,146	116,112	88,772	sr. analyst	1	50,026	89,161	74,353	sr. tech.	1	35179	54518	35937
	†		·			0	47,872	85,324		technician	1	32,213	49,925	33,684
	†	-	-		generalist	0 2	43,838	78,132	53,698		1			
Jones	10	42,252	53,327	43,919	9	÷	n/a					n/a		
_ee	7	62,265	87,170	72,868	analyst	1	39,712	55,596	41,687	assistant	1	31,715	44,401	33,221
Lenoir	-	55,694	98,278	-,,			n/a			technician III	1	32,097	56,639	40,085
	-						1			technician II	1	29,281	51,670	39,380
Lincoln	12	61,402	93,683	97,476	analyst	1	37,482	57,158	37,482	, commonant	+	n/a	- 0 ., 0 . 0	
	†	10.,.02	00,000	0.,0	specialist	1	33,946	51,792	33,946		+			
McDowell	5	49,500	72,746	48,888	opodao.		n/a		00,010	HR assistant	1	31,644	46,510	34,092
Macon	† 		-,,	,							1	,		
Madison	·	n/a					n/a			payroll/ben coord	1			40,000
Vartin		n/a					n/a			P-7.	1	n/a		
	6	127,600	223,300	151,525	hr consultant		46,960	82,180	56,862	HR specialist	7	35,116	61,453	44,568
Vitchell	-	45,795	65,421	58,701	55.53.18.11	A	n/a	02,.00		cpcolanot	·	n/a	0.,.00	1.,,000
Vontgomery	1	40,068		40,068		i	n/a				 	n/a		
Moore	3	57,634	93,199	72,116			37,152	60,079	56,759	technician II	2	30,565	49,427	37,087
	0.33		109,160	68,225		<u> </u>	n/a	00,070	00,700	specialist	1	33,915	54,264	42,248
	0.00	00,220	100,100	00,220			1110				1	29,848	47,757	37,783
New Hanover	4	95,555	146,578	103,886	HR manager	1	68,661	105,206	74,650	HR specialist	3	38,854	59,509	45,876
vew manover	F	00,000	140,070	100,000	\·\	1	59,842	91,790	70,752	i ii v apcoidilat	-		00,000	
	 		+			2	50,440	77,376	57,607					
Northampton	9	49,009	86,481	65,909	personnel tech.	-	n/a	11,010	57,007	technician	1	27,290	48,156	27,971
Onslow	1	82,120	131,392	106,756	porocanio teori.		n/a			technician I	3	32,037	51,259	43,785
Orange	†:	82,614	135,373	100,730	analyst		41,381	67,805	49,392	technician	1	35,683	58,469	46,447
	7	31,132	56,546	36,397	undiggt	·	n/a	01,000	10,002	Commoun	ļ	n/a	00,100	10,171
Pasquotank	11	35,726	50,016	43,375		ļ	n/a			accounting clerk	1	22,812	31,937	25,421
Pender	1	54,767	87,627	64,000	·····	}	n/a			technician	1	30,496	48,794	37,755
Perquimans	 '	n/a	01,021	57,000			n/a n/a			teomiloan	 	n/a	70,134	01,100
Person	5	56,081	86,926	58,885	HR specialist		34,625	53,669	37,265		1	n/a		
Pitt	3	78,405	123,922	98,024			42,625	67,369	52,354	technician	2	32,171	50,852	35,275
	 		120,822	30,024					JZ,JJ4	(COIIIIOIAII				33,213
Polk Randolph	4	n/a 66,040	101,691	71,368	,		ayroll techn 36,774	56,618	50,900	technician	1	see payroi 30,243	l technician 46,592	30,704
Richmond	5	53,324	77,597	67,418	benefits coord.		n/a	00,010	30,900	technician		30,243 n/a	40,09∠	30,704

Robeson	7	60,406	74,903	72,487		n/a			benefits spec.	1 36,043	43,453	39,248
	1									1 36,043	43,453	40,651
Rockingham		assistant	county manag	ger	analyst 2	44,232	66,348	53,856	specialist	1 33,970	50,954	33,971
Rowan	3	64,983	103,155	79,502	analyst II 1	46,058	73,114	56,351	specialist I	1 I 29,590	46,967	35,322
	1				analyst I 1	41,742	66,269	43,848				
Rutherford	19	62,038	93,474	73,823	executive asst 1	34,173	51,490	39,667	admin asst	1 28,014	42,209	28,363
Sampson		n/a				n/a				n/a		
Scotland		n/a			manager 1	39,264	55,476	42,288	personnel tech.	2 28,656	40,500	30,120
Stanly	10	54,312	81,468	70,413	coordinator 1	30,268	45,402	32,326		n/a		
Stokes												
Surry	14	48,444	82,524	68,340	asst. HR officer 1	37,104	62,280	41,352	technician	1 30,012	49,572	32,616
Swain												
Transylvania		58,760	73,444	70,091	analyst 1	24,024	36,055	28,539		n/a		
Tyrrell		n/a				n/a				n/a		
Union	19	78,128	117,192	99,793	classification & comp. 1	40,176	60,264	60,043	employ. coord.	1 33,622	50,434	45,000
									benefits spec	1 35,165	52,747	46,392
Vance	8	53,628	85,812	61,224		n/a			finance/HR tech	1 28,392	46,332	32,664
Wake	0.3	127,000	165,000	127,000	consultant 8	39,200	53,000	53,608	technician	5 25,500	43,100	35,426
Warren	0	47,982	76,997	55,000		n/a			technician	1 25,446	40,832	29,335
Washington		n/a			accounting specialist 1	30,612	44,280	34,728		n/a		
Watauga		n/a			HR coordinator 1	38,135	59,109	41,210	asst. HR coord.	1 33,419	51,798	35,298
Wayne	10	81,165	126,590	60,892		n/a				n/a		
Wilkes	3	39,077	60,569	45,297		n/a				n/a		
Wilson	0.5	72,186	92,532	73,632		n/a			personnel tech III	1 37,644	63,612	45,408
Yadkin		assistant o	county manag	ger		n/a				n/a		
Yancey		assistant t	o the county	manager		n/a				n/a		

Moore	1	63,542	102,753	85,328	n/a			3	39,009	63,082	43,937	
Nash	1	68.225	109,160	75,485	n/a			1	40,735	65,176	47,091	+
New Hanover	7	95,555	146,578	115,281	58,202	86,195	72,303	3	50,440	77,376	50,856	+
Northampton	5	42,335	74,706	50,321	n/a	,	1		n/a	+ '		+
Onslow	2	73,004	116,807	83,200	n/a			2	38,977	62,364	46,735	+
Orange	†	82,614	135,373	121,877	n/a			1	41,381	67,805	46,499	
Pamlico	+	n/a		,-	n/a		1		n/a	1		+
Pasquotank	8	42,183	59,056	50,623	n/a		1		n/a			+
Pender	3	63,399	101,439	64,841	42,911	68,658	48,500	2	38,922	62,275	40,383	
		1 7 7 7 7 7 7 7 7 7 7 7 7 7 7 7 7 7 7 7	,	7.	,-	1,	1	1	34,885	55,815	34,885	+
Perquimans	†	n/a			50.058	62,120	57,720		n/a	<u> </u>	<u> </u>	1
Person	15	51,750	80,213	64,762	n/a	<u> </u>	1		n/a			_
Pitt	1	82,170	129,869	103,878	n/a		1	3	49,060	77,542	55,417	+
	†						1	2	444,670	70,600	38,056	+
	†			1			1	2	40,625	67,369	43,653	†
Polk	6	32,472	53,209	40,553	n/a				n/a	<u> </u>	<u> </u>	
Randolph	1	62,899	96,845	80,645	44,699	68,827	48,445		n/a	<u> </u>		1
Richmond	14	46,329	67,418	61,366	n/a		<u> </u>		n/a			1
Robeson	\dagger	55,650	69,006	vacant	n/a		1		n/a	<u> </u>		1
Rockingham	1	55,065	82,598	69,020	38,680	58,020	40,324	1	37,060	55,590	38,173	+
Rowan	6	61,866	98,209	73,480	43,848	69,606	46,512	1	36,016	57,182	39,546	
Rutherford		56,168	84,632	61,273	n/a				n/a			
Sampson		n/a			n/a				n/a			
Scotland		n/a			n/a				n/a	1		1
Stanly	12	51,923	77,887	67,589	n/a			1	36,235	54,352	48,919	1
Stokes												1
Surry	4	48,444	82,524	59,520	n/a				n/a			
Swain												
Transylvania		n/a			n/a				n/a			
Tyrrell		n/a			n/a				n/a			
Union	12	71,518	107,277	107,277	50,174	75,260	69,583		n/a			
Vance		n/a			n/a				n/a			
Wake		n/a			n/a			2	39,200	66,750	53,750	
Warren	6	47,982	76,987	66,118	37,597	60,334	51,286		n/a			
Washington		n/a			n/a				n/a			
Watauga	26	64,675	100,245	98,054	n/a			1	38,135	59,109	46,818	
Wayne	23	49,828	77,715	60,711	n/a			1	26,425	41,214	27,086	T
Wilkes	3	47,771	75,045	57,251	n/a				n/a			
Wilson	6	49,836	84,252	71,760	n/a			1	49,836	84,252	71,760	
Yadkin	1.5	50,145	75,218	57,453	n/a			1	34,469	51,704	34,815	
Yancey		n/a			n/a			1	part-time		25,507	




Ouilford		00.250	160.004	vecent	9	74.426	106.024	106 520	4	20.246	66 027	44 440
Guilford Halifax	1	99,350 41,534	168,894 67,425	vacant 58,088	2	74,136 39,522	126,031 64,156	106,529 55,271	4	39,316 n/a	66,837	44,418
Harnett	17	65,692	115,531	91,046	1	60,387	93,599	72,465		n/a		
Haywood	1	44,728	67,090	61,000	2	39,193	58,790	46,357	1	32,866	49,299	vacant
Henderson	7	67,938	105,281	85,310	3	42,413	65,754	53,373	1	30,986	48,048	32,080
Hertford	<u>'</u>	n/a	103,201	00,010	J	n/a	03,734	33,373		n/a	40,040	32,000
Hoke	3	49,927	70,546	56,488	1	43,129	60,940	44,207	2	37,257	52,643	38,188
Hyde	3	n/a	70,540	50,400		n/a	00,040	77,207		n/a	52,045	30,100
Iredell	29	61,130	94,813	94,813	1	48,820	75,720	75,720	4	40,782	63,253	49,046
Jackson	9	47,077	92,302	68,582	1	40,667	79,734	44,019	3	36,886	72,321	39,510
Johnston	1	62,343	111,110	97,221	4	52,278	93,176	61,872	2	45,811	81,651	48,172
Jones	 '	02,343 n/a	111,110	31,221	7	n/a	55,110	01,072		n/a	01,001	70,112
Lee	5	68,123	95,373	71,360	1	49,726	69,616	58,754	1	41,538	58,153	43,223
Lee Lenoir	J	55,694	98,278	80,661	1	38,571	68,062	48,168	2	30,656	54,096	32,208
Lincoln	28	61,402	93,683	68,474	1	45,656	69,659	51,688	5	33,946	51,792	38,799
McDowell	20	n/a	93,063	00,474	2	33,258	48,878	33,258	J	n/a	51,792	30,799
Macon		II/a			2	33,230	40,070	33,236		II/a		
Madison				41,600		n/o						39,707
Martin	·	n/a		41,000		n/a n/a				n/a		39,707
	2	112,800	197,400	142,525	5	35,116	61,453	43,790	18	38,498	67,372	49,338
Mecklenburg Mitchell		n/a	197,400	142,323	3	n/a	01,433	43,790	10	n/a	07,372	49,330
	8	43,476	69,684	54,000		n/a			1	29,520	49,680	30,600
Montgomery	5	57,634	93,199	91,541	2	43,008	69,548	50,984	1	35,383	57,217	44,665
Moore	3		 <u>-</u>	77,250			09,546	50,964				
Nash	-}	68,225	109,160		4	n/a	77.076	E1 0E2	2	40,735	65,176	44,253
New Hanover	9	95,555	146,578	137,942	1	50,440	77,376	51,953	5	42,453	65,083	47,394
Northampton	16	finance dire		00 000	1	38,400	67,760	40,343	F	n/a	75 075	EC 022
Onslow	16	73,004	116,807	98,892	1	70,196	112,314	86,320	5	47,422	75,875	56,923
Orange	ļ	82,614	135,373	102,250	2	52,969	86,797	59,015	2	43,274	71,239	59,172
Pamlico	0	n/a 40,891	57 249	E0 769		n/a				n/a		
Pasquotank Pandor	8 6	{	57,248	50,768	1	n/a	60.075	45 260	2	n/a	E4 004	22 622
Pender	0	54,767	87,627	62,470	T	38,922	62,275	45,360	2	32,021 n/a	51,234	32,622
Perquimans	13	n/a	98,062	74,472	4	n/a 47 753	74 010	56,872	3		60,545	39,712
Person Pitt	-{	63,266			1	47,753	74,018	00,072		39,061	 i	
	1	103,878	164,176	147,712		n/a			3	42,625	67,369	vacant
Polk	0.8	39,470	64,676	39,470		n/a	60.007	E6 070	4	n/a	EG 040	40.000
Randolph	4	66,040	101,691	71,368	1	44,699	68,827	56,079	4	36,774	56,618	42,262
Richmond	18	53,324	77,597	67,418	3	34,960	61,366	40,563		n/a		
Robeson	14	58,820	72,937	70,584	2	42,967	53,281	51,516		n/a		
Rockingham	3	68,688	103,033	85,118	1	44,232	103,033	85,118		n/a	40.000	00.0==
Rowan	25	75,310	119,555	115,531	1	58,895	93,497	82,271	4	31,079	49,336	32,976
Rutherford	5	56,168	84,632	61,273	2	37,744	56,871	38,216	1	35,915	54,114	36,365

Sampson	12	51,024	76,536	69,864		n/a			3	36,996	55,500	39,132
Scotland		n/a		75,55	1	44,940	63,492	50,844	1	26,196	37,008	26,844
Stanly	5	49,640	74,461	68,823	1	43,376	65,064	54,274		n/a		
Stokes												
Surry	5	46,224	78,660	60,900	1	38,796	65,208	vacant	3	31,320	51,864	37,216
Swain												
Transylvania		55,952	83,928	70,884	1	43,846	65,769	57,163	1	36,067	54,100	39,392
Tyrrell		n/a				n/a				n/a		
Union	18	71,518	107,277	101,934	1	43,921	65,882	65,076	2	36,762	55,142	45,808
Vance	2	51,324	821,156	70,380		n/a				n/a		
Wake	1	145,000	165,000	145,000	16	52,900	90,100	66,270	23	37,000	63,000	47,236
Warren	1	41,451	66,515	47,000		n/a				n/a		
Washington		n/a			1	27,804	40,236	39,276		n/a		
Watauga	4	56,673	87,843	75,177	1	45,478	70,490	47,316	3	33,419	67,454	49,847
Wayne	5	81,165	126,590	87,406	2	63,595	99,187	66,815	3	35,412	55,231	35,412
Wilkes	28	47,771	74,045	58,700	1	40,679	63,052	48,141		n/a		
Wilson	17	27,372	96,960	90,036	2	34,260	57,948	43,950		n/a		
Yadkin	0.5	52,538	78,808	55,690	2	37,844	56,767	43,634		n/a		
Yancey	1	30,740	45,457	38,760		n/a				n/a		
1. network ana	h .=4											


January 2014				,											
		Tax Adm	inistrator		Tax Assessor			Tax Collector			Property/Revaluation Appra	iser			.,
County	yos	Min.	Max.	Actual	Min.	Max.	Actual	Min.	Max.	Actual	Class	No.	Min.	Max.	Actual
Alamance	0.1	\$62,002	\$99,204	\$65,100	n/a			n/a			tax appraiser	5	34,986	55,979	37,706
Alexander	2	50,410	71,228	51,670	43,469	61,420	46,811	37,483	51,671	43,469	appraiser	1			\$20.00/hr
Alleghany	2	43,826	65,734	43,826	n/a]		n/a					n/a		
Anson		n/a	-		46,157	71,543	55,505	42,512	65,894	55,268	real estate appraiser I	1	25,947	40,218	32,813
Ashe	25	54,252	76,656	71,181	n/a			36,792	51,987	40,614	real property appraiser	1	51,933	73,383	53,232
											reevaluation appraiser	1	35,241	49,797	37,953
Avery	14	48,655	67,850	61,542	n/a	}		39,991	55,769	39,991	sr. real property appraiser	1	39,991	55,769	39,991
											real property appraiser	2	31,606	44,075	34,249
Beaufort		n/a			69,164	96,829	82,966	54,684	76,558	55,000	appraiser	2	32,966	46,152	36,263
Bertie		50,270	77,919	vacant	n/a			35,895	55,637	37,690 1			n/a		
Bladen	4	53,243	67,439	63,891	n/a	1		31,533	39,943	33,986	real property appraiser	1	28,979	36,707	28,979
Brunswick		75,594	120,957	96,000	n/a	T	T	48,508	77,613	53,217	chief appraiser	3	48,508	77,613	53,217
			1			†			1		real estate appraiser II	1	44,637	71,419	
	1	1	1			<u> </u>	T T			† † †	real estate appraiser I	4	40,767	65,222	42,581
Buncombe	10	102,417	156,631	141,387	n/a	1	†	65,944	100,861	75,740	real property appraiser II	9	37,246	56,954	46,475
	1	1	·	†	-	1	-		†		real property appraiser I	3	32,606	49,862	30.869
Burke	13	58,669	90,939	71,831	n/a	 	†	26,874	41,656	30,929	real estate tax appraiser	3 4	31,110	48,223	32,650
Cabarrus	10			127,856	n/a	 	†	53,488	82,572	55,067	real property appraiser	5	39,915		
Caldwell	1	50,878	84,798	54,779	n/a	 	·	n/a	02,0.2		sr. appraiser	1	30,001	. .	36,223
				0.,		 	+		÷		appraiser I	2	24,074		25,412
Camden		49,587	74,380	35,000	27612	41418	27612	tax assessor	·		appraisor i	- 	n/a		20,112
Carteret	10	70,000	100,943	86,026	n/a	 	27012	52,780	66,032	53,572	sr. property appraiser	1	35,626	60 124	43,922
Carteret		70,000	100,343	00,020	il/a	-	+	32,700	00,032	33,372	property appraiser	4	32,577		34,632
Caswell	16			65,976	n/a	 	 	n/a	 			2	32,311		28,226
Catawba	4	75,092	116,503	90,148	43,894	68,103	52,314	56,024	86,932	56,600	property appraiser senior real estate appraiser	2	39,817	61,781	45,193
Calawba		73,092	110,505	90,140	43,694	00,103	32,314	30,024	00,932	30,000		4			
Chatham		64 006	100 572	60.405		 	ļ	2/0	 	- 	real estate appraiser	1	36,115 39,834		·
Chatham	2	64,886	100,573	69,495	n/a	 	 	n/a	 		appraisal supv.				
Oh !	3	F0 000	00.040	FF 000				40.000	00 040	44.000	appraiser	2	32,772		
Cherokee	3	50,009	83,319	55,009	n/a	 	ļ	40,228	66,212	41,003	lead tax appraiser		33,039		41,545
01-		07.404	40.000	07.005	00.000	44.005	05.007	00 000	14 005	00.004	tax appraiser	1	30,587	48,317	31,199
Chowan	[1	27,181	48,002	37,635	23,620	41,605	25,937	23,620	41,605	32,821			n/a		
Clay		n/a				<u> </u>	51,880			57,850	appraiser	1			31,733
Cleveland	25	57,828	90,270	66,546	n/a		ļ	47,946	74,838	47,946	appraiser	3 2	34,650	,	
Columbus	0.1	49,107	73,661	37,544	n/a	<u> </u>		29,942	44,913	40,822	tax appraiser		28,625	42,938	
Craven	38	71,890	145,236	141,912	n/a	ļ	ļ	n/a			appraiser I	1	33,951		47,139
						<u> </u>	ļ		ļ		appraiser II	1	44,534		
Cumberland	11	73,041	122,928	116,952	see tax administrator	ļ	ļ	see tax administrator			senior appraiser	2	44,353		51,039
						ļ	ļ		ļ.,		appraiser	6	37,025	62,313	
Currituck	17	55,226	76,664	66,688	n/a	<u> </u>	ļ	31,547	43,510	32,808	tax appraiser	2	37,011	51,161	42,321
Dare		n/a		J	65,070	104,112	104,113	48,834	78,135	78,135	chief real property appraiser	1	46,554	74,485	
				1		ļ	ļ		ļ		real property appraiser	4	36,650	58,640	41,582
Davidson	24	68,644	102,967	103,977	40,256	60,386	43,043	36,464	54,696	49,234	appraiser III	3	38,300		42,569
						<u> </u>			ļ		appraiser II	2	36,464		36,488
Davie	2	52,019	80,670	61,585	38,817	60,198	41,781	31,935	49,525	40,730	appraiser I	1	26,273		33,030
Duplin	19	50,497	89,674	59,165	n/a		.1	33,982	60,349	35,355	appraiser	1	30,175		32,024
				1			<u> </u>			.l	real estate specialist	1	30,175	53,588	36,062
Durham	5	72,816	125,359	118,012	n/a]		n/a	1		mass appraisal specialist I	1	38,319	65,968	53,114
						T					residential tax appraiser	10	34,714	59,763	42,854
Edgecombe		n/a			45,637	79,081	51,572	43,191	71,729	50,704	real property appraiser	2	27,416	50,976	32,478
Forsyth	2	84,658	137,569	94,266	n/a	1		n/a	1		division manager	1	55,584	90,324	81,099
		7		7			1			7	appraiser	9	31,047		36,203

January 2014		-}				γ	· · · · · · · · · · · · · · · · · · ·		γ					γ	
		Tax Adm	inistrator	-3	Tax Assessor		7	Tax Collector			Property/Revaluation App	raiser	-γ		
County	yos	Min.	Max.	Actual	Min.	Max.	Actual	Min.	Max.	Actual	Class	No.		Max.	Actual
ranklin	0.8	63,539	95,308	68,383	n/a			n/a		ļ	property appraiser	2	36,617	54,926	
Gaston	1	72,864	112,944	96,000	n/a			63,990	99,188	76,232	property appraiser III	3	44,772	69,399	-4
											property appraiser I	2	41,957	65,036	46,369
Gates															
Graham					07.404										
Granville	5	44,270	78,094	57,571	27,164	47,915	46,465	n/a					n/a		
Greene		42,066	58,730	52,363	38,215	53,339	45,776	n/a	04.047				n/a		47.000
Guilford	4	81,735	138,950	113,000	55,322	94,047	59,809	55,322	94,047	88,829	tax analyst	3 4	45,513		47,869
Jolifov		42 CE1	70.050	64.050	27 605	61.047	61.047	n/o			appraiser I	3	35,661		
Halifax		43,651	70,859	64,959	37,605	61,047	61,047	n/a		·	appraiser I		34,049		37,500
Harnett	4	74,536	115,531	103,823	n/a		ļ	n/a			chief appraiser	1 4	44,972		58,708
	45	E4 040	70.504	77.004	40.700	70.040	50.044	40.700	70.400	50.044	property appraiser		31,435		38,898
Haywood	15	51,040	76,561	77,001	46,739	70,019	58,641	46,739	70,109	58,641	property appraiser III	1	35,893 32,866		39,849 35,060
Henderson	÷			102,850	n/a		÷	n/a		+	property appraiser II	1	34,866		49,769
rienderson		-}		102,030	II/a		- 	11/a			property appraiser II	6	33,540		39,689
Lortford	. 	n/o		- 	44,608	60 144	50,166	42,484	65,852	47,150	property appraiser I	1	33,288	51,597	
Hertford		n/a n/a			47,550	69,144 67,187	60,868	47,550	67,187	53,798	asst tax assessor	1	63,722		-4
Hoke	· -	11/4		-}	47,550	07,107	00,000	47,550	07,107	33,796	appraiser manager tax appraiser		32,184		35.525
Hyde	43	52,265	77,153	65,821	n/a			n/a			ιαλ αργιαίδει		n/a	43,473	33,323
Iredell	9	66,883	103,737	85,400	58,442	90,644	76,505	n/a			real property manager		48,820	75,720	59,599
		00,000	100,707	00,400	50,442	30,044	70,303	11/a			real estate appraiser III	5	37,274		44,619
Jackson	+	n/a		+	51,902	101,763	86 854	42,700	83,721	72,884	property appraiser I	5 3	31,863		
Jackson	+	11/4			31,302	101,700	00,004	72,700	00,721	72,004	sr. appraiser	1	30,346		36,992
Johnston	18	68,080	121,336	111,179	n/a		 	n/a		+	real estate appraiser IV	2	41,951		48,051
0011101011	1	00,000	121,000	1111,170	100		 	1174			real estate appraiser I	1	33,662		41,888
Jones	30	50,813	64,616	64,616	tax administrator		 	tax administrator		+	real colate applaisor i		n/a	02,170	11,000
Lee	1	74,534	104,348	75,801	n/a	_		n/a		+	appraisal manager	1	54,406	76 169	58,531
		,		. 0,00						-	real property appraiser	3	41,538		43,512
Lenoir		50,806	89,654	61,903	n/a		†	n/a		+	tax appraiser III	1	33,606		34,946
Lincoln	1	67,787	103,397	74,859	41,371	63,170	45,677	41,371	63,170	45,448	chief appraiser	1	55,619		63,274
	†	1	1				1	·		· † †	real estate appraiser	2	33,946		36,660
McDowell		n/a		†	49,500	53,994	53,994	44,814	65,858	48,888	real property appraiser	3	30,108		30,108
Macon	†		†	1			1			·		†			
Madison	2			50,500			53,061			35,795	real property appraiser	1			29,000
Martin		n/a			42,297	67,619	50,864	35,486	56,730	42,230			n/a		
Mecklenburg	11	85,290	149,258	120,397	127,600	223,300	150,000	31,924	55,867	40,835	real property appraiser IV	14	49,098	85,921	63,620
	1									1	real property appraiser I	3	31,924	55,867	38,532
Mitchell	1	n/a	1		49,530	70,758	56,812	42,339	80,485	48,179			n/a		
Montgomery	25	45,396	72,720	56,112	n/a			n/a			property appraiser	1	28,560	45,816	37,200
Moore		58,100	97,541	vacant	n/a			n/a			real property appraiser	4	33,697	54,492	40,147
Nash	4	65100	104160	88462	n/a			n/a			real prop appraiser supv	1	49,137	78,619	65,593
	I]									real property appraiser	2	37,089	59,342	46,102
New Hanover	5	91,728	140,691	105,007	n/a		1	68,661	105,206	71,079	appraiser zone 3	1	38,896		42,284
		1									appraiser zone 1	6	35,922		39,199
Northampton	35	54,032	95,345	69,164	31,591	55,747	32,380	n/a			chief tax appraiser	1	31,591	55,747	45,753
]									tax appraiser	1	30,087		34,890
Onslow	1	73,004	116,807	83,737	n/a		1	40,537	64,859	41,997	appraisal director	1	45,598		48,360
		1									tax appraiser	6	33,318		40,474
Orange		82,614	135,373	115,668	n/a			n/a			chief tax appraiser	1	58,470	95,807	70,227
		T		}						1	appraiser I	3	35,683	58.469	38,450

anuary 2014	.,			·-y						;					
												<u> </u>	<u> </u>		
		Tax Adm	inistrator	.,	Tax Assessor			Tax Collector			Property/Revaluation Apprais	ser			
County	yos	Min.	Max.	Actual	Min.	Max.	Actual	Min.	Max.	Actual	Class	No.	Min.	Max.	Actual
amlico	.]	41,724	78,542	50,294	n/a			n/a			appraiser	1	25,611	48,209	vacant
Pasquotank	3	48,640	68,096	57,592	n/a			n/a			appraiser	1	27,978	36,169	33,574
Pender		n/a			54,767	87,627	55,861	52,159	83,454	58,841	tax appraiser	1	33,622	53,795	38,295
Perquimans	1	42434	62120	44149	n/a			n/a					n/a		
Person	16	60,774	94,200	75,743	n/a			36,045	55,869	37,847	property revaluation manager	1	47,753		54,828
											senior appraiser	1	28,323	43,900	33,592
Pitt	1	78,405	123,922	88,193	53,884	85,164	69,764	53,884	85,164	60,610		ļ	n/a		
Polk	2	43,516	71,306	51,727	n/a			n/a			appraiser	1	35,800		46,973
Randolph		66,040	101,691	73,198	tax administrator			tax administrator		_		1	40,539	62,421	
												2	36,774	56,618	
Richmond	2	42,200	61,366	50,892	n/a			38,404	55,892	42,200		3	2,896	4,200	30,430
Robeson	5	90,523	112,149	92,299	n/a			33,457	41,488	38,278		3	46,140		55,367
	ļ	J	ļ							-		7	36,628		40,579
Rockingham	6	68,688	103,033	82,723	n/a			n/a				1	52,723		53,616
	4,	4		J								1	33,970	50,954	
Rowan	1	71,697	113,817	111,608	n/a			n/a				1	50,819	80,673	
											appraiser I	5	34,293	54,437	39,992
Rutherford				vacant	n/a			29,410	44,361	36,819	division manager	1	50,854	76,625	
											appraiser	4	32,518	48,994	34,075
Sampson	2	46,536	69,804	50,760	tax administrator			33,756	50,628	43,020	appraiser II	1	32,244	48,348	
											appraiser I	1	29,400	44,100	
Scotland	9	51,432	72,660	59,640	n/a			37,536	53,040	38,472		1	32,796	46,344	35,328
Stanly	2	56,810	85,216	60,514	n/a		1	n/a				1	43,376	65,064	56,430
			ļ				ļ			 	real property appraiser	3	31,694	47,491	39,369
Stokes	4	10 111	90 504	66 916	nlo		 	25 522	E0 E20	44.252	rough ation project manager	ļ	40.476	60 240	EC 902
Surry	4	48,444	82,524	66,816	n/a			35,532	59,520	41,352		1	40,476		56,892
											real estate appraiser II	3	31,320	51,864	36,276
Swain		C4 774	07.450	00.740				- /-					40.000	00.050	FO 400
ransylvania		64,771	97,156	86,713	n/a			n/a				1	46,030	69,056	
				40.005				-1-			property appraiser II	2	29,211	43,816	31,109
yrrell	4	70.400	117 100	42,235	n/a	00.000	75 744	n/a	00 004	CF COO			n/a	00.004	47.444
Jnion	10	78,128	117,192	105,689	57,334	86,000	75,714	54,855	82,284	65,608	senior appraiser	2	40,176	60,264	
/ance	3	56,040	89,664	72,432	n/a		+	n/a			appraiser technician	<u>ی</u>	33,622	50,434	36,883
/ance	1	110,000	165,000	128,057	n/a			n/a			conior appraisor	3	n/a 43 500	74 000	59,169
Vake		110,000	100,000	120,007	n/a			n/a				3 9	43,500 37,000		
 Varren	0	52,900	84,889	69,500	n/a		+	n/a	·		appraiser	9		03,000	49,233
Varren			-4		n/a	25 244	30,432	n/a	25 244	21.056		-	n/a		
Vashington Vatauga	1	39,924	59,268	52,344	29,664 n/a	35,244	JU, 4 JZ	29,664	35,244	31,956	appraisal director	1	n/a 42 510	67,454	62 444
Vatauga	. 	64,675	100,245	71,400	II/a		 	n/a				1	43,519 34,923		
Navna	39	57,683	89,965	83,542	47,456	74,015	57,820	39,042	60,892	44,172		1	40,994	54,131 63,937	
Vayne	108	01,000	09,900	00,042	٥٥٠, ١٠	14,015	51,020	J3,U4Z	00,092	74,112		1	+		
Vilkes	. 	EG 100	96.059	67,562	n/o		 	nla		+	appraiser	4	33,726		39,112
Vilkes Vilson	20	56,102	86,958		n/a		·	n/a n/a					30,706 35,928	60,758	38,112
viison ⁄adkin	29 14	57,372 52,538	96,960 78,808	80,868	n/a n/a		+					1	39,659		56,555
aukiii		5∠,538	70,608	69,591	II/a			n/a				1			
		22 004	50 667	10 903	22 277	40 050	40.903	27 002	11 601	33 046		4	28,581		28,581
'ancey		33,891	50,667	40,803	32,277	48,259	40,803	27,882	41,684	33,046	tax appraiser	 	26,555	39,099	29,974
				.}								1			




Lenoir	:	900000	n/a	*********		********	n/a	***********	*************		3 3	23,269	41,061	23,851	•••••	n/a	************		
Lincoln		†	n/a	+		{	n/a	{			3 8	25,251	38,501	27,121		n/a			
McDowell		†	n/a			1	22,344	32,844	25,302		3	21,264	31,248	22,344	1	21,264	31,248	22.344	
Macon		†	1				1					1				1	1		
Madison		1	n/a	1		1			29,411		1			26,624	1			31,512	
Martin			n/a	1				n/a			3	20,929	33,460	22,769	1 3 18	23,870	38,162	27,322	
	see GIS Analyst and GIS Technician					14	49,098	85,921	63,620		18 2	31,924	55,867	39,371	18	31,924	55,867	39,371	
Mitchell			n/a	1				n/a			2	29,748	42,498	30,754	(1	26,345	37,636	27,981	
Montgomery		<u> </u>	n/a	ļ			n/a					n/a			5	20,748	34,968	24,818	
Moore	sr. mapper	‡1		49,427	38,089	1	29,110	47,074	35,561		7	27,723	44,832	31,974	1	27,723	44,832	33,849	
Nash		 	n/a		40.000	1	32,501	52,202	35,474		6 8	24,125	38,600	28,825		n/a	40.005	04.700	
ivew Hanover	senior tax mapper	2		55,099 50,690		2	37,378	57,325	49,088		ö	30,098	46,235	31,706	9	30,098	46,235	31,706	
Northampton	tax mapper	₩	n/a	50,080	01,200		n/a	}			5	22,457	39,618	23,971		n/a			
	property mapper	3		51,258	42 584	2	32,036	51,258	37,468		3	24,345	38,952	29,123	4	32,036	51,259	35,390	
Orange	(hh)h	3	35,683			1	45,677	74,646	55,080		3	30,768	50,419	31,805	2	33,963	55,650	34,643	
Pamlico	ото тарро	-	n/a		50,100	2	21,966	41,347	33,832		2	21,966	41,347	26,305		n/a		10.,0.0	
Pasquotank	} :	·	n/a	†			n/a				- 7	21,521	39,169	28,050		n/a		-	
Pender	tax mapper	2	27,661	44,257	31,735	1	29,044	46,470	31,808			n/a			4	26,344	42,150	26,462	
Perquimans	mapper	1	28,387	52,091	37,022		n/a				5	21,434	36,494	34,390		n/a			
Person	land records spec.	1	30,692	47,573	34,652	1	34,625	53,669	36,901	1	1	26,135	40,510	28,267	3	28,323	43,900	33,590	
Pitt		1	n/a			1	42,625	67,369	52,354		4	26,671	42,155	27,664		n/a			
Polk		ļ	n/a				n/a]	4	23,078	45,963	25,543	2	23,078	53,209	36,739	
Randolph	GIS spec/mapper	<u>‡1</u>		51,355	41,040	2	38,605	59,467	42,018		4	24,898	42,245	28,310	1	35,027	53,934	37,421	
Richmond		Ļ	n/a			}	n/a				9 6	20,882	36,653	25,542	3	n/a			
Robeson	technician	3	31,873 n/a	39,522	39,097	2	35,043 44,232	43,453 66,348	41,352		b	25,532 n/a	31,660	28,502	3	25,532	31,660	26,554	
Rockingham Rowan	nroperty manner	1	31,079	10 336	30 165	1	34,293	54,437	44,233 42,159		8	22,039	38,580	27,051		n/a n/a		-	
Rutherford	property mapper	· 	n/a	43,330	33,103	}'	n/a		42,100		1	24,134	36,365	24.436	3	24,134	36,365	27,530	
Sampson	land records asst.	1		33,480	28.428	1	26,820	40,248	34,404		: 9	21,312	31,968	24,018		n/a		2.,000	
Scotland		1		40,500		1	34,308	48,480	34,308		6 6	23,940	35,388	25,360	1	25,044	35,388	27,648	
Stanly			n/a			1	28,937	43,405	37,906		4	24,173	36,258	28,746	1	25,285	37,925	29,181	
Stokes		T																	
Surry	land records mgr.	1	34,020	56,892	43,188	2	28,728	47,328	32,982		7	23,544	43,188	27,244		n/a			
Swain		ļ,																	
Transylvania	mapper	<u>‡1</u>		39,741	34,972	1	26,500	39,741	36,057		4	22,893	34,339	28,359		n/a			
Tyrrell		Ļ	n/a	00.00:	45.005		n/a	40.04:	07.044		2		00.046	49,222		n/a		-	
Union	GIS senior specialist	1	40,176 n/a	oU,264	45,685	3	32,162	48,244	37,341		3	25,745 23,244	38,618 37,188	26,912 24,524	 	n/a 26,532	42,432	31,422	
Vance	manning sunvr	2	. 4	82,000	54 760	3	n/a 43,500	74,000	59,169		3 35	28,900	37,188 49,000	35,080	2 35	28,900	49,000	35,080	
Wake	mapping supvr. mapping technician	7	28,900			- J	73,300	74,000	55,105			,20,300	40,000	33,000	35	20,500	40,000	33,000	
Warren	mapping toomioun	· -	n/a	.0,000	1.0, .00		n/a	}			2	23,080	37,034	23,080	3	23,080	37,034	26,762	
Washington		1	n/a	†			n/a		+		- 2	22,224	32,160	23,340		n/a		-5,: 02	
Watauga	mapper I	1		41,564	27,899	1	34,923	54,131	36,607			n/a		1	1	29,285	45,392	32,010	
Wayne	senior mapper	1		52,601		1	39,042	60,892	46,409		4	22,827	35,602	24,582	1	22,827	35,602	24,582	
	mapper	1	26,425	41,214	26,425]												
Wilkes	GIS map specialist	[1		43,919	31,552]1	28,335	43,919	33,706			n/a			3	24,128	37,398	26,036	
Wilson	Į		n/a	1			n/a		4	\		n/a				n/a			
Yadkin	land records supv.	1		54,166			26,028	39,042	29,133		1	24,845	37,268	27,753	2	26,028	39,042	27,711	
Vanaay	land records asst.	1		39,042	21,485		20/0					in/o							
Yancey			n/a	<u>:</u>	1		n/a		_1	ii		n/a		1		n/a		1	




Index	n/a 53,415 42,700 57,088 n/a 56,908 n/a n/a n/a n/a n/a 49,098 n/a n/a 49,098 n/a 149,098	51,597 82,846 83,721 101,749 79,672 85,921 73,025 78,619 67,760	39,166 62,971 50,029 64,773 64,926 67,776 55,285 57,205	1 1 3 1 1 1 6	n/a n/a n/a n/a 46,673 n/a 47,811 n/a 43,450 38,571 41,371 n/a 52,155 n/a n/a 40,959	72,390 85,324 60,825 68,062 63,107 91,272	46,673 50,266 50,675 54,498 43,888 44,835 65,024	1 1 1 1 1 1 1 1 1 1 16	26,083 49,927 n/a 32,570 35,129 35,179 38,383 n/a n/a 33,946 28,650 n/a n/a 33,387 29,748	40,428 70,546 50,516 68,877 54,518 48,395 51,792 42,106	30,023 55,111 32,570 35,832 50,805 38,383 34,798 29,370	
Index	n/a n/a n/a 53,415 42,700 57,088 n/a 56,908 n/a n/a n/a n/a n/a n/a 49,098 n/a n/a 49,137 n/a	82,846 83,721 101,749 79,672 85,921 73,025 78,619	62,971 50,029 64,773 64,926 67,776 55,285 57,205	3 1 1 1	n/a n/a 46,673 n/a 47,811 n/a 43,450 38,571 41,371 n/a 52,155 n/a n/a 40,959	85,324 60,825 68,062 63,107 91,272	50,266 50,675 54,498 43,888 44,835	1 1 1 1 1 1 1	49,927 n/a 32,570 35,129 35,179 38,383 n/a n/a 33,946 28,650 n/a n/a 33,387	70,546 50,516 68,877 54,518 48,395 51,792 42,106	55,111 32,570 35,832 50,805 38,383 34,798 29,370 41,912	
Index	n/a n/a n/a 53,415 42,700 57,088 n/a 56,908 n/a n/a n/a n/a n/a n/a 49,098 n/a n/a 49,137 n/a	82,846 83,721 101,749 79,672 85,921 73,025 78,619	62,971 50,029 64,773 64,926 67,776 55,285 57,205	3 1 1 1	n/a 46,673 n/a 47,811 n/a 43,450 38,571 41,371 n/a n/a 52,155 n/a n/a 40,959	85,324 60,825 68,062 63,107 91,272	50,266 50,675 54,498 43,888 44,835	1 1 1 1 1 1	49,927 n/a 32,570 35,129 35,179 38,383 n/a n/a 33,946 28,650 n/a n/a 33,387	70,546 50,516 68,877 54,518 48,395 51,792 42,106	55,111 32,570 35,832 50,805 38,383 34,798 29,370 41,912	
Hyde	n/a 53,415 42,700 57,088 n/a 56,908 n/a n/a n/a n/a n/a 49,098 n/a n/a 49,098 n/a 49,137 n/a	83,721 101,749 79,672 85,921 73,025 78,619	50,029 64,773 64,926 67,776 55,285 57,205	3 1 1 1	n/a 46,673 n/a 47,811 n/a 43,450 38,571 41,371 n/a n/a 52,155 n/a n/a 40,959	85,324 60,825 68,062 63,107 91,272	50,266 50,675 54,498 43,888 44,835	1 1 1 1 1 1 1 1 1 1 1 1 1 1 1 1 1 1 1 1	n/a 32,570 35,129 35,179 38,383 n/a n/a 33,946 28,650 n/a n/a 33,387	50,516 68,877 54,518 48,395 51,792 42,106	32,570 35,832 50,805 38,383 34,798 29,370	
Tedell	53,415 42,700 57,088 n/a 56,908 n/a n/a n/a n/a n/a n/a 49,098 n/a n/a 145,158 49,137 n/a	83,721 101,749 79,672 85,921 73,025 78,619	50,029 64,773 64,926 67,776 55,285 57,205	3 1 1 1	46,673 n/a 47,811 n/a 43,450 38,571 41,371 n/a 52,155 n/a n/a 40,959	85,324 60,825 68,062 63,107 91,272	50,266 50,675 54,498 43,888 44,835	1 1 1 1 1 1 1 1 1 1 1 1 1 1 1 1 1 1 1 1	32,570 35,129 35,179 38,383 n/a n/a 33,946 28,650 n/a n/a 33,387	68,877 54,518 48,395 51,792 42,106 58,428	35,832 50,805 38,383 34,798 29,370 41,912	
Jackson 1 42 Johnston 1 57 Jones n/a Lee 1 56 Lenoir n/a Lincoln n/a McDowell n/a Macon n/a Mactin n/a Mecklenburg 1 49 Witchell n/a Moore 1 45 Nash 1 49 New Hanover n/a 1 Northampton 1 38 Danslow 1 51 Drange 1 58 Pamlico 1 25 Pasquotank 1 40 Perduimans n/a Person n/a Person n/a Polk n/a Randolph 1 40 Robeson 1 46 Rowan 1 43 Rutherford 1 41 <td>42,700 57,088 n/a 56,908 n/a n/a n/a n/a n/a 1,00</td> <td>83,721 101,749 79,672 85,921 73,025 78,619</td> <td>50,029 64,773 64,926 67,776 55,285 57,205</td> <td>3 1 1 1</td> <td>n/a 47,811 n/a 43,450 38,571 41,371 n/a 52,155 n/a n/a 40,959</td> <td>85,324 60,825 68,062 63,107 91,272</td> <td>50,266 50,675 54,498 43,888 44,835</td> <td>1 1 1 1 1 1 1 1 1 1 1 1 1 1 1 1 1 1 1 1</td> <td>35,129 35,179 38,383 n/a n/a 33,946 28,650 n/a n/a 33,387</td> <td>68,877 54,518 48,395 51,792 42,106 58,428</td> <td>35,832 50,805 38,383 34,798 29,370 41,912</td> <td></td>	42,700 57,088 n/a 56,908 n/a n/a n/a n/a n/a 1,00	83,721 101,749 79,672 85,921 73,025 78,619	50,029 64,773 64,926 67,776 55,285 57,205	3 1 1 1	n/a 47,811 n/a 43,450 38,571 41,371 n/a 52,155 n/a n/a 40,959	85,324 60,825 68,062 63,107 91,272	50,266 50,675 54,498 43,888 44,835	1 1 1 1 1 1 1 1 1 1 1 1 1 1 1 1 1 1 1 1	35,129 35,179 38,383 n/a n/a 33,946 28,650 n/a n/a 33,387	68,877 54,518 48,395 51,792 42,106 58,428	35,832 50,805 38,383 34,798 29,370 41,912	
Johnston	57,088 n/a 56,908 n/a n/a n/a n/a n/a 10,008 n/a 10,008 10,	79,672 79,672 85,921 73,025 78,619	64,773 64,926 67,776 55,285 57,205	3 1 1 1	47,811 n/a 43,450 38,571 41,371 n/a 52,155 n/a n/a 40,959	60,825 68,062 63,107 91,272	50,675 54,498 43,888 44,835	1 1 1 1 1 1 1 1 1 1 1 1 1 1 1 1 1 1 1 1	35,179 38,383 n/a n/a 33,946 28,650 n/a n/a 33,387	54,518 48,395 51,792 42,106 58,428	50,805 38,383 34,798 29,370 41,912	
Jones	n/a 56,908 n/a n/a n/a n/a n/a 49,098 n/a n/a 45,158 49,137 n/a	79,672 85,921 73,025 78,619	64,926 67,776 55,285 57,205	1 1 1 6	n/a 43,450 38,571 41,371 n/a n/a 52,155 n/a n/a 40,959	60,825 68,062 63,107 91,272	50,675 54,498 43,888 44,835	1 1 1 1 1 1 1 1 1 1 1 1 1 1 1 1 1 1 1 1	38,383 n/a n/a 33,946 28,650 n/a n/a 33,387	48,395 51,792 42,106 58,428	38,383 34,798 29,370 41,912	
Lee 1 56 Lenoir n/a Lincoln n/a Lincoln n/a McDowell n/a Macon n/a Madison n/a Martin n/a Mecklenburg 1 49 Mitchell n/a Moore 1 45 Nash 1 49 New Hanover n/a n/a Northampton 1 38 Dorslow 1 51 Drange 1 58 Pamlico 1 25 Pasquotank 1 40 Perduimans n/a 1 Perguimans n/a 1 Person n/a 1 Polk n/a 1 Randolph 1 40 Robeson 1 46 Rockingham 1 46 Rowan 1 43	56,908 n/a n/a n/a n/a n/a n/a n/a 49,098 n/a n/a 17/a 45,158 49,137 n/a	73,025 78,619	67,776 55,285 57,205	1 1 1 6	43,450 38,571 41,371 n/a n/a 52,155 n/a n/a 40,959	68,062 63,107 91,272	54,498 43,888 44,835	1 16	n/a n/a 33,946 28,650 n/a n/a 33,387	51,792 42,106 58,428	34,798 29,370 41,912	
Lenoir n/a Lincoln n/a Lincoln n/a McDowell n/a McDowell n/a McCon n/a Macon n/a Madison n/a Mecklenburg 1 49 Mitchell n/a Moore 1 45 Nash 1 49 New Hanover n/a n/a Northampton 1 38 Onslow 1 51 Orange 1 58 Padicion 1 40 Pender 1 45 Perguimans n/a n/a Person n/a n/a Person n/a n/a Randolph 1 40 Richmond n/a n/a Robeson 1 46 Rowan 1 43 Rutherford 1 41	n/a n/a n/a n/a n/a 49,098 n/a n/a 45,158 49,137 n/a	73,025 78,619	67,776 55,285 57,205	1 1 1 6	38,571 41,371 n/a n/a 52,155 n/a n/a 40,959	68,062 63,107 91,272	54,498 43,888 44,835	1 16	n/a 33,946 28,650 n/a n/a 33,387	42,106 58,428	29,370 41,912	
Lincoln n/a McDowell n/a McDowell n/a McDowell n/a Macon n/a Madison n/a Mecklenburg 1 49 Mitchell n/a Montgomery n/a Moore 1 45 Nash 1 49 New Hanover n/a n/a Northampton 1 38 Onslow 1 51 Orange 1 58 Pamlico 1 25 Pasquotank 1 40 Person n/a n/a Person n/a 62 Polk n/a n/a Randolph 1 40 Robeson 1 46 Rockingham 1 46 Rowan 1 43 Rutherford 1 41	n/a n/a n/a n/a 49,098 n/a n/a 45,158 49,137 n/a	73,025 78,619	55,285 57,205	1 1 6	11,371 11,371	91,272	43,888	1 16	33,946 28,650 n/a n/a 33,387	42,106 58,428	29,370 41,912	
McDowell n/a Macon n/a Madison n/a Madison n/a Martin n/a Mecklenburg 1 49 Mitchell n/a Montgomery n/a Moore 1 45 Nash 1 49 New Hanover n/a n/a Northampton 1 38 Onslow 1 51 Orange 1 58 Pamlico 1 25 Pasquotank 1 40 Perguimans n/a n/a Person n/a n/a Polk n/a n/a Randolph 1 40 Robeson 1 46 Rockingham 1 46 Rowan 1 43 Rutherford 1 41	n/a n/a n/a 49,098 n/a n/a 45,158 49,137 n/a	73,025 78,619	55,285 57,205		n/a n/a 52,155 n/a n/a 40,959	91,272	44,835	1 16	28,650 n/a n/a 33,387	42,106 58,428	29,370 41,912	
Macon n/a Madison n/a Martin n/a Mecklenburg 1 49 Mitchell n/a More 1 45 Nash 1 49 New Hanover n/a 1 Northampton 1 38 Onslow 1 51 Orange 1 58 Pamlico 1 25 Pasquotank 1 40 Perder 1 45 Perguimans n/a Person n/a Pitt 1 62 Polk n/a Randolph 1 40 Robeson 1 46 Rockingham 1 46 Rowan 1 43 Rutherford 1 41	n/a n/a 49,098 n/a n/a 45,158 49,137	73,025 78,619	55,285 57,205		n/a 52,155 n/a n/a 40,959			16	n/a n/a 33,387	58,428	41,912	
Madison n/a Martin n/a Mecklenburg 1 49 Mitchell n/a Montgomery n/a Moore 1 45 Nash 1 49 New Hanover n/a 1 Northampton 1 38 Onslow 1 51 Orange 1 58 Pamlico 1 25 Pasquotank 1 40 Perduimans n/a n/a Person n/a n/a Pitt 1 62 Polk n/a n/a Randolph 1 40 Richmond n/a n/a Robeson 1 46 Rowan 1 43 Rutherford 1 41	n/a 49,098 n/a n/a 45,158 49,137	73,025 78,619	55,285 57,205		52,155 n/a n/a 40,959				n/a 33,387			
Martin n/a Mecklenburg 1 49 Mitchell n/a Montgomery n/a Moore 1 45 Nash 1 49 New Hanover n/a 1 Northampton 1 38 Onslow 1 51 Orange 1 58 Pamlico 1 25 Pasquotank 1 40 Perduimans n/a n/a Person n/a n/a Person n/a 40 Pitt 1 62 Polk n/a n/a Randolph 1 40 Robeson 1 46 Rockingham 1 46 Rowan 1 43 Rutherford 1 41	n/a 49,098 n/a n/a 45,158 49,137	73,025 78,619	55,285 57,205		52,155 n/a n/a 40,959				n/a 33,387			
Mecklenburg 1 49 Mitchell n/a Montgomery n/a Moore 1 45 Nash 1 49 New Hanover n/a 1 Northampton 1 38 Onslow 1 51 Orange 1 58 Pamlico 1 25 Pasquotank 1 40 Perduimans n/a 1 Perguimans n/a 1 Person n/a 1 Pitt 1 62 Polk n/a 1 Randolph 1 40 Richmond n/a 1 Robeson 1 46 Rockingham 1 43 Rutherford 1 41	49,098 n/a n/a 45,158 49,137 n/a	73,025 78,619	55,285 57,205		52,155 n/a n/a 40,959		65,024		33,387			
Mitchell n/a Montgomery n/a Moore 1 45 Nash 1 49 New Hanover n/a Northampton 1 38 Onslow 1 51 Orange 1 58 Pamlico 1 25 Pasquotank 1 40 Perder 1 45 Perguimans n/a n/a Person n/a n/a Polk n/a n/a Randolph 1 40 Robeson 1 46 Rockingham 1 46 Rowan 1 43 Rutherford 1 41	n/a n/a 45,158 49,137 n/a	73,025 78,619	55,285 57,205		n/a n/a 40,959		00,02 1					
Montgomery n/a Moore 1 45 Nash 1 49 New Hanover n/a Northampton 1 38 Onslow 1 51 Orange 1 58 Pamlico 1 25 Pasquotank 1 40 Perder 1 45 Perguimans n/a n/a Person n/a 62 Polk n/a n/a Randolph 1 40 Richmond n/a n/a Robeson 1 46 Rowan 1 43 Rutherford 1 41	n/a 45,158 49,137 n/a	78,619	57,205	2	n/a 40,959	66 235		1.	J9 /48	40,707	30,224	
Moore 1 45 Nash 1 49 New Hanover n/a Northampton 1 38 Onslow 1 51 Orange 1 58 Pamlico 1 25 Pasquotank 1 40 Pender 1 45 Perguimans n/a n/a Person n/a n/a Polk n/a n/a Randolph 1 40 Richmond n/a n/a Robeson 1 46 Rowan 1 43 Rutherford 1 41	45,158 49,137 n/a	78,619	57,205	2	40,959	66 235	1 5	1	21,780	34,968	33,432	
Nash 1 49 New Hanover n/z Northampton 1 38 Onslow 1 51 Orange 1 58 Pamlico 1 25 Pasquotank 1 40 Pender 1 45 Perquimans n/z Person n/z Polk n/z Randolph 1 40 Richmond n/z Robeson 1 46 Rowan 1 43 Rutherford 1 41	49,137 n/a	78,619	57,205	1			45,065		n/a	04,000	00,402	
New Hanover n/a Northampton 1 38 Onslow 1 51 Orange 1 58 Pamilico 1 25 Pasquotank 1 40 Pender 1 45 Perquimans n/a Person n/a Pitt 1 62 Polk n/a Randolph 1 40 Richmond n/a Robeson 1 46 Rockingham 1 43 Rutherford 1 41	n/a				38,869	62,190	59,567	1	31,146	49,834	40,835	
Northampton 1 38 Onslow 1 51 Orange 1 58 Pamlico 1 25 Pasquotank 1 40 Pender 1 45 Perquimans n/a Person n/a Polk n/a Randolph 1 40 Richmond n/a Robeson 1 46 Rowan 1 43 Rutherford 1 41		67.760			n/a	02,100	00,007		n/a	70,007	70,000	
Onslow 1 51 Orange 1 58 Pamlico 1 25 Pasquotank 1 40 Pender 1 45 Perquimans n/a Person n/a Peitt 1 62 Polk n/a Randolph 1 40 Richmond n/a Robeson 1 46 Rowan 1 43 Rutherford 1 41	30,700		48,069		n/a			2	24,753	43,679	31,696	
Orange 1 58 Pamlico 1 25 Pasquotank 1 40 Pender 1 45 Perquimans n/a Person n/a Polk n/a Randolph 1 40 Richmond n/a n/a Robeson 1 46 Rowan 1 43 Rutherford 1 41	51,292	82,067	76,393		n/a			3	32,037	51,259	39,064	
Pamilico 1 25 Pasquotank 1 40 Pender 1 45 Perquimans n/a Person n/a Pitt 1 62 Polk n/a Randolph 1 40 Richmond n/a Robeson 1 46 Rockingham 1 43 Rutherford 1 41	58,470	95,807	75,180	1	52,969	86,797	57,706	2	41,381	67,805	51,733	
Pasquotank 1 40 Pender 1 45 Perquimans n/a Person n/a Pitt 1 62 Polk n/a Randolph 1 40 Richmond n/a Robeson 1 46 Rockingham 1 43 Rowan 1 43 Rutherford 1 41	25,611	48,209	44,094		n/a	00,737	37,700	1	21,534	40,145	25,568	
Pender 1 45 Perquimans n/a Person n/a Pitt 1 62 Polk n/a Randolph 1 40 Richmond n/a Robeson 1 46 Rockingham 1 43 Rowan 1 43 Rutherford 1 41	40,891	57,248	52,542		n/a			1	26,686	37,361	29,738	
Perquimans n/a Person n/a Person n/a Pitt 1 62 Polk n/a Randolph 1 40 Richmond n/a Robeson 1 46 Rockingham 1 43 Rowan 1 43 Rutherford 1 41	45,057	72,091	49,972		n/a				n/a	37,501	23,730	
Person n/a Pitt 1 62 Polk n/a Randolph 1 40 Richmond n/a Robeson 1 46 Rockingham 1 43 Rowan 1 43 Rutherford 1 41		72,031	49,912		n/a				n/a			
Pitt 1 62 Polk n/a Randolph 1 40 Richmond n/a Robeson 1 46 Rockingham 1 43 Rowan 1 43 Rutherford 1 41			}	1	45,872	71,102	53,616	1	31,951	49,524	vacant	
Polk n/a Randolph 1 40 Richmond n/a Robeson 1 46 Rockingham 1 46 Rowan 1 43 Rutherford 1 41	62,023	98,024	82,170		n/a	7 1,102	33,010		n/a	43,324	Vacant	
Randolph 1 40 Richmond n/a Robeson 1 46 Rockingham 1 46 Rowan 1 43 Rutherford 1 41		90,024	02,170		n/a			1	30,925	50,674	35,864	
Richmond n/a Robeson 1 46 Rockingham 1 46 Rowan 1 43 Rutherford 1 41	40,539	62,421	53,396	1	36,774	56,618	46,178	1	35,027	53,934	36,526	
Robeson 1 46 Rockingham 1 46 Rowan 1 43 Rutherford 1 41		UL,7L I	33,330	1 	n/a	50,010	70,170	1	27,667	40,260	32,582	
Rockingham 1 46 Rowan 1 43 Rutherford 1 41	1/a 46,140	57,212	55,367		n/a			1	36,628	45,419	43,954	
Rowan 1 43 Rutherford 1 41	46,140 46,180	69,272	46,180		n/a			1	35,501	53,521	44,000	
Rutherford 1 41	43,848	69,605	53,381	1	39,740	63,091	42,995	I	n/a	JJ,JZ I	77,000	
	41,688	62,814	43,271	1	34,173	51,490	37,744		n/a			
	+1,000 n/a	02,014	70,211	1	n/a	J 1, 1 3U	51,177					
Sampson n/a Scotland n/a					n/a				n/a n/a			
}	45,371	68,057	48,961					1	33,116	49,677	36,111	
	+0,07 I	00,007	40,90 l		n/a			I	33,110	49,077	30,111	
Stokes		E0 E20	44 172	4	22 616	E4 200	29 706	2	20.012	40.572	vocant	
	35 522	59,520	44,172		32,616	54,300	38,796		30,012	49,572	vacant	
Swain Francylvania	35,532				n/o				n/o			
					n/a				n/a			
Tyrrell n/a Jnion 1 43	n/a	1	59,084	2	n/a 40,176	60,264	49,010		n/a n/a			

/ance	1	37.716	60,336	39,600		n/a				n/a			
Nake	1	48,100	82,000		6	52,900	90,100	69,276	1	28,9	00 49,000	43,498	
Varren	1	28,054	45,019	vacant		n/a				n/a			
Nashington	1	34,332	49,680	36,996		n/a				n/a			
Natauga		n/a				n/a			1	31,9	79 49,568	37,740	
Vayne		n/a			1	43,044	67,133	52,444	2	33,7	26 52,601	34,569	
Vilkes	1	39,077	60,569	43,808		n/a				n/a			
Vilson		n/a			1	35,928	60,756	41,412		32,7	00 55,396	36,600	
⁄adkin	1	37,844	56,767	44,132		n/a				n/a			
Yancey	1	no data				n/a				n/a			



										***********		***************************************							
Pamlico		n/a	-		7		55,199	86,588	vacant	1					12	48,299	90,917	70,267	1
Pasquotank	1	53,223	79,010	53,223	1		97,551	163,651	151,967	4			318,000	6	1	61,554	86,175	73,870	1
Pender	28	57,505	92,008	66,016	1	2	66,569	106,511	89,500	1	see New Hanover				30	66,569	106,511	90,397	1
Perquimans		see Washington			1		n/a				see Pasquotank				8	51,033	84,541	61,547	1
Person	3	51,750	80,213	54,348	1	8	63,266	98,062	73,604	1	see Vance				3	39,061	60,545	51,708	1
Pitt		n/a					119,564	188,972	186,732	1			106,393	1	-	86,115	136,104	99,117	1
Polk	0.1	41,442	67,908	41,442	1		see Rutherford								2	50,375	82,545	73,002	1
Randolph	3	62,899	96,845	66,313	1		72,800	112,112	91,045	1	see Moore				7	72,800	112,112	86,760	1
Richmond	1	n/a				22	64,322	93,739	97,232	1					7	58,586	85,219	81,324	1
Robeson		n/a			1	25	84,182	104,386	104,386	1	78,924	126,276	interim	4	12	81,013	100,456	100,456	1
Rockingham	3	60,138	90,205	62,286	1	12	74,990	112,486	99,110	1						n/a	7		7
Rowan	6	64,983	103,155	76,436	1	1	83,094	131,910	103,155	1	see Cabarrus				1	83,094	131,910	97,256	1
Rutherford	30	56,168	84,632	58,302	1		n/a						1		11	68,521	103,241	72,912	1
Sampson	8	44,460	66,672	60,912	1	9	55,932	83,892	72,444	1					14	55,932	83,892	71,028	1
Scotland	5	47,004	66,420	54,504	1	0.1	67,356	95,172	70,764	1	see Robeson				3	67,356	95,172	70,764	1
Stanly	4	54,312	81,468	58,274	1		n/a				see Cabarrus		1		10	68,008	102,012	88,090	1
Stokes							1												-
Surry		n/a				5	76,836	132,792	86,448	1	60,182	130,275	113,395	3		70,044	120,468	vacant	1
Swain			-				-						1		-				
Transylvania		58,760	88,129	72,686	}1		64,771	97,156	80,815	1							3	79,847	1
Tyrrell		see Washington					see Washington				see Beaufort				6			51,345	1
Union	0.5	68,434		71,829	1	6	85,370	128,056	101,844	1	see Cabarrus		1		0.5	85,370	128,056	89,388	1
Vance	2	46,992	75,192	65,292	1	2	78,876	126,020	91,418	2			111,384	5		61,200	97,908	vacant	1
Wake	3	100,999	135,100	105,596	1		n/a				combined w/public health director					n/a			1
Warren	2	47,982	76,997	60,900	1	7	61,238	98,268	66,900	1			1		0	61,238	98,268	66,500	1
Washington		n/a					n/a				see Beaufort					60,192	82,908	64,800	1
Watauga		n/a					n/a				}				16	70,627	109,470	95,381	1
Wayne	2	80,025		80,025	1	1	83,224	120,562	83,244	1					5	87,666		87,666	1
Wilkes		n/a]	1	2	1		86,685	1	see Watauga		J		:3	3		76,508	1
Wilson	3	49,836	84,252	76,860	1	1			vacant	1	70,476	106,488	87,768	2	19		1	130,572	1
Yadkin		n/a			}	1	60,497	90,746	78,707	1				1		n/a	1		
Yancey		see Avery			3		See Avery]			<u> </u>				2	52,577	78,601	65,000	1



Johnston	1	***************************************	***************************************		35,179		n/a			5		***************************************	22,547
Jones	1		n/a				n/a				n/a		
Lee			n/a				n/a			3	25,329	35,460	26,137
Lenoir			n/a				n/a				n/a		
Lincoln			n/a				n/a			10	24,024	36,650	24,997
McDowell	1		30,108	44,250	34,518	1	33,258	48,878	30,486	5	20,232	29,734	20,232
Macon													
Madison			n/a			2	part-time		15,226	4	part-time		15,226
Martin			n/a				n/a				n/a		
Mecklenburg	72		43,233	75,657	50,935	27	54,006	94,510	67,196	87	26,280	45,990	30,082
Mitchell			n/a				n/a				n/a		
Montgomery			n/a			1	24,480	39,264	31,140	4	19,104	32,208	20,994
Moore			n/a			1	32,093	51,897	38,045	8	22,808	35,128	28,292
Nash			n/a				n/a				n/a		
New Hanover	8		50,440	77,376	54,530	4	59,842	91,790	66,783	12	30,098	46,238	33,692
Northampton			n/a				n/a				n/a		
Onslow	3		43,844	70,151	51,879	3	40,537	64,859	48,180	13	21,643	34,629	19,422
Orange	2		45,677	74,846	50,325	1	58,470	95,807	65,376	7	29,286	47,988	34,088
Pamlico			n/a			:	n/a				n/a		
Pasquotank	-		n/a				n/a			9	21,521	31,937	23,813
Pender			n/a			1	45,057	72,091	47,309	1	27,661	44,257	28,767
Perquimans			n/a				n/a				n/a		
Person	2		36,045	55,869	38,401	1	37,523	58,161	39,399	1	28,323	43,900	29,760
Pitt			n/a				n/a				n/a		
Polk	1		26,716	43,777	vacant	4	24,231	39,705	26,746	4	19,936	32,667	23,537
Randolph	5		38,605	59,467	39,874	2	42,557	65,562	43,994		\$9.99/hr.	\$11.13/hr.	part-time
Richmond			n/a			2	27,667	40,260	31,844	7	21,860	31,844	21,860
Robeson			n/a				n/a				n/a		
Rockingham	2		38,680	58,020	47,080	3	40,479	60,720	48,945	7	22,806	34,210	23,616
Rowan	3		37,835	60,064	39,939	7	36,016	57,182	39,131	6	22,039	34,968	24,494
Rutherford	1	children's	32,518	48,894	32,924	1	30,941	46,622	31,328	1	28,014	42,209	29,440
Sampson	2		29,400	44,100	31,818	3	25,620	38,424	31,080	4	19,452	29,172	21,036
Scotland	1		37,536	53,040	38,472		n/a			4	21,888	33,828	21,834
Stanly	2		37,901	56,854	38,057	4	31,694	47,491	35,819	10	23,110	34,664	25,265
Stokes	1												
Surry			n/a				n/a				n/a		
Swain	1	<u> </u>						- 					
Transylvania	5	<u> </u>	34,361	51,524	44,514		n/a	- 		4	26,500	39,741	28,113
Tyrrell	1	<u> </u>	n/a				n/a				n/a	-	
Únion	7	<u> </u>	32,162	57,620	42,979	6	33,622	57,620	42,584	26	24,617	50,434	33,184
Vance	2	-	33,048	55,260	38,376		n/a			3	21,288	34,056	24,448
Wake	73	1	35,500	60,500	44,379	33	43,500	74,000	57,583	140	23,050	38,950	29,372
Warren	1	1	n/a				n/a			3	24,234	38,889	26,005
Washington	1	<u> </u>	n/a				n/a	1			n/a	1	
Watauga	1	†	n/a				n/a	1			n/a	1	1
Wayne	8	 	40,994	63,937	42,019	2	25,167	38,252	25,441	4	29,134	45,439	29,134
Wilkes	-	†	n/a				n/a	1			n/a	1	
Wilson	10	1	34,260	57,948	40,263	5	34,260	57,948	35,522	1	24,696	41,772	30,000
Yadkin	1		n/a				n/a	1			n/a		
Yancey	1	Ţ	n/a			-	n/a	<u> </u>			n/a	1	1

1			00.005			-:	00.474	40.444	04.750	1	0	al a secutivo	07.740	20.700	04.700
Lee Lenoir	44,267	78,115	66,665 46,508	1		sistant sistant	33,174 25,511	46,444 45,016	34,750 28,863	-	3	deputy	27,712 22,226	38,798 39,221	31,702 22,226
Lincoln	61,402	93,673	67,808	1		sistant	33,946	51,792	46,883	 	2	deputy III	30,763	46,925	40,612
LITICOIT	01,402	30,070	07,000		us	Sistant	00,040	01,732	140,000	+	2	deputy I	26,520	40,456	31,221
McDowell	44,814	65,585	44,814	1	as	sistant	27,258	40,076	27,258		2	deputy I	21,264	31,248	21,264
Macon	,	00,000	,			-o.o.a	2.,200	10,010	2.,200		_	aopaty .	1.,20.	0.,2.0	1.,20.
Madison			43,746	1	as	sistant			29,000		1	deputy			27,800
Martin	40,490	64,728	57,209	1	as	sistant II	23,870	38,162	29,084		1	deputy	21,863	34,953	21,863
				1	as	sistant I	23,870	38,162	25,077						
Mecklenburg	78,973	138,202	98,716	1	as	sistant	62,832	109,956	77,755				n/a		
Mitchell	45,795	65,421	47,699	1	as	sistant	27,504	65,421	47,699		1	deputy	27,504	39,292	27,944
Montgomery			57,828	1	as	sistant II	21,288	34,164	22,884				n/a		
Moore	59,100	95,571	85,340	1	ch	ief asst.	35,383	57,217	42,575		3	deputy III	29,110	47,074	37,039
				1	as	sistant	32,093	51,897	40,888		4	deputy II	26,403	42,696	33,483
Nash	51,496	82,394	55,693	1		sistant	29,848	47,757	31,340		2	deputy	25,174	40,278	30,114
New Hanover	50,440	77,376	58,171	3	as	sistant	42,453	65,083	43,647		12	deputy	30,098	46,238	33,737
Northampton	40,320	71,148	59,853				n/a				3	deputy	22,451	39,618	24,626
Onslow	43,844	70,151	54,243	1		asst.	42,158	67,453	42,158		1	deputy	27,385	43,816	27,385
				3		sistant I	28,480	45,569	34,414	<u> </u>					
Orange	74,844	122,541	76,342	2		sistant	39,367	64,539	44,185		10	deputy II	30,768	50,419	33,136
Pamlico	31,132	56,546	43,970	1		sistant	21,966	41,347	26,712	-		ļ	n/a	00 = /=	
Pasquotank	47,348	66,288	53,514	1		sistant I	27,978	39,169	31,927		3	deputy II	24,103	33,745	
Pender	47,310	75,695	54,000	2		sistant II	30,496	48,794	30,496	ļ	1	deputy II	26,344	42,150	26,344
	44.444	50.000	14 444	1	as	sistant I	29,044	46,470	29,044		_	ļ	10.004	00.540	05.000
Perquimans	41,414	56,886	41,414	ļ		-!-44	n/a	45.700	00.744	ļ	1	deputy	18,204	33,546	25,032
Person	51,750	80,213	65,981	1		sistant	29,484	45,700	36,744	-	2	deputy	27,207	42,171 50.852	33,037
Pitt		-	47,420	1	as	sistant II	36,809	61,339	41,654		2	deputy IV	32,171 29,293	,	41,146
		-			-			-			2	deputy III		46,297	30,732
Polk	34,096	55,870	50,616				n/o				2	deputy II	26,671 24,231	42,155 39,705	26,671 31,018
POIK	34,090	33,670	50,010				n/a			-	1	deputy II deputy	part-time	39,703	\$13.38/hr
Randolph	54,330	83,658	73,198	1	20	sistant	33,342	51,355	48,445		5	deputy II	28,808	44,366	29,471
Richmond	48,547	50,892	41,719		as		n/a	31,333	40,445	+	3	deputy	21,860	31,844	28,769
Robeson	58,820	72,937	72,937	2	20	sistant II	31,873	39,522	38,885	-	1	deputy II	26,554	31,660	29,618
Robeson	30,020	12,931	12,931	2	as		31,073	39,322	30,003	-	3	deputy I	23,256	27,729	24,449
Rockingham	55,065	82,598	69,951	1	20	sistant II	32,498	48,747	33,858	 	2	deputy II	27,248	40,871	31,713
rtockingnam	00,000	02,000	00,001	 		sistant I	31,059	46,590	31,062	 	2	deputy I	23,857	35,786	23,859
Rowan	56,071	89,009	57,182	2		sistant	29,590	46,967	35,949	 	6	deputy	24,305	38,580	28,471
Rutherford	50,854	76,625	65,199	 			n/a	110,000	100,010	 	2	deputy II	25,363	38,216	29,440
	1,	1 2,2 2			_			-		 	1	deputy I	25,363	38,216	25,679
Sampson	46,536	69,804	58,464	2	as	sistant II	28,092	42,144	32,922	†	3	deputy	25,620	38,424	28,232
						sistant I	26,820	40,248	30,552	1		1-1	1		
Scotland	n/a			1	as	sistant	26,196	37,008	28,212		1	deputy	26,196	37,008	26,844
Stanly	44,458	71,185	50,753	1	as	sistant	28,937	43,405	30,198	1	3	deputy	23,110	34,664	24,264
Stokes		T													
Surry	48,444	82,524	62,280	1	as	sistant II	28,728	47,328	42,228		4	deputy II	23,544	37,872	30,831
				1	as	sistant I	26,508	43,188	vacant		2	deputy I	21,612	34,776	26,796
Swain															
Transylvania	50,752	76,128	61,471	1	as	sistant	32,214	48,301	34,643		2	deputy	25,233	37,849	28,260
Tyrrell			41,804	1	as	sistant			27,920				n/a		
Union	50,174	75,260	74,261	2	as	sistant III	35,165	52,747	45,347		2	deputy III	28,113	42,171	34,426
				1		sistant I	29,409	44,144	37,006		1	deputy I	24,617	36,926	24,617
Vance	43,044	68,856	44,400	1		sistant	27,720	44,340	29,796		2	deputy	23,244	37,188	26,304
Wake			124,291	1		sistant	75,000	82,000	75,000		28	deputy	25,500	43,100	31,168
Warren	43,521	69,840	48,275	1		sistant	24,234	38,889	vacant	-	1	deputy	21,982	35,273	21,982
Washington	36,216	52,368	47,472	1	as	sistant	23,148	33,504	26,856	-	ļ	ļ	n/a	1	
Watauga	n/a						n/a		ļ	-	3	deputy III	31,979	49,568	37,953
Wayne	1		57,400	2	as	sistant	26,425	41,214	35,539	ļ	2	deputy II	22,841	33,907	22,841
	1		1	-				1	ļ	-	3	deputy I	21,740	33,907	21,740
Wilkes	44,083	68,329	61,397	1		sistant	26,147	40,528	30,716		3	deputy	22,265	34,511	24,772
Wilson			75,636	1	as	sistant II	39,444	66,696	42,852	-	1	deputy IV	29,796	50,340	33,000
	10 ===	05.55	45 10-	-			ļ.,		-	-	2	deputy III	24,696	41,772	25,302
Yadkin	43,559	65,339	45,136	ļ			n/a	07.000	00.700		2.5	deputy	28,581	42,873	40,026
Yancey	43,255	64,666	61,038	1	as	sistant	25,290	37,809	26,789	-	1	deputy	25,290	37,809	29,215
								1			1	deputy	part-time		\$11.18/hr.

Rowan	6	61,866	98,209	77,957	n	ı/a			n/a			n/a		
Rutherford		n/a			n	ı/a	1		 41,688	62,814	31,328	30,941	46,621	31,328
Sampson	3	42,456	63,696	47,508	3 2	9,400	44,100	30,600	23,388	35,052	25,548	25,620	38,424	28,692
Scotland	13	47,004	66,420	54,504	1 3	4,308	48,480	39,792	 n/a			n/a		
Stanly		n/a			n	ı/a	1		 43,376	65,064	56,536	30,268	45,402	32,339
Stokes														
Surry	3	46,224	78,660	59,520	n	ı/a			n/a			n/a		
Swain														
Transylvania		50,752	76,128	65,669	3 3	2,214	48,301	35,204	n/a			n/a		
Tyrrell		n/a			n	ı/a					28,097	senior ce	nter supervi	sor
Union	3	59,922	89,884	71,623	n	ı/a			n/a			29,409	44,114	33,894
Vance		n/a			n	ı/a			 n/a			n/a		
Wake	1	71,600	121,900	84,950	n	ı/a			n/a			n/a		
Warren	7	39,476	63,348	51,724	n	ı/a			34,101	54,722	42,000	24,234	38,889	24,234
Washington		26,892	38,892	38,892	n	ı/a			23,148	33,504	33,324	n/a		
Natauga	10	49,663	76,977	64,752	n	ı/a			34,923	56,566	39,392	36,495	56,566	50,747
Nayne		n/a			n	ı/a			40,994	63,937	60,856	n/a		
Vilkes	14	42,347	65,638	53,651	1 4	2,347	65,638	37,432	n/a			n/a		
Wilson		n/a				ı/a			29,796	50,340	38,640	n/a		
Yadkin		n/a			n	ı/a			n/a			n/a		
Yancey	8	27,882	41,684	39,926	1 n	io data			n/a			n/a		

January 2014										NICIAN, AND N										
		Parks Main	tenance Su	pervisor		Park	s Maintena	ance Tec	hnician	Soil Cons	ervation Di	rector	S	oil (Conservati	on Technic		Transpor	tation Dire	ctor
County	No.	Min.	Max.	Avg.		_	Min.	Max.	Avg.	Min.	Max.	Avg.	_	_	Min.	Мах.	Avg.	Min.	Max.	Avg.
Alamance	1	\$36,561	\$58,498	\$55,440		4	28,075	44,921	32,039	\$39,926	\$63,879	\$63,396	2		\$29,228	\$46,941	\$32,232	n/a		
Alexander	ļ	n/a	ļ		↓	1	25,250	35,677	26,528	n/a					n/a	ļ	ļ	n/a		
Alleghany	ļ.	n/a	40.000	20.000		ļ	n/a	07.040	00.004	n/a					n/a	40.400	04.074	31,144	46,716	31,144
Anson	11_	28,173	43,668	30,926	┼	1	23,899	37,043	26,661	n/a			1		31,874 35,241	49,406	31,874	33,213	51,480	36,848
Ashe Avery	1	n/a 29,221	40,474	38,807	+	1	27,255 29,221	38,511 40,474	28,635 29,221	n/a n/a	-		2		34,185	49,797 47,672	39,134 37,652	39,991	55,769	39,991
Beaufort	┼	n/a	40,474	30,007	+	 '	n/a	40,474	29,221	n/a		-			32,966	46,152	35,374	n/a	33,709	39,991
Bertie	┼	n/a	 		+	-	n/a			n/a	+				30,331	47,012	33,833	n/a	+	+
Bladen	 	n/a	 	+	+	 	n/a	 		32,811	42,290	37,914			28,980	37,351	32,842	n/a	+	+
Brunswick	8	31,092	49.747	35.818	+	 	n/a			44,637	71,419	58,831	1		36,897	59,035	45,690	n/a	+	+
Buncombe	 	n/a	1	<u> </u>	+		n/a			n/a		+			n/a	<u> </u>	1	n/a		
Burke	1	28,219	43,740	33,529		3	21,057	32,638	22,766	32,666	50,633	50,468			n/a			n/a		1
Cabarrus	1	n/a	1		1	T	n/a			41,909	64,679	57,532			n/a	1		53,488	82,572	65,648
Caldwell		n/a					n/a			n/a					n/a			n/a		
Camden		n/a				1	31,964	47,946	33,562	n/a			1		30,442	45,663	31,500	n/a		
Carteret	1	27,300	45,160	32,406		6	20,320	34,809	22,526	n/a			1		14,144	52,235	32,644	59,000	66,032	59,000
Caswell	1	1		23,388	_		n/a			n/a			1				38,376			35,146
Catawba	 	n/a	ļ		∔	ļ	n/a			41,804	64,864	43,252			34,402	53,352	35,002	39,817	61,781	44,185
Chatham	11_	25,677	39,799	26,158	-	1	24,453		24,453	50,839	78,801	54,879			36,130	58,002	36,130	n/a	00.074	00.007
Cherokee	ļ.	n/a	40.004	04.750	+	4	17,971	26,083	22,818	n/a					n/a	50.054	00.000	38,669	63,271	39,037
Chowan	₽-	24,750 n/a	43,634	24,750	+	-	n/a n/a		-	n/a n/a	-	-			28,491 n/a	50,351	36,080	n/a		-
Clay	┼	n/a	 		+	 	n/a			n/a		+			30,018	46,866	30,018	n/a n/a	+	+
Columbus	-	n/a	+	-	+-	3	21,855	32,783	23,943	32,760	49,140	47,192	1		28,625	42,938	35,442	32,760	49,140	48,389
Craven	1	29,496	59,598	34,451	+	3	28,145	56,866	31,148	n/a	10,110	77,102			n/a	12,000	100,442	54,261	109,623	62,458
Cumberland	١̈	n/a	30,000	3.,.01	+-	Ť	n/a	30,000	,	n/a	+	++	1		38,734	65,189	44,328	44,353	74,645	58,128
Currituck	1	31,547	43,510	34,711	+	2	24,261	33,308	25,712	n/a		+		~~~	40,655	56,263	49,833	n/a	1 .,0 10	1-5,.20
Dare	1	42,306	67,890	63,500	+	6	23,830	38,128	32,504	34,939	55,901	36,686		_	n/a	1	1.5,500	27,607	44,010	41,200
Davidson	1	33,101	49,740	33,101	+	2	19,333	28,999	19,333	n/a	† · · · · · ·	1			n/a	†	++	46,498	66,442	47,398
Davie		n/a	T -	1			n/a	1		n/a			-	$\overline{}$	n/a			n/a	T	1
Duplin	T-	n/a	1	1	+-	2	part-time		11,102	41,424	73,564	43,097	4		31,395	60,349	39,893	44,839	79,628	58,005
Durham	1	n/a					n/a			62,791	108,096	91,157	1		40,261	69,307	55,403	n/a		
Edgecombe		n/a					n/a			n/a			3		28,015	48,549	34,880	n/a		
orsyth	3	37,398	60,756	42,286		8	20,820	33,820	22,245	n/a			1		32,230	52,373	45,635	n/a		
Franklin		n/a				2	25,356	38,039	29,338	n/a			2		33,405	50,106	40,975	n/a		
Gaston	1	29,356	45,504	34,949			n/a			n/a			2		34,530	53,524	39,439	50,981	79,024	64,583
Gates		ļ																		
Graham	 	ļ	<u> </u>	 	-	ļ										ļ. <u></u>	l			
Granville	1	34,686	61,186	42,000	-	1	23,479	41,417	24,953	n/a					27,164	47,916	47,916	n/a		
Greene	ļ	n/a	04.047		+	-	n/a	44.000	07.075	n/a	00.500	05.004			24,778	43,068	30,802	n/a	400.004	04.000
Guilford	11	55,322	94,047	55,981	+-	/	24,137	41,032	27,875	52,687	89,568	65,091	3		41,282	70,179	62,273	74,136	126,031	91,230
Halifax Harnett	┼	n/a n/a	 	 	┿	-	n/a 29,519	45,754	30,445	27,364 44,972	44,420 67,706	30,732 54,569	- 3		27,364 43,119	44,420 66,835	30,732 43,119	n/a 36,435	56,975	36,435
Haywood	 	n/a	 	-	+	2	part-time	45,754	\$10.00/hr	34,345	51,518	49,082			n/a	00,033	43,119	n/a	30,973	30,433
Henderson	1	31,762	49,275	36,521	+	4	25,106	38,958	28,942	49,608	76,908	70,261			29,767	46,496	40,775	n/a	+	+
Hertford	 	n/a	1.0,2.10	100,021	+-	i –	n/a	00,000	20,0 .2	n/a	7.0,000	7 0,20 1	1		33,288	51,597	43,504	n/a	+	+
Hoke	+	n/a	 	+	+	1	27,801	39,283	29,939	n/a					32,184	45,475	39,213	52,424	74,074	60,796
Hyde	 	n/a	 		+-	i –	n/a	1,		30,234	44,631	40,745	-+		n/a	1.0,	100,000	n/a	1.1,4.1	100,000
Iredell	1	31,137	48,294	43,060	\top	5	28,459	44,140	35,507	n/a			_		n/a		1	48,820	75,720	60,197
Jackson	1	35,129	68,877	41,983		3	22,645	44,399	22,645	38,730	75,973	50,101	1		31,863	62,474	31,863	42,700	83,721	52,051
Johnston	1	n/a			1		n/a			n/a					n/a					
Jones	1	n/a			1		n/a			n/a					n/a			n/a		
Lee	1	33,174	46,444	41,968			n/a			n/a			1		34,700	48,580	40,680	37,966	53,152	39,770
_enoir		n/a					n/a			27,964	49,346	44,705	1		27,964	49,346	34,923	38,571	68,062	54,499
Lincoln	1	35,672	54,413	38,126	1_	3	24,024		25,126	45,656	69,659	50,918	1		30,763	46,925	31,533	35,672	54,413	36,566
McDowell	1	24,684	36,270	26,262	↓	1	23,484	34,516	24,078	n/a			1		27,258	40,076	27,258	33,258	48,878	33,258
Macon	<u> </u>	_	ļ		4								_			ļ				
Madison	↓	n/a	ļ		+		n/a	ļ			54.000	44,729			04.000	04.050	38,885			
Martin	10	n/a	07.070	40.700	+	-	n/a	40.000	00.000	32,507	51,968	47,079			21,863	34,953	25,839	n/a	00.004	70.400
Mecklenburg Mitchell	12	38,498 n/a	67,372	46,780	+	39	23,083 n/a	40,396	30,862	n/a n/a	+	·	-+		n/a n/a	 	+	55,361	96,881	70,168
Montgomery	┼	n/a	 		+		n/a	 		25,404	40,728	29,340		-	n/a	ļ	+		+	+
Moore	┼	n/a	 		+	1	part-time		12,300	39,009	63,082	48,750			35,383	57,217	vacant	39,009	68,082	46,244
Nash	\vdash	n/a	†	+	+-	ļ.	25,174	40,278	27,226	38,869	62,190	46,997	3		33,915	54,264	44,380	n/a	- 5,552	+
New Hanover	6	42,453	65,083	45,510	+	<u> </u>	n/a	1	·	n/a	1	.,,	-1		n/a	† · · · · ·	1	n/a	-	1
Northampton	T	n/a	1	1	1	T-	n/a			n/a			1		34,830	61,461	36,591	n/a	1	1
Onslow	1	34,651	55,441	34,651	1		n/a			n/a	1	T	1		38,977	62,364	43,362	n/a	1	1
Orange	1	39,387	64,539	49,047	I^-	4	32,327	52,970	43,165	n/a			3		45,677	74,846	64,036	n/a		
Pamlico	1	22,405	42,174	27,191	\Box	1	21,534	40,145	23,511	n/a			1		22,405	42,174	29,176	n/a		
Pasquotank		n/a					n/a			n/a					n/a			n/a		
Pender	<u> </u>	n/a				1	42,911	68,658	46,163	n/a			$_{\perp}\Gamma$		n/a	L		n/a		
Perquimans	1	17,159	28,128	20,479	1	ļ	n/a	1		n/a	ļ	1	1		20,860	38,279	27,204	n/a		
Person	1	44,065	68,301	46,268	+-	1	29,484	45,700	31,236	n/a		1			n/a	<u> </u>	I	n/a	4	
Pitt	1	n/a	50.07	1	-		n/a	44.00-	00 455	46,815	73,990	52,031	2		35,337	64,281	38,005	49,060	77,542	53,884
Polk	17	30,925	50,674	vacant	+	2	25,442	41,690	30,157	25,442	41,690	30,243			part-time	54.055	29,502	32,472	53,209	41,567
Randolph	+	n/a	-	-	+-	-	n/a	1		n/a	1	+	1		33,342 24,030	51,355	33,843 24,030	n/a 28,996	42,200	35,799
Richmond Robeson	1	n/a 35,043	43,453	42,052	+	2	n/a 23,947	29,694	24,906	n/a n/a	+	+			33,457	34,960 41,488	34,796	55,650	69,006	
Rockingham	+	35,043 n/a	+3,453	42,002	+	1	23,947 n/a	29,094	∠4,500	n/a 46,180	69,272	57,743	11		33,457	50,954	34,796	55,650 n/a	09,000	62,327
Rowan	1	34,293	54,437	52,344	+-	4	23,143	40,528	28,525	n/a	00,212	51,175		\dashv	55,510	30,334	36,720	46,058	73,114	48,140
Rutherford	 	n/a	57,757	02,077	+	f	n/a	10,020	_0,020	34,173	51,490	37,278	1	-	28,014	42,209	28,363	62,038	93,474	64,394
Sampson	1-	29,400	44,100	31,356	+	+	n/a	+	 	32,244	48,348	45,768	2		29,400	44,100	30,144	28,092	42,144	30,696
Scotland	1	41,076	58,032	47,628		<u> </u>	n/a	1		n/a	.5,540	.5,700	1		37,536	53,040	38,472	27,396	38,712	28,788
Stanly	ا	n/a	1,002	+,020	+	+	n/a	 		n/a	+	+			30,268	45,402	39,999	41,470	62,202	57,113
Stokes	1	1	1	1	1	 		!		1.20	t	+		-	,00	1.2,.02	1,500	1,.,.	,	1
Surry	1	24,492	39,588	30,600	+	 	n/a	 	 	35,532	59,520	44,172			28,728	47,328	31,944	n/a	+	+
Swain	1	1	1	1	1	1					1 ,		-1	\neg		1	1	1	1	1
ransylvania	1	n/a	T	1	1	1	21,801	32,701	32,701	n/a	T	T	1	\neg	43,846	65,769	50,659	n/a	1	1
	1	n/a		1	1	T	n/a			n/a	1	1	1				26,856	n/a		
-			+	+	+	2		44,114	30,922	36,762	55,142	36,762				+	+		89,884	66,654
Tyrrell	1	35,165	52,747	42,228	1	2	29,409	44,114	30,322	30,702	33,142	30,702	- 1		n/a	1	1	59,922	09,004	100,004
Tyrrell Union Vance	1	35,165 n/a	52,747	42,228	-	2	29,409 n/a	44,114	30,322	n/a	55,142	30,702	1		n/a 30264	48432	31776	59,922 n/a	09,004	00,004
Tyrrell Jnion	5		66,750	52,498	+	38		31,400	19,753		90,100	68,562	1			48432 72,200	31776 55,771		09,004	00,004

-	4	Parks Ma	intenance S	Supervisor	Pa	ks Mainte	nance Te	chnician	Soil Con	servation D	irector	Soil	Conserva	tion Techni	cian	Transpo	rtation Dire	ctor
County	No.	Min.	Max.	Avg.	No	Min.	Max.	Avg.	Min.	Max.	Avg.	No.	Min.	Max.	Avg.	Min.	Max.	Avg.
Nashington		n/a				n/a			n/a				n/a			n/a		
Vatauga		n/a			TT	n/a			n/a			1	31,979	49,568	37,514	n/a		
Vayne		n/a				n/a			37,183	57,992	48,787	2	29,134	45,439	32,158	52,320	81,601	65,340
Vilkes	1	n/a			5	23,178	35,926	25,702	39,077	60,569	46,874		n/a			n/a		
Vilson		n/a				n/a			29,796	50,340	39,036		n/a			n/a		
/adkin	1	n/a			2	23,688	35,532	25,293	41,568	62,352	44,617	2	32,897	49,346	33,676	n/a		
Yancey	1	n/a				n/a		1	n/a				n/a					

				patrol commander	1	42,665	71,108	45,936	1							
Oamdan	57.400	00.405		investigations commander chief	1	42,665 49,587	71,108 74,380	49,321 49,587	and Descriptions					42	:-	1
Camden	57,403	86,105		captain	+-	42,835	64,252	vacant	see Pasquotank		 		 	42	paid	yes
				lieutenant sergeant	-	40,795 37,002	61,193 58,584	43,446 38,884			-	-	-			-
				detective/investigator		37,002	55,504	35,623								
Carteret	69,174	110,679	77,386	deputy chief	2	31,964 53,236	52,861 91,710	34,883 62,265	detention admin.	1	42,500	63,008	42,500	40	comp time	yes
Ourteret	05,174	110,075	77,000	major	1	65,000	76,006	65,000	detention shift supvr.	4	30,611	49,842	31,545	10	comp time	700
	-			captain detective/investigator	8	41,983 40,119	69,203 60,124	43,252 42,368	detention admin officer detention asst admin	1	35,056 33,708	54,742 47,544	35,056 33,708			┼
				lieutenant	5	29,747	57,369	39,460	detention officer corporal	4	27,730	45,160	28,017			
	-			sergeant	6 19	33,350	52,234 47,544	34,622 32,432	detention officer	20	23,418	40,849	26,143			
				investigator	1	42,630	60,124	42,630								1
Caswell	-		53,440	captain lieutenant	3	ļ		43,740 39,732	detention supervisor detention corporal	3	┼	 	29,868	43	paid	yes
				sergeant	6	ļ		35,936	detention officer	9	ļ	ļ	26,808			1
	+			corporal	6 10			31,808 29,897		-	+	 	 			+
				investigator	4			23,328			1					
Catawba	86,931	134,869	107,100	major major	1	58,834	91,284	72,710	detention admin.	1	50,815	78,845	56,961	42	paid	yes
				captain	2	50,815	78,845	54,949	detention shift supvr.	4	36,115	56,024	37,995			
				lieutenant sergeant	14	46,087 41,804	71,513 64,864	48,417 44,080	detention officer	36	31,198	48,400	32,417			+
				detective/investigator	6	41,804	64,864	43,969								\vdash
				corporal patrol shift supvr.	4	36,115 46,087	56,024 71,513	40,897 49,932			\pm	\pm	_	<u></u>		\pm
				investigator	6 82	37,915 34,402	58,834	40,953								
Chatham	86,953	134,776	95,288	deputy chief	1	68,130	53,352 105,602	38,039 68,130	detention shift supvr.	4	39,834	61,743	40,466	44	paid	yes
				investigations commander	1	48,419 56,051	75,049 86,880	50,357 61,425	detention supervisor detention officer dual cert.	4	39,834 34,410	61,743 53,335	40,623 34,410			\vdash
	 			captain	4	56,051	86,880	58,109	detention officer dual cert.	12	32,772	50,796	33,236	 	<u> </u>	+
				lieutenant	8 16	48,419 43,917	75,049 68,072	41,157 45,173								
	+			sergeant detective/investigator	14	41,826	75,049	43,689			+	 	 			+
				patrol shift supvr.	4	43,917	68,072	45,693								
	+			corporal deputy	40	37,936 34,410	58,801 53,335	38,481 34,903	-	+	┼	 	 			+
Cherokee			62,200	chief	1 2	38,669 35,776	63,271	50,275	detention admin.	1	37,200	60,512		40	both	yes
	 			lieutenant sergeant	3	33,039	57,883 52,903	40,212 40,384	detention shift supvr.	17	28,408 26,426	44,360 40,926	29,732 27,936	 		
				corporal	3	30,587	48,317	31,341			ļ		1			1
	+			detective/investigator deputy	10	33,039 29,454	52,903 46,292	38,273 31,420		+	+	 	+			+
Chowan			83,002	chief	1	36,080	63,979	60,983	detention admin.	1	34,411	60,983	37,835	40	paid	yes
	-			lieutenant sergeant	2	32,822 32,822	58,127 58,127	48,002 36,958	detention captain detention sergeant	2	31306 25,937	55,405 45,414	36,080 30,656			+
				detective/investigator	1	32,822	58,127	37,835	jailer	5	25,937	45,414	30,656			
	 			DARE officer deputy	7	31,306 31,306	58,127 58,127	34,438 32,875			┼	 	 			+
Clay	ļ		47,677	patrol commander	1			49,636	detention admin.	1	ļ	<u> </u>	36,779	42.5	paid	yes
	-			detective/investigator corporal	1	-		35,085 40,726	detention officer	17	 		28,790	-		+
				DARE officer	1			30,463			ļ		ļ			
Cleveland	63,492	99,126	94,596	deputy major	1	52,650	82,188	30,307 74,838	detention admin.	1	43,650	68,136	57,828	42	comp time	yes
				investigations commander	1	43,650	66,136	60,588	detention shift supvr.	13	30,018	46,866	34,560			1
	-			patrol commander patrol shift supvr.	4	43,650 36,198	68,136 56,490	60,588 42,654	detention officer	46	28,656	44,724	32,958			+
				lieutenant	7	36,198	56,490	41,685			 	<u> </u>	1			
	+			sergeant detective/investigator	12 6	32,258 30,858	5,146 48,132	37,194 36,198		-	+	 	 	 		+
	-			DARE officer	2	30,018	46,806	38,850			1	ļ	ļ			
Columbus	59,011	84,302	70,245	deputy 5 chief	51 1	43,650 44,888	68,136 67,323	60,555 54,725	detention admin.	1	39,217	58,826	41,178	40.25	paid	yes
				captain	3	39,217	58,826	45,998	operation manager	1	34267	51401	38500			
	1			lieutenant master sergeant	5	34,267 31,319	51,401 46,979	38,494 35,322	squad leader senior detention officer	4	26,729 25,012	54,175 37,518	29,926 26,888			+
				sergeant detective/investigator	7	28,625	42,938 42,938	27,922 31,527	detention officer	28	23,912	35,686	28,071			
	_			detective/investigator deputy	9 38	28,625 26,163	42,938 39,245	31,52 <i>7</i> 27,776			<u> </u>	\perp	<u> </u>			\pm
Craves	-		no dota	DARE officer	1	31,319 49,405	46,979 99,811	37,211	iailer II	6	30.044	62 450	34 100	40	comp tire -	vec
Craven	1		no data	captain	4	47,139	99,811	83,746 68,412	jailer II jailer I	34	30,914 26,853	62,459 54,261	34,162 27,843	140	comp time	yes
				lieutenant	8	40,958 25,581	82,747	56,087			 	ļ	Ţ			I
				sergeant corporal	4	33,951	71,890 68,599	38,478 37,190			L	L	L			$_{\perp}$
	-			investigator	7	35,581	71,890 7,180	38,830 38,507			-					1
	1			detective/investigator zone deputy	4	35,581 33,615	67,919	36,652			1					+
	-			DARE officer	2	35,581	71,890	37,114			Ţ	ļ	Ţ			I
	1			deputy transport patrol commander sgt.	23	32,395 32,395	65,465 65,454	36,969 31,348			1	-	-	<u> </u>		+
Cumberland	96,046	161,646	161,482	chief	1	76,454	128,672	85,645	detention admin.	1	66,713	112,278	81,232	42.5	paid	yes
	+			major captain	4	66,713 58,218	112,278 97,981	79,568 79,032	detention shift supvr. detention sergeant	25	46,394 38,734	78,081 65,189	61,156 46,160	-		+
	1			lieutenant	18	53,181	89,504	66,180	detention corporal	36	35,348	59,490	39,926			
	1			sergeant corporal	51 30	44,353 38,734	74,646 65,189	55,213 46,803	detention officer	110	32,247	54,272	32,893	-		+
	1			detective/investigator	40	40,524	68,202	46,648			†	 	1			†
	 			deputy patrol shift supvr.	146 4	35,348 53,181	59,490 89,504	40,334 65,478		-	 	 	 			
	1			patrol commander	1	66,713	112,278	49,500	1		1					
Currituck	1		81,304	investigations commander chief	1	66,713 50,153	112,278 69,563	79,939 65,575	detention admin.	1	44,298	61,365	55,638	42	paid	yes
	<u> </u>			captain	1	47,941	66,465	66,309	detention shift supvr.	1	38,833		45,249	† 	<u> </u>	<u> </u>

				lieutenant	1	46,118	63,913	56,984	detention sergeant	6	33,370	46 062	39,103			
	<u> </u>			sergeant	10	42,477	58,814	45,083	intake officer	4	29,724	40,957	32,857			+
	ļ			detective/investigator deputy	3 45	38,833 35,190	53,711 53,711	45,083 42,754	detention officer	18	27,904	38,409	29,511			
Dare	67,157	110,809	93,433	chief	1	56,313	92,917	78,834	detention admin.	1	45,189	74,563	61,800	40	paid	no
	-			major	1	45,189	74,563 74,563	72,370	detention asst. admin.	1	43,244	71,352	60,881			
	 		-	captain lieutenant	4	45,189 43,244	71,352	61,800 57,384	detention shift leader detention asst. shift leader	4	37,896 33,206	62,562 54,792	43,551 37,924	 		+
				sergeant	6	37,896	62,526	44,878	detention officer	35	30,409	50,174	35,679			
	 			corporal deputy	6 27	34,701 31,779	57,258 52,433	44,878 40,436		+		ļ		ļ		┼
				investigator	10	34,701	57,258	44,800								
Davidson	-		86,956	DARE officer chief	2	34,701 56,531	57,258 84,796	43,257 69,810	detention captain	1	44,294	66,442	51,078	45	no	yes
				major	2	53,839	80,758	59,288	detention lieutenant	4	40,256	60,386	40,256			Ť
	-			captain lieutenant	14	48,822 42,214	73,233 63,323	53,722 46,196	detention officer II	13	33,101	49,740 49,740	35,776 34,883	ļ		-
	 			sergeant	16	38,300	57,449	43,157	determent officer i		01,000	13,140	04,000			+
				detective/investigator	11 28	36,464 34,751	54,696 52,126	38,941 40,022			ļ		-			Ι
	+			corporal deputy II	29	33,101	49,740	36,794		-	 		 			+
D	57.054	00.000	74.000	deputy I	29	33,101	49,740	36,794			44.000	00.000	50.400	40		
Davie	57,351	88,939	74,609	chief captain	3	49,542 44,936	76,829 69,686	57,221 52,342	detention admin. detention officer II	4	44,936 31,935	69,686 49,525	52,408 35,865	40	paid	yes
				lieutenant	8	38,817	60,198	43,189	detention officer I	15	28,966	44,921	33,089			
	 			detective/investigator sergeant	9	33,532 33,532	52,001 52,001	38,152 36,158	-		├		 	 		+
	1			DARE officer	1	31,935	49,525	38,556								
	+			corporal deputy	5	31,935 28,966	49,525 44,921	35,946 31,519						-		+
Duplin	59,165	105,068	78,068	captain	3	44,839	79,628	56,125	detention admin.	1	32,663	58,005		42	paid	yes
				lieutenant	9	39,818 35,355	70,706	43,343	detention shift supvr.	4	27,878	49,508 55,753	28,436	-		-
	 			sergeant detective/investigator	5	35,355	62,786 60,349	36,158 33,317	jail sergeant jailer I	10	31,395 24,753	55,753 43,961	33,982 25,250	 	 	+
Durbon			120.000	deputy	25	29,005	55,753	31,022	detention = d==i=	1				42	noid	1000
Durham	 		128,903	chief major	2	62,791 54,143	108,096 93,210	90,012 86,654	detention admin. detention shift supvr.	6	59,763 44,439	102,888 76,502	90,070 64,131	42	paid	yes
				captain	6	51,534	88,718	75,395	detention staff sergeant	10	40,261	69,307	54,849			1
	-			lieutenant sergeant	12 16	46,687 40,261	80,374 69,307	67,272 59,284	detention sergeant detention officer II	29 25	38,319 33,043	65,968 56,885	51,940 54,417	ļ		
				corporal	15	36,472	62,791	52,619	detention officer I	109	29,933	51,534	36,111			
	-			deputy DARE officer	106	33,043	56,885 56,885	42,174 37,625				ļ		 		
Edgecombe	55,306	86,259	91,000	chief	1	47,656	74,326	48,847	detention admin.	1	38,117	59,450	38,117	40	paid	yes
				lieutenant	5 14	44,237 38,689	68,994 60,342	45,343 40,904	detention lieutenant	6	35,383 32,359	55,185 50,469	37,731 32,884			-
	 		 	sergeant detective/investigator	6	35,914	56,013	36,470	detention sergeant detention corporal	6	30,037	46,849	30,037	 		+
				corporal	5	33,337	51,996	34,862	detention officer	33	27,065	42,212	27,065			
Forsyth	99,182	161,170	122,824	deputy	20	30,488 75,715	47,551 123,037	31,453 95,139	detention admin.	1	67,780	110,143	76,461	no data	paid	ves
				major	1	64,129	104,209	75,400	detention shift supv.	20	46,955	76,302	54,490			
	-			captain lieutenant	5 12	56,742 51,722	92,206 84,048	69,601 62,776	detention officer	174	32,486	52,789	35,931	 	 	┼
				sergeant	24	46,955	76,302	53,630			ļ					
	ļ			corporal detective/investigator	24 18	39,053 36,518	63,462 59,342	45,369 40,567		-	ļ		ļ	ļ		
	 		1	deputy	112	32,485	52,789	34,830			 		 			
Franklin	66,524	99,788	79,211	chief	1 2	46,069 44,001	69,103 66,001	57,441 49,645	detention admin.	1	38,339 31,904	57,507 47,857	43,260 34,103	42	paid	yes
	+		-	captain lieutenant	1	42,026	63,040	49,623	detention shift supvr. detention officer	21	29,105	43,662	31,633			+
	ļ			sergeant	1	40,139	60,210	51,674			ļ					1
	 		 	investigator patrol shift supvr.	6	36,617 36,617	54,926 54,926	42,331 42,311		+	 	 	ļ	 		+
				deputy	34	33,405	50,106	36,113								
Gaston	77,752	120,521	105,255	chief major	1 2	68,283 59,967	105,842 92,952	79,978 74,085	detention officer	70	33,427	51,815	33,604	43	no	yes
				captain	10	50,981	79,024	59,416	1							
	+			sergeant detective/investigator	22 31	40,617 35,670	62,958 55,290	47,056 40,877		-	ļ		-	-		+
				deputy	85	33,427	51,815	37,601		<u> </u>						\pm
	-			DARE officer	38	38,063	59,000	47,009 57,304								-
	+	 	 	patrol shift supvr. investigations commander	20 6	44,772 59,967	69,399 92,952	57,394 66,820	 	-	 	 	 	 	 	+
Gates																
Graham Granville	56,489	99,644	90,140	chief	1	42,166	74,379	59,802	detention admin.	1	36,430	64,263	56,057	no data	paid	ves
		,		lieutenant	3	38,246	67,466	57,342	detention shift supvr.	1	31,470	55,514	46,733		F	7
	 	ļ	 	sergeant detective/investigator	9	33,036 33,036	58,274 58,274	48,627 45,435	relief sergeant shift sergeant	4	27,164 28,535	47,916 50,334	30,847 35,552	 	 	+
				corporal	9	31,470	55,514	39,677	transportation officer	1	29,963	52,854	36,423			<u> </u>
	 			investigator	5 19	29,963 29,963	52,854 52,854	38,138 35,535	detention officer	13	25,890	45,668	29,452			
Greene	+		54,000	deputy major	1	33,065	46,129	39,596	detention admin.	1	31,523	43,968	27,523	40	no data	yes
	-			captain	1	31,523	43,968	32,972	jailer	17	21,465	36,253	21,940			
	+		 	lieutenant sergeant	1	30,020 2,607	41,863 39,888	30,020 31,299	 	+	 	 	 	-	 	+
0.16	1,0:0:=		110.55	deputy	11	26,008	43,968	27,523	data-re-	1.	0	100.0	00 ==	10.10		1
Guilford	104,317	177,339	142,000	chief major	1 2	81,735 70,606	138,950 120,030	111,769 90,696	detention admin. detention shift supvr.	25	64,042 52,687	108,871 89,568	83,751 57,701	40-42	paid	yes
				captain	9	64,042	108,871	80,597	detention corporal	25	45,513	89,568	51,615			
				lieutenant	10 24	55,322 52,687	94,047 89,568	68,762 61,870	detention officer II detention officer I	4 272	39,316	66,837	50,030			-
	+			sergeant investigations commander	7	52,687	89,568	58,300	paetermon officer I	1212	33,963	57,737	40,387	 	 	+
	1			DARE officer	14	39,316	66,837	53,125		 						1
	+		 	detective/investigator corporal	19 60	39,316 39,316	77,372 66,837	48,042 47,553		+	+					+
	+			deputy	142	33,963	57,737	38,511			İ					
		+				IEE OCO	90,844	62,582	L. Laborton at Common and and the	14	144 504	67,425	54,588	icc		lves
Halifax	58,813	95,473	73,550	chief major	1 2	55,962 53,250	86,422	55,250	detention admin.			50,042	39,033	55	comp or pay	1,00

	ļ			lieutenant	8	35,783	58,088	37,850	jail supervisor	1	29333	47617	33212			1
				sergeant investigator	5	34,049 34,049	55,271 55,271	38,250 34,500	jailer/matron	14	26,559	43,112	27,225			-
				patrol shift supvr.	8	30,827	50,042	38,500	1		1		1			
larnett			90,043	deputy major	19	27,911 60,378	45,308 89,740	30,250 69,475	detention admin.	1	48,923	75,831	61,793	36	paid	yes
			00,010	captain	1	51,027	79,093	56,702	detention shift supvr.	4	34,933	54,147	40,816		paid	100
	-			lieutenant sergeant	6 12	48,923 43,119	75,831 66,835	57,375 50,458	detention officer III detention officer II	21	29,519 29,519	45,754 45,754	35,504 31,013			-
	 			corporal	8	41,341	64,078	44,761	detention officer I	12	29,519	45,754	29,519			+-
				detective/investigator	23	41,341	64,078	43,724								1
			 	patrol shift supvr.	65 8	34,933 43,119	54,147 66,835	39,334 51,743	-	+			 			+
				investigator	23	41,341	64,078	44,781								
	ļ			D.A.R.E. officer patrol commander	1	34,933 53,221	54,147 82,493	40,372 58,529	-	-	├					+
				investigations commander	2	48,923	75,831	58,707			 		 			+
laywood	55,739	83,607	75,771	chief	1	40,959 37,505	61,437 56,259	55,172 47,248	detention admisistrator	1	32866 27,309	49299 40,964	40602 35,934	42.5	paid	yes
				captain lieutenant	5	34,345	51,518	41,342	detention sergeant detention officer	20	25,008	37,512	27,439			+-
				sergeant	4	31,450	47,177	37,035								
				corporal detective/investigator	9	26,133 32,866	39,198 49,299	30,880 37,018								+
				deputy	26	28,539	42,808	32,204								
lenderson			no data	chief	1	59,683	92,527	83,640	detention admin.	1	49,918	77,389	73,394	42	paid	yes
	-		 	major captain	1	55,401 49,180	85,889 76,245	64,575 76,245	shift sergeant detention officersr.	0	37,731 34,050	58,510 52,790	50,017			+
				investigations commander	1	49,180	76,245	65,553	detention officer	4	33,051	51,251	33,046			T
	 		 	patrol commander lieutenant	6	49,180 43,077	76,245 66,768	69,923 60,152	detention officer provisional detention ofice trainee	14	32,094 31,637	49,754 49,046	32,567 32,027			+
				sergeant	5	40,019	62,026	50,524	John College Hallies	Ĭ	5.,001	.5,040	02,021			士
				patrol shift supvr.	4	40,019	62,026	53,790					-			\perp
	 		 	corporal deputy II	14 20	37,190 34,050	57,637 52,790	43,392 34,343	 	-	 		+	 	 	+-
Hertford	72,663	112,628	89,908	chief	1	40,461	62,716	50,301	chief jailer	2	33,288	51,597		42	paid	yes
	ļ		 	captain lieutenant	3	36,700 34,952	56,886 54,176	42,741 38,133	detention lieutenant detention sergeant	6	28,756 26,083	44,570 40,428	34,565 27,167	ļ		+
				sergeant	4	31,702	49,140	33,539	detention officer	18	23,657	36,669	24,627			士
				detective/investigator	3	31,702	49,140	35,961								F
loke	85,393	120,658	94,258	deputy	1	28,756 60,687	44,570 85,749	52,170 66,987	detention administrator	1	47,550	67,187	47,550	43	paid	yes
		,	- 1,2-0	major	2	55,045	77,777	60,759	lieutenant	1	33,793	47,748	33,793		, , , , , , , , , , , , , , , , , , ,	7
	ļ			captain	2	41,075 39,119	58,039 55,275	44,247 41,814	sergeant	1	30,651 29,192	43,309 41,247	21,417 30,669			+-
	 			lieutenant sergeant	10	33,793	47,748	30,505	corporal jailer	36	27,801	39,283	28,545			+
				corporal	9	32,184	45,475	29,992								
				detective/investigator deputy	29	35,483 30,651	50,136 43,309	22,109	-		├					+
lyde			67,139	chief	1	38,924	57,458	40,495	detention admin	1	34,304	50,640	41,637	42.75	paid	yes
				sergeant	2	34,304	50,640	42,947								
				corporal deputy	9	31,533 30,234	46,549 44,631	39,178 34,584								-
redell	66,883	103,737	101,688	chief	1	61,130	94,813	81,637	shift supervisor	4	40,782	63,253		42	paid	yes
				major captain	2	53,415 48,820	82,846 75,720	66,543 59,852	detention officer	27	31,137	48,294	32,282			-
				lieutenant	20	44,620	69,207	53,961	1	 	 	 	 			+
				detective/investigator	24	38,989	60,472	42,718								
				sergeant DARE officer	12	38,989	60,472 55,270	42,718 39,666	-		┼		 			+
				deputy	40	32,570	55,270	35,988								
lackson	63,087	123,693	107,683	chief	1	48,590	84,597	72,203	detention admin detention lieutenant	chief deputy chief	20.250	62.420	40.000	40	paid	yes
	 			major lieutenant	6	46,277 39,976	80,569 69,598	57,539 54,967	detention sergeant	4	36,259 31,322	63,128 54,532	48,800 34,727			+
				sergeant	9	36,259	63,128	45,407	detention officer	16		49,462	29,850			
				corporal detective/investigator	5	32,888 32,888	57,259 57,259	38,606 38,606	 	 	-		-			+
				deputy	17	29,830	51,935	31,907			\perp					\pm
lohnoto-	69.000	101 220	107.040	DARE officer	1	36,259	63,128	43,333	detention admi-	1	E0.000	06 161	20.420	40	noid	
ohnston	68,080	121,336	107,846	chief captain	6	54,630 45,811	97,366 81,651	71,817 57,173	detention admin. detention officer II	22	50,026 29,498	86,161 45,270	29,439 33,564	170	paid	yes
				lieutenant	10	40,144	71,551	50,274	detention officer I	18	28,231	43,751	29,439			\perp
				sergeant detective/investigator	22	35,760 36,760	56,972 56,972	43,155 43,155	 	-	 					+-
				deputy	61	33,662	52,175	38,292								\pm
ones	50,813	64,616	61,565	major	1	42,252	55,327	48,919	detention admin.	1	30,481	38,383		no data	paid	yes
			 	captain lieutenant	1	38,383 35,023	48,393 43,919	40,250 35,023	electronic house arrest jailer jailer	8	26,556 25,615	33,463 31,918	26,356 25,615			+
				sergeant	2	33,463	42,252	33,463								\perp
			 	detective/investigator deputy	3	23,463 29,056	42,252 36,649	33,463 29,056	-	-	ļ	ļ	 			+-
				DARE officer	1	29,056	36,649	29,056								1
ee			94,159	chief	1	56,908	79,672	68,790	detention admin.	1	45,447	63,626		43	paid	yes
				captain major	3	47,539 47,539	66,554 66,554	55,350 57,222	detention shift supvr. detention officer	20	33,174 31,715	46,444 44,401	39,223 33,634			-
				lieutenant	4	41,538	58,153	44,400		<u> </u>	1		1.,507			\pm
				sergeant	11	39,712	55,596	41,115					1			\vdash
	 		 	patrol shift supvr. detective/investigator	5	41,538 39,712	58,153 55,596	45,043 41,374	+	+	 	 	+	 		+-
				deputy	26	34,700	48,580	35,933								\perp
enoir	58,311	102,896	82,677	major	2	36,840	65,007 56,639	45,848 34 565	detention admin.	1		65,007 47 131	50,784	40	paid	yes
	 		 	investigator lieutenant	7	32,097 33,606	56,639 59,301	34,565 45,195	detention officer II	57	26,709	47,131	27,377	 		+-
				detective/investigator	3	32,097	56,639	38,154			1					#
			ļĪ	sergeant	9	30,656 27,964	54,096 49,346	33,839 30,114	-	-	ļ	 	ļ			+
incoln	74,818	114,130	86,645	deputy major	1	68,402	93,683	66,141	detention admin.	1	41,371	57,158	50,444	43	paid	yes
				lieutenant	6	41,371	57,158	50,994	asst. detention admin.	1	39,374	60,070	42,417			T
		1	1 1	sergeant	6	39,374	60,070	42,879	sergeant	4		54,413	37,017	L	1	
	ļ			corporal	15	35,672	54,413	33,176	senior detention officer	14	30,763	46,925	32,310	1		

	-			investigator	19 67	32,302 30,763	49,296 46,925	39,232 30,433		-	ļ	ļ				ļ
McDowell	57,456	84,428	62,676	deputy chief	1	49,500	72,746	59,640	jail sergeant	1	30,890	45,376	30,870	48	paid	yes
	1			detective/investigator	7	33,258	48,878	33,258	jailer III	1	34,950	51,367	34,950			1
				captain lieutenant	5	40,566 36,738	59,628 53,986	43,814 36,738	jailer II jailer I	6	28,650 27,258	42,106 40,076	28,650 27,258		+	-
				patrol commander	1	40,566	59,628	40,566	1							
Macon	 			deputy	28	28,650	42,106	29,736			 	 				+
Madison			61,004	chief	1			52,520	detention admin.	1				42	paid	yes
	 			captain detective/investigator	3			49,440 41,353	detention officer III detention officer II	6	ļ	ļ	29,593	ļ		╁
				sergeant	4	1		34,426	detention officer I	3			25,116			+
				deputy	9			34,194								
Martin	52,723	84,284	64,237	chief lieutenant	2	38,763 35,486	61,965 56,730	47,229 39,170	n/a	-		-		42.75	paid	yes
	1			sergeant	4	31,098	49,711	35,952								1
				corporal	6	29,747 32,507	47,555	31,191								
	 			detective/investigator deputy	15	28,478	51,968 45,526	32,507 30,484				 	 			+
Mecklenburg	127,600	223,300	169,596	chief deputy sheriff	1	96,800	169,400	134,323	detention admin.	1	96,800	169,400	134,323	40-43	paid	yes
	-			major captain	5 17	68,862 61,142	120,508 106,999	103,999 89,636	detention captain detention sergeant	18	61,142 49,098	106,999 85,821	91,537 67,181			┼
	 			sergeant	26	49,098	85,921	68,941	detention officer	550	33,387	58,428	43,343	 		+
									detention officer trainee	23	33,387	58,428	35,517			
Mitchell	no data			chief captain	1	44,033 37,640	62,905 53,772	42,607 37,125	n/a	+		 		36	no	yes
				lieutenant	2	34,801	49,715	33,622								
	-			detective/investigator	4	34,801 30,938	49,715 44,198	34,160 31,701		-		ļ				1
Montgomery			63,000	deputy chief	1	35,148	56,316	45,000	detention admin.	1	32,292	57,792	35,000	42	paid	yes
	1			major	1	32,292	51,792	38,695	detention shift supvr.	1	21,540	36,300	24,402		İ	1
	+			captain	1	29,748 27,468	47,646 44,088	41,765 31,235	lieutenant sergeant	3	26,630 23,529	44,088 39,264	27,277		+	+
				sergeant	1	27,468	44,088	32,780	jailer II	1	20,020	30,204	24,710			\pm
				detective/investigator	4	29,748	47,676	30,473	jailer I	13			22,956			
	+			DARE officer deputy	18	26,094	40,728 42,408	33,576 29,156	-	+			+		-	+
Moore	70,000	118,635	107,500	chief	1	57,634	93,199	80,000	detention admin.	1	54,890	88,762		40	paid	yes
	ļ			major	1	54,890 47,416	88,762 76,676	70,055 66,509	detention shift supvr.	6 27	32,093 29,110	51,897 47,074	37,508 32,357			
				captain lieutenant	6	43,008	69,548	51,329	determon onicer	21	29,110	47,074	32,337			+
				sergeant	12	37,152	60,079	45,084								
	-			detective/investigator deputy	12 36	37,152 33,697	6,009 54,492	43,298 39,355				-	-			
Nash	68,225	109,160	93,651	chief	0	59,273	94,837	vacant	detention admin.	1	51,496	82,394	57,037	42	paid	yes
				captain	1	53,968	86,349	62,565	detention shift supvr.	4	37,089	59,342	40,744			
	 		 	lieutenant sergeant	5	51,496 42,690	82,394 68,304	57,192 50,506	senior detention officer detention officer	39	31,146 28,604	49,834 45,766	34,391 32,678	 		+
	 		†	detective/investigator	3	42,690	68,604	51,567	determent emicer	1	20,00	10,700	02,010			†
				corporal	7	39,089	59,342	45,087								
	 		 	investigator	40	37,089 33,915	59,342 54,264	43,312 38,378		+	 	 	 	 	 	+
New Hanover			118,187	chief	1	81,162	124,509	107,655	detention sergeant	4	42,453	65,083		41	paid	no
				major captain	2	70,970 60,008	108,826 92,082	92,386 77,825	detention corporal detention officer	6 59	35,922 33,010	55,099 50,690	38,954 34,113			
	-			lieutenant	21	50,523	77,501	61,153	determon onicer	59	33,010	30,030	34,113			-
				sergeant	39	46,821	71,843	53,707	1							
	-		-	detective/investigator corporal	46 26	42,453 38,854	65,083 59,509	46,892 43,747		-		-	 		-	+
	<u> </u>			deputy	186	36,192	55,494	38,479				 	 			†
Northampton	54,032	95,345	54,032	chief	1	40,320	71,148	45,617	detention admin.	3		71,148		no data	no data	no data
	 			detective/investigator patrol shift supvr.	2	36,571 36,571	64,534 64,534	38,421 37,496	detention sergeant detention officer	15	28,654 24,753	50,564 46,679	34,454 27,461			-
				investigator	3	33,171	58,534	35,140								1
	ļ		 	DARE officer deputy	1	36,571 31,591	64,534 55,747	44,556 33,494		-		ļ	 			+
Onslow			111,771	chief	1	67,496	107,994	67,496	detention admin.	1	57,696	92,314		43	paid	yes
				major	5	57,969	92,314	59,589	detention major	1	57,696	92,314	59,034			+
	+			captain lieutenant	7	47,422 43,844	75,875 70,151	57,559 51,250	detention 1st sergeant detention corporal	8	40,537 32,037	64,859 51,259	47,399 32,052	-	+	1
				sergeant	12	40,537	64,859	39,602	detention officer	71	28,480	45,569	31,339			
	-			investigator	14 63	40,537 33,318	64,859 53,309	46,168 37,130		-			1		1	-
Orange	82,614	135,373	126,034	deputy major	1	64,538	105,752	vacant	shift supervisor	3	47989	55650		40	paid	yes
				captain	2	52,969	86,797	58,721	detention officer	29	32,327	52,970	34,148			
	+			lieutenant sergeant	9 12	47,989 43,474	78,633 71,239	55,436 49,345		+		 	+	 		+
				investigator	6	43,474	71,239	52,706								\perp
	4			investigations commander	1	45,677	74,846	55,375								-
Pamlico	44,227	78,542	69,602	deputy captain	32 2	35,683 29,649	58,469 55,814	36,985 45,900	detention admin.	1	25,611	48,209	46,022	no data	no data	yes
				detective/investigator	2	23,311	43,879	34,610	asst. jail administrator	1	22,213	41,347	33,475			Ĺ
	-			DARE officer deputy	1	23,311 22,405	43,879 42,174	39,005 27,272	shift sergeant detention officer	16	22,213 22,213	41,347	27,189 25,049		-	+-
Pasquotank	58,971	82,559	72,880	chief	1	42,183	59,056	53,414	1 n/a	<u> </u>		,0-11		40	no	yes
	T			lieutenant	2	38,309	53,632	53,632					T	I		1
	1			sergeant investigator	5	35,726 35,726	50,016 50,016	44,750 44,092	-	+	-				+	+
	1			deputy	25	31,852	46,400	35,818				<u> </u>				\pm
Pender	69,898	111,836	87,032	major	1	54,767	87,627	57,131	detention admin.	1	49,675	79,480	52,158	40	comp time	yes
	+			captain patrol commander	3	49,675 49,675	79,480 79,480	51,053 50,096	detention sergeant detention shift supvr.	1	40,868 37,068	65,388 59,309	40,868 37,439		-	+
				investigations commander	1	49,675	79,480	51,820	detention shift leader	4	32,021	51,234	32,165			
				lieutenant D.A.B.E. officer	7	42,911	68,658	43,603	detention deputy II	1	33,622	53,795	33,887			
	-		-	D.A.R.E. officer sergeant	8	30,496 406,868	48,794 65,388	31,189 40,589	detention deputy I detention officer	9	30,496 29,044	48,794 46,470	30,496 29,120	-	+	+
				detective/investigator	2	38,460	61,536	38,460		İ						\pm
				deputy II	3	33,622	53,795	35,484		,			,			T

Perquimans	46,812	70,892	59,745	detective/investigator	1	29,924	52,091	38,872	n/a					43	no	yes
				sergeant	2	33,547	49,848	35,427								
erson	65,860	102,083	77,484	deputy	8	28,713 53,872	45,648 83,501	31,876 59,184	detention admin.	1	44,085	68,301	50,775	42	paid	yes
				captain	3	47,753	74,018	56,511	detention shift supvr.	4	31,951	59,524	36,794			
				lieutenant sergeant	9	40,663 37,523	63,028 58,161	49,055 46,538	detention lieutenant senior detention officer	14	36,045 29,484	55,869 45,700	40,608 33,255		-	┼
				detective/investigator	9	36,045	55,869	43,655	detention officer	21	28,323	43,900	30,322			
Pitt	ļ		85,990 ⁵	deputy	16	33,262 68,118	51,556 107,661	36,410 75,713	detention admin.	1	64,997	102,730	71,389	no data	no	ves
ıu			65,990	captain	3	56,470	89,252	59,005	shift supervisor	5	51,416	81,262	57,828	110 uata	110	yes
				lieutenant	8	51,416	81,262	54,516	detention officer advanced	24	38,809	61,339	45,736			
				advanced sergeant intermediate sergeant	8	44,670 42,625	70,600 67,369	51,814 50,852	detention officer intermediate detention officer basic	90	37,031 35,337	58,528 55,847	41,456 37,445		-	┼
				basic sergeant	1	40,672	64,281	43,653	determion officer basic	100	00,007	55,047	01,440		-	1-
				detective/investigator	8	51,416	81,262	54,516								
	ļ			deputy advanced deputy intermediate	18	38,809 37,031	61,339 58,528	47,764 43,738	-			}				╂
				deputy basic	41	35,337	55,847	39,015								t^-
5. II.	10.510	74.000	04.407	DARE officer	1	37,031	58,528	45,748	1.		00.470	50.000	10.501	00.40	Control Control	1
Polk	43,516	71,306	61,487	captain	1-	39,470 34,096	64,676 55,870	45,801 43,594	detention admin. detention officer BLET	1	32,472 28,050	53,209 45,963	43,594 29,470	36-48	comp time	yes
				lieutenant	2	30,925	50,674	37,692	detention sergeant sr.	1	25,442	41,690	37,816			
				sergeant	1	29,454	48,264	33,304	detention officer sr.	3	25,442	41,690	28,551			
				patrol shift supvr. detective/investigator	4	29,454 29,454	48,264 48,264	32,598 33,541	detention officer I	3	23,078	37,816	25,691		-	1
				deputy	8	28,050	45,963	32,598								
Randolph	70,013	108,597	95,226	chief	1	58,469	90,667	71,056	detention admin.	1	55,744	80,362		42.5	comp time	yes
		 	 	major investigations commander	1	55,744 50,710	86,362 78,354	61,383 55,746	detention captain shift supervisor	4	50,710 39,998	78,354 61,381	50,712 43,749		+	+-
				patrol commander	1	50,710	78,354	55,746	detention sergeant	4	34,715	53,186	36,848			
				captain	4	50,710 46,114	78,354	56,427	detention corporal	5 41	33,155	50,710	36,589			-
	 	 		patrol shift supvr. investigator	9	46,114	71,053 71,053	51,019 49,899	jailer	1	30,160	46,114	33,339		+	+-
				lieutenant	4	43,992	67,662	50,345								
				DARE officer	1	38,147 36,379	58,469 55,744	40,978 40,511				ļ				+
		 	 	sergeant detective/investigator	15	34,715	53,186	38,157		-			 		+	\vdash
				corporal	18	34,715	53,186	37,941								
Nielene en d	77.507	442.220	02.074	deputy	87	31,616	48,339	34,881	datastics admin	1	22.200	40.547	40.470	45	:-	ļ
Richmond	77,597	113,320	83,871	chief captain	3	40,260 36,653	58,586 53,324	54,581 42,526	detention admin.	19	33,368 22,947	48,547 33,368	43,178	45	paid	yes
				lieutenant	6	33,368	48,547	40,587								
				sergeant	7	30,393	44,211	34,304								
Robeson	84,182	104,386	104,386	deputy	36	28,996 52,480	42,200 65,075	32,843 62,975	detention admin.	1	52,480	65,075	56,678	40	paid	yes
	,	,	,	major	2	52,480	65,075	64,025	jailer II	7	31,873	39,522	38,247			1
				lieutenant	12	41,383	51,315	50,073	jailer I	60	30,287	39,522	38,247			
				sergeant detective/investigator	14 22	36,628 36,628	45,419 45,419	43,954 42,422		-					-	┼
				deputy	63	31,873	41,488	38,376								
Rockingham	71,720	107,581	92,484	major	1	55,065	82,598	63,050	jailer II	32	32,498	48,747	33,639	42	paid	yes
				captain lieutenant	6	50,474 44,232	75,710 66,348	55,314 46,446					 		-	┼
				sergeant	7	40,479	60,720	41,769								
	74.000	113,817	93,050 5	deputy	1	32,498 58,895	48,747	32,500	detection admin		40.050	70 444	67.000	36-48		
Rowan	71,698	113,017	93,050	chief captain	3	46,058	93,497 73,114	88,147 63,469	detention admin. detention shift supvr.	5	46,058 36,016	73,114 57,182	67,920 45,412	30-46	paid	yes
				lieutenant	7	39,740	63,091	53,698	master detention officer	9	31,079	49,336	33,749			
				sergeant	10	36,016	57,182	46,036	detention officer	55	29,590	46,967	31,388			
			 	detective/investigator deputy	16 41	32,645 29,590	51,821 46,967	40,317 33,245	+			 			-	+
Rutherford	68,521	103,241	78,563	chief	1	56,168	84,632	81,273	detention admin.	1	39,667	59,768	48,391	42	paid	yes
				captain	1	46,044	69,378	54,490	detention sergeant			51,490	-			-
	 	 	 	lieutenant sergeant	8	38,067 35,915	59,768 54,114	42,824	detention corporal detention officer		30,941 28,014	46,621 42,209	 		+	+
				corporal	18	32,518	48,994									
				detective/investigator	14	34,173	52,490									1
				deputy DARE officer	17	29,440 32,518	44,361 48,994	35,915	 		 				-	+-
Sampson	58,560	87,840	71,868	chief	1	44,460	66,672	57,168	detention admin.	1	38,736	58,128		42	paid	yes
				major	3	38,736	58,128	51,384	detention shift supvr.	2	25,620	38,424	29,658			\vdash
	 	 		captain lieutenant	2	36,996 3,756	55,500 50,628	43,720 42,030	dual certified master I	10	26,820 24,468	40,248 36,696	27,243 28,594		+	+-
				sergeant	11	30,804	46,176	38,354	detention officer	22	23,388	35,052	24,470			
	ļ		T	detective/investigator	7	28,092 26,820	42,144 40,248	32,136 28,412		-					-	\vdash
		-		deputy invetigator	5	28,092	40,248	31,829		1		-			+	\vdash
cotland	56,268	79,500	72,024 5	chief	1	47,004	66,420	60,168	detention admin.	1		48,480	39,792	42	paid	yes
				captain	3	39,264	55,476	44,812	asst. jail administrator	1	32,796	46,344	33,624			F
				detective/investigator lieutenant	5	34,308 32,796	48,080 46,344	36,602 36,977	detention sergeant detention officer II	7	27,396 26,196	38,712 37,008	29,526 26,844		+	+-
				patrol shift supvr.	4	32,796	46,344	34,620	detention officer I	10	25,044	35,388	25,606			T
tonly	62.157	02 225	60.002	deputy	16	2,736	42,360	28,508	detention admi-	1	42.270	65.004	44 444	42	noid	1
stanly	62,157	93,235	69,003	chief lieutenant	3	49,640 43,376	74,461 65,064	53,152 49,812	detention admin. detention shift supvr.	4	43,376 31,694	65,064 47,491	44,411 32,342	42	paid	yes
				sergeant	7	39,644	59,467	43,509	sr. detention officer	4	28,937	43,405	34,283			\perp
				detective/investigator	6	34,641	51,962	37,657	detention officer	26	28,937	43,405	34,283			\vdash
		 		DARE officer deputy	24	30,268 28,937	45,402 45,402	33,980 31,836					 		+	-
	L				Ė											\perp
Stokes			100 500	chief	1	44,172	75,120	59,520	detention admin.	1	37,104	62,280	49,572	no data	paid	yes
	58,164	99,312	80,532					44,336	detention sergeant	4						1
	58,164	99,312	80,532	lieutenant sergeant	6	35,532	59,520 54,300			_l:	32,616 26,508	54,300 43 188	38,772		-	+
Stokes Surry	58,164	99,312	80,532	lieutenant sergeant sr. deputy	6 7	35,532 32,616 31,320	54,300 51,864	41,684 38,837	detention officer II detention officer I	15 8	26,508	43,188 41,352	29,523 26,744			F
	58,164	99,312	80,532	sergeant sr. deputy detective/investigator	6 7 10	32,616 31,320 32,616	54,300 51,864 54,300	41,684 38,837 38,539	detention officer II	15	26,508	43,188	29,523			
	58,164	99,312	80,532	sergeant sr. deputy	6 7	32,616 31,320	54,300 51,864	41,684 38,837	detention officer II	15	26,508	43,188	29,523			

Transylvania	64,771	97,157	70,977	⁵ chief	1	50,752	76,128	63,903	detention admin.]1	46,030	69,056	59,989	42	paid	yes
				captain	1	46,030	69,056	59,989	detention sergeant	4	16.52	24.77	17.45		<u> </u>	1
				investigations commander	1	19.12	26.68	58,149	detention corporal	4	14.98	22.47	16.63			
	ļ			patrol shift supvr.	4	19.12	28.68	23.93	detention officer	14	14.27	21.40	15.17			
				lieutenant detective/investigator	4	19.12 17.34	28.68 26.01	23.93 47,923								┼
	 			investigator	2	17.34	26.01	43,759					 			+
	 			sergeant	3	17.34	26.01	21.39			-					
				DARE officer	7	14.98	22.47	17.22								1
				deputy	11	14.98	22.47	16.71								
Tyrrell	ļ		48,594	⁵ chief	1	ļ		33,810	detention admin.	1			27,281	varies	comp time	yes
				sergeant deputy	7	ļ		31,986 31,254	detention officer/dispatch.	4			25,461			+
Union	85,370	128,056	107,289	5 chief	1	65,459	98,188	78,140	detention admin.	1	42,023	63,033	49,359	42	paid	yes
	1-3,			captain	4	50,174	75,260	65,336	detention officer master	5	35,165	52,747	40,148	ļ :	F	+
				lieutenant	14	45,905	68,857	60,693	detention officer II	2	33,622	50,434	37,716			1
				sergeant	23	42,023	63,033	51,263	detention officer I	30	32,162	48,244	33,424			
	ļ			corporal	6	38,416	57,620	43,839								↓
	ļ			detective/investigator	12	35,165	52,747	40,461			ļ		ļ			┼
	 			investigator deputy	137	35,165 32,162	52,747 52,747	43,339 37,707	-				 			+
Vance	58,560	103,080	97,020	5 chief	1	44,976	71,952	55,908	detention admin.	1	41,184	65,892	46,212	48	paid	yes
	1			captain	1	43,044	68,856	64,440	detention supervisor	3	33,048	52,884	34,136		1	1
				lieutenant	5	37,716	60,336	51,742	detention shift supvr.	7	28,968	46,332	29,421			
				sergeant	8	33,048	52,884	41,414	detention officer	25	25,380	40,608	29,551			
	ļ			detective/investigator	8	31,632	50,604	35,343					 	ļ		
Wake	 		147,830	deputy 5 chief	25	28,968 79,400	46,332 135,100	31,072 114,935	detention admin.	1	71,600	121,900	97,673	40	paid	yes
· · unc	<u> </u>	 	177,000	major	5	71,600	121,900	91,279	detention admin.	6	48,100	82,000	66,513		para	1,00
	†	†		captain	7	58,500	99,500	73,418	detention lieutenant	24	42,300	72,200	51,637		+	†
				lieutenant	12	48,000	82,000	62,847	detention sergeant	39	37,000	63,000	42,978			1
				sergeant	37	42,300	72,200	57,715	detention master deputy	189	28,900	49,000	37,538			
	ļ			detective/investigator	13	37,000	63,000	47,038	detention officer	194	28,900	49,000	32,730			_
Warren	55,545	89,133	74,662	deputy 5 contain	95	32,750 39,476	55,750 63,348	38,069 43,703	detention admin.	1	35,806	57,459	39,189	43.5	some time	1,00
vvarren	33,343	09,133	74,002	captain lieutenant	2	35,806	57,459	35,840	detention shift supervisor	5	29,457	47,271	30,477	43.3	comp time	yes
	†			sergeant	5	32,477	52,116	33,321	detention officer	9	25,446	40,832	25,446			+
				investigator	7	32,477	52,116	32,648				· ·				1
				patrol shift supvr.	5	32,477	52,116	33,321								
	L			deputy	15	29,457	47,271	29,457					ļ			ـــــ
Washington	50,172	72,612	60,888	b chief	11	38,040 35,244	55,080	43,056	detention admin.	11	30,612 24,060	44,280		40	no	yes
				lieutenant sergeant	1	33,408	51,036 48,348	38,724 33,408	detention corporal certified detention officer	3	24,060	34,860 34,860	26,238 24,060			+
	 			corporal	1	32,436	46,992	35,832	uncertified detention officer	4	23,148	33,504	23,148			+
				investigator	4	34,332	49,680	36,098								+
				deputy	9	26,892	40,236	28,015								
Watauga	67,585	104,756	83,536	5 captain	3	45,478	70,490	56,311	thief detention officer	1	39,852	61,770		42	no data	yes
				lieutenant	5	39,852	61,770	43,773	asst. chief detention officer	1	34,923	54,131	37,754			<u> </u>
	ļ			sergeant detective/investigator	6	36,495 34,923	56,566 54,131	39,071 37,754	jailer II jailer I	16	31,979 30,602	49,568 47,433	34,432 31,214			┼
	 			deputy	22	31,979	51,798	35,185	Janer 1	 	30,002	47,433	31,214			+
				D.A.R.E. officer	1	33,419	51,798	34,935								_
Wayne			104,250	5 chief	1	37183	57992	48787	detention admin.	1	43,044	67,133	62,340	40	paid	yes
				captain	4	43,044	67,133	65,496	detention shift supvr.	2	32,923	50,096	40,113			
				lieutenant	9	35,412	55,231	41,067	detention officer III	21	29,915	39,252	29,915			
				sergeant	13	32,120 29,134	50,096 45,439	37,249 35,497	detention officer I	28	25,167	39,252	28,474			
				patrol shift supvr.	1	29,862	45,439	35,497	<u> </u>				-			+
	 			detective/investigator	15	35,142	55,231	43,146		 	 	 	 			1
				deputy	24	29,862	45,439	35,497								
				patrol commander	1	37,183	57,992	47,597	1							
AGIL-a -			02.000	investigations commander	1	37,183	57,992	45,304	detection - 1.76	ļ	20.00-	10.010	20.00:	12	:-	ļ
Wilkes	ļ		83,899	b chief	1	47,771	74,045	57,842 51,987	detention shift supvr.	16	28,335	43,919		43	paid	yes
	 		 	major captain	2	44,083 42,347	68,329 65,638	46,242	detention officer	110	26,147	40,528	26,159			+
	 			lieutenant	5	36,060	55,893	39,854	- 				 			+
				sergeant	7	31,965	49,546	35,513					1			1
				detective/investigator	9	31,965	49,546	34,181								
				deputy	36	28,335	43,919	30,469								
Wilson			146,616	6 major	11	52,248	88,308	73,380	detention officer II	8		52,776		40	no	yes
				captain lieutenant	7	39,444 37,644	66,696 63,612	54,792 44,538	detention officer I	26	29,796	50,340	30,874			
	 		 	sergeant	7	35,928	60,756	41,706	 	 	 	 	 			+
	 	 	\vdash	detective/investigator	12	34,260	57,948	36,988		†			t	 	 	+
				deputy	39	31,212	55,298	34,290								
	57,688	86,532	80,257	⁵ major	1	43,559	65,339	55,600	detention admin.	1	32,897	49,346		42.5	comp time	yes
Yadkin				captain	1	39,659	59,489	49,349	shift supervisor	4	29,925	44,888	30,000			
Yadkin		L		lieutenant	1	36,111	54,166	37,916	detention officer	12	28,581	42,873	29,495	ļ		+
Yadkin	ļ			sergeant	6	32,897	49,346 47,067	37,243 32,939	+	 				ļ		+
Yadkin					14								1	1		
Yadkin				detective/investigator	20	31,378										+
Yadkin	52,576	78,601			20 3	29,925	44,888 45,957	34,416 40,470	1 detention admin.	1	26,555	39,700	35,643	44	paid	yes
	52,576	78,601		detective/investigator deputy	20	29,925	44,888	34,416	detention admin.	1 4	26,555 27,882	39,700 41,689	35,643 32,170	44	paid	yes
	52,576	78,601		detective/investigator deputy lieutenant	20 3	29,925 30,740	44,888 45,957	34,416 40,470		1 4 9				44	paid	yes

per diem
 Also \$9,765 travel allowance
 Also \$5,700 travel allowance
 Also \$5,000 travel allowance
 Assigned car
 Also suspecified travel allowance




	telecommunicator	12	29,725	46,073	31,092		telecommunicatorEMD	14	29,044	46,470	29,85
	telecommunicatorEMD	16	28,859	49,316	31,851	Perguimans	telecommunications supvr.	1	31,142	43,683	26,30
Cherokee	telecommunicator supvr.	1	28,408	44,360	41,693	1 2 4 4	lead telecommunicator	1	29,264	40,001	48,16
Chowan	telecommunicator supvr.	1	34,411	60,983	42,740		telecommunicator	7	22,426	36,632	35,90
	shift supvr.	4	25,937	45,764	32,253	Person	telecommunications supvr.	1	45,872	71,102	31,83
	dispatcher	5	25,937	45,764	25,948		shift supvr.	3	31,951	49,524	47,94
Clay	telecommunicator supvr.	1		1.5,1.5.	41,455		telecommunicatorEMD	9	29,484	45,700	44,58
	telecommunicatorEMD	9	+		26,359	Pitt	telecommunications supvr.	1	40,672	64,281	31,76
Cleveland	shift supvr.	4	32,958	51,456	36,198	1	shift supvr.	5	37,031	58,528	42,96
	telecommunicator	12	28,092	43,482	32,310	-	telecommunicator	15	32,171	50,852	35,25
Columbus	telecommunicator supvr.	1	34,267	51,401	38,129		telecommunicator intermediate		34,644	54,752	38,59
	shift supvr.	3	27,366	41,049	31,250		telecommunicator basic	5	31,540	49,855	35,05
	senior telecommunicator	4	25,012	37,518	30.684	Polk	telecommunications supvr.	1	32,472	53,209	32,58
Craven	communications supv.	1	36,924	74,592	42,496	1.011	telecommunicator III	1	25,442	41,690	26,20
	telecommunicator II	4	30,914	62,459	34,608		telecommunicator II	1	23,078	37,816	20.77
	telecommunicator I	10	28,145	56,866	30,096	 	telecommunicator I	6	23,078	37,816	17.05
Cumberland	telecommunicator supvr.	1	42,399	71,357	47,705	Randolph	telecommunications supr.	1	20.46	31.52	15.12
Odmbenand	shift supvr.	4	37,025	62,313	38,143	randoipii	shift supvr.	4	15.27	23.52	26,62
Currituck	telecommunicator supvr.	1	40,655	56.263	46,454		telecommunicator	15	13.85	21.33	51,31
Curricuck	shift supvr.	2	33,370	46,062	38,738	Richmond	telecommunicator	7	22,947	33,368	40,14
	telecommunicatorEMD	10	31,547	43,510	34,720	Robeson	telecommunications supvr.	1	41,383	51,315	30,53
Dare	telecommunicator supvr.	1	37,896	62,562	49,091	Robeson	shift supvr.	4	33,457	41,488	53,81
Daie	shift supvr.	4	34,701	57,258	40,263		telecommunicatorEMD	18	30,287	37,556	40,83
	telecommunicator II	4	31,779	52,433	36,695	Rockingham	telecommunications supvr.	1	46,180	69,272	70,65
	telecommunicator I	13	29,102	48,017	32,260	Rockingham	lead telecommunicator	4	32,498	48,747	39,29
	telecommunicatorEMD	1	41,381	68,281	51,495	Rowan	telecommunications supvr.	1	58,895	93,497	28,89
Davidson	telecommunicator supvr.	1	48,822	73,233	48,822	Rowali	shift supvr.	5	32,645	51,821	48,99
Daviusuri	shift supvr.	4	33,101	49,740	36,083		telecommunicator	30	26,818	42,571	37,74
	1	4	28,633		29,462	Rutherford		1	39,667	59,768	30,94
	dispatcher telecommunicatorEMD	18	30,101	42,949 45,152	33,199	Rutheriold	telecommunications director	1	35,915	1 '	28,71
Dovis		10	35,209	54,601	56,827		shift supvr.	4	29,440	54,115 44,361	28,01
Davie	telecommunicator supvr.					ļ	senior	1			
	shift supvr.	1	30,414	47,167	38,792		telecommunicator II	4	28,014	42,209	42,00
	sr. telecommunicator	1	27,587	35,185	38,729	0	telecommunicator I	-	26,655	40,164	29,70
5	telecommunicatorEMD	8	26,373	40,745	33,005	Sampson	telecommunicator supvr.	1	35,340	53,004	26,31
Duplin	telecommunicator director	1	41,424	73,564	43,097		shift supvr.	4	25,620	38,424	39,54
	shift supvr.	4	29,005	51,508	30,179	Scotland	telecommunicator	7	25,044	35,388	30,96
	telecommunicator I	12	24,753	43,961	26,823	Stanly	telecommunicator III		31,694	47,491	27,53
Durham	telecommunicator supvr.	1	33,043	56,885	54,403		telecommunicator II	4	28,937	43,405	
	telecommunicator I	8	29,933	51,534	33,966		telecommunicator I	3	26,448	39,672	ļ
Edgecombe	telecommunicator director	1	32,431	56,201	36,035	Stokes					1
	shift supvr.	4	26,681	43,237	29,645	Surry	n/a				19.00
	telecommunicator	5	24,201	41,938	25,312	Swain					14.64
Forsyth	telecommunicator supvr.	1	47,614	77,373	56,337	Transylvania	telecommunicator III	1	14.27	21.40	00.5
	shift supvr.	7	32,223	52,362	43,203	<u> </u>	telecommunicator II	10	12.32	18.49	32,91
	telecommunicator	22	29,309	47,611	32,622	Tyrrell	telecommunications supvr.		n/a	1	36,69
Franklin	telecommunicator supvr.	1	44,001	66,001	48,986	Union	master dispatcher	4	32,162	48,244	40,18
	shift supvr.	4	30,474	45,710	34,776		dispatcher II	1	30,759	46,138	33,71
	telecommunicatorEMD	10	29,106	43,662	33,033		dispatcher I	2	29,409	44,114	35,37
Gaston	sr. telecommunicator	9	26,631	41,281	29,633		telecommunicatorEMD	26	28,113	48,244	31,33
-	telecommunicator	35	38,418	44,050	32,741	Vance	shift supvr.	4	27,720	44,340	25,38

	telecommunicator trainee	4	22,641	35,095	27,190		sr. telecommunicator	4	26,532	42,432	vacant
	telecommunicatorEMD	35	28,418	44,050	32,741		telecommunicator	1	25,380	40,608	42,303
Gates						Wake	telecommunications supvr.	1	39,200	66,750	31,674
Graham							shift supvr.	5	32,750	55,750	28,390
Granville	telecommunicator supvr.	1	28,535	50,334	49,336		telecommunicator I	12	28,900	49,000	43,230
	telecommunicator II	1	25,890	45,669	33,852		telecommunicatorEMD	6	25,380	40,608	26,719
	telecommunicator I	15	23,479	41,417	28,539	Warren	telecommunications supvr.	1	37,597	60,334	24,234
Greene	telecommunicator supvr.	1	24,778	34,527	30,802		shift supvr.	4	26,719	42,875	31,368
	telecommunicator I	6	22,515	31,361	24,496		telecommunicator	9	24,234	38,889	26,856
Guilford	n/a					Washington	telecommunications supvr.	1	30,612	44,280	26,184
Halifax	telecommunicator supvr.	1	39,522	64,156	43,651		shift supvr.	1	23,148	33,504	23,148
	telecommunicator II	4	30,827	50,042	30,070		telecommunicator II	1	24,996	36,228	42,552
Harnett	telecommunicator supvr.	1	33,494	51,915	54,149		telecommunicator I	4	23,148	33,504	33,411
	shift supvr.	4	34,933	54,147	37,084	Watauga	shift supvr.	3	33,419	51,978	31,306
	telecommunicator	1	32,112	49,771	33,614		telecommunicator II	6	31,979	49,568	56,376
	telecommunicatorEMD	13	32,112	36,127	36,127		telecommunicator I	5	30,602	47,433	34,590
Haywood	telecommunicator supvr.	1	26,133	39,198	34,767	Wayne	telecommunications supvr.	1	49,828	77,715	29,134
	sheriff's dispatcher	4	25,008	37,512	32,695		shift supvr.	4	32,120	50,096	28,491
Henderson	director communications	1	47,032	72,914	65,469		telecommunicator	8	29,134	45,439	30,050
	telecom. team ldr.	5	35,048	54,371	45,407		telecommunicatorEMD	6	23,968	37,382	28,524
	telecommunicator III	2	33,530	52,021	43,642	Wilkes	shift supvr.	2	28,335	43,919	43,890
	telecommunicator II	6	32,552	50,502	35,226		telecommunicator	11	26,147	40,528	40,071
	telecommunicator I	0	28,538	44,242		Wilson	telecommunications supvr.	1	35,928	60,758	34,491
Hertford	sr. dispatcher	1	26,083	40,428	34,921		telecommunicator III	4	32,700	55,296	48398
	dispatcher	3	22,530	34,923	23,664		telecommunicator II	19	31,212	52,776	29,312
Hoke	telecommunicator supvr.	1	35,483	50,136	40,144	Yadkin	telecommunications supvr.	1	37844	56767	31,188
	telecommunicator	10	28,496	40,265	30,310		telecommunicatorEMD	12	27,264	40,896	28,747
Hyde	telecommunicator II	1	27,792	41,026	28,348	Yancey	telecommunications supvr.	1	25,290	37,809	
	telecommunicator I	4	25,546	41,026	26,317		telecommunicator	13	25,290	37,809	
Iredell	telecommunicator supvr.	1	44,620	69,207	60,186						
	telecommunicator II	4	34,068	52,839	35,924						
	telecommunicator I	17	29,768	46,170	30,731						



Granville	supervisor	1	34,686	61,186	44,839	1	19,310	34,063	20,344
	officer II	1	24,644	43,473	29,108				
	officer	2	23,479	41,417	24,066		n/a		
Greene	officer II	1	22,515	31,361					
	officer I	1	20,454	28,477					
Guilford	supervisor	2	35,661	60,623	36,748		n/a		
	investigator	2	32,345 29,338	54,987 49,875	32,345 32,309				
Halifax	specialist lead officer	8	24,045	39,033	39,033		n/o		
	officer II	3	22,880	37,141	23,770		n/a		
Harnett	supervisor	1	38,003	58,905	43,702	2	22,915	37,068	25,110
	officer	3	29,519	45,754	34,398	-	22,010	01,000	20,110
Haywood	supervisor	1	29,823	44,734	45,272		n/a		
,	sergeant	2	27,309	40,964	35,934				
	officer	4	23,931	35,896	25,423				
Henderson	sergeant	1	40,019	62,026	53,790	2	22,640	35,100	23,046
	deputy	2	35,048	54,371	39,207		n/a	·	
	deputy provisional	0	34,050	52,790					
Hertford	officer I	2	21,458	33,260	21,458		n/a		
Hoke	supervisor	1	30,365	43,309	34,697	1	20,746	29,313	21,265
	officer II	1	27,801	39,283	29,209				
	officer I	1	25,217	35,631	25,847				
Hyde	officer II	1	part-time	70.00	5,000		n/a	16.5	100 5 11
redell	director	1	46,673	72,390	62,020	4	26,011	40,343	26,011
	officer	6	31,137	48,294	33,178				
Jackson	supervisor		ntion sergea		00.004		n/a		
	officer II	2	28,901 24,966	56,665 48,950	28,901 24,966				
Johnston	director	1	43,838	78,132	65,015	4	25,851	40.064	26,977
	sr. control officer	1	30,827	47,777	39,323	4	25,651	40,004	20,977
	control officer	3	28,231	43,751	32,202				
Jones	CONTROL OFFICE	-	n/a	70,701	02,202		n/a		
_ee	supervisor	1	36,296	50,815	38,022		n/a		
	officer	2	31,715	44,401	33,252		1		
enoir	officer II	2	23,269	41,061	25,059		n/a		
_incoln	supervisor	1	35,672	54,413	37,482	3	24,024	36,650	25,126
	officer	† 	26,520	40,456	28,253				
McDowell	officer II	1	28,650	42,106	28,650		n/a		
	officer I	1	28,650	42,106	28,650				
Macon									
Madison	supervisor	1			32,320	3			20,869
	officer	2			23,015				
Martin	supervisor	1	24,265	43,584	30,096	1	22,837	36,507	22,837
Mecklenburg			n/a				n/a		
Mitchell			n/a				n/a		
Montgomery	officer	1	21,540	36,300	24,402		n/a		
Moore	officer II	4	29,110	47,074	32,357	6	21,723	35,128	25,955
Nash	supervisor	1	28,604	45,766	38,281		n/a		
	officer II	4	27,412	43,859	30,921		07.070	44.70-	00.004
New Hanover	supervisor	1	42,453	65,083	57,767	3	27,248	41,725	28,024
lambant	officer	7	30,098	46,238	32,084	4	40.004	04.004	20.005
Northampton Onslow	officer II supervisor	1	36,571 34,651	64,534 55,441	35,848 50,642	1 5	19,394 23,409	34,224 37,454	20,885
JIISIOW	officer II	7				5	23,409	37,434	23,011
Orange	supervisor	1	23,409 52,969	37,454 86,797	23,877 55,118	7	26,532	43,476	27,372
ziany c	officer	7	32,327	52,970	33,930	<i>1</i>	20,002	70,470	21,312
Pamlico	officer	1	21,534	40,145	26,229		n/a		
Pasquotank	officer	2	25,395	35,553	28,662		n/a		
Pender	supervisor	1	42,911	68,658	44,332	3	25,089	40,143	27,352
	officer I	4	26,344	42,150	26,446	3	20,000	70,170	21,002
Perquimans	assistant	1	21,716	33,546	22,149		n/a		
or quiridito	officer I	1	25,882	40,001	28,427		100		
Person	supervisor	1	40,663	63,028	43,550	1	26,135	40,510	32,989
	officer	2	28,323	43,900	31,204	· ·			5=,550
Pitt	supervisor	1	44,670	70,600	49,060		n/a		
	officer II	3	29,293	46,297	32,513				-
	1	1-	,,	41,690	27,398	1	1	1	1

Randolph	supervisor	1	38,605	59,467	39,189			n/a			
	officer	7	30,243	46,592	29,077						
Richmond	officer	2	22,947	33,368	27,234		1	30,393	44,211	30,393	
Robeson	supervisor	1	33,457	41,488	36,134		1	22,361	27,729	22,361	
	officer II	3	28,702	35,590	32,911						
Rockingham	officer	2	31,059	46,590	38,074		4	20,916	31,374	20,917	
Rowan	supervisor	1	36,016	57,182	53,648			n/a			
	officer II	1	28,168	44,715	34,629						
	officer I	6	25,531	40,528	30,309						
Rutherford	supervisor	1	32,518	46,994	36,365	İ					
	officer I	1	29,440	44,361	32,518						
Sampson	control master	2	28,092	42,144	30,348	İ	2	22,308	33,480	23,721	
	officer	1	26,820	40,248	28,440						T
Scotland	officer II	1	26,196	37,008	29,640			n/a			T
	officer I	1	23,940	33,828	26,424			1			<u> </u>
Stanly	supervisor	1	31,694	47,491	33,278			1			\vdash
,	officer II	3	27,664	41,496	30,665		1	31,694	47,491	30.665	
Stokes			,	,	,			1	, -		<u> </u>
Surry	supervisor	1	31,320	51,864	44,172	 	+	n/a			\vdash
	officer II	5	27,600	45,216	30,615						\vdash
Swain			1.,000	+	00,010			n/a			+-
Transylvania	supervisor	1	14.98	22.47	42,367		1	14.88	22.47	33,013	-
Transylvania	officer I	2	12.94	19.41	29,193		+	11.00		00,010	+-
Tyrrell	supervisor	1	12.01	10.11	25,180		2			\$10.00/hr	-
Union	supervisor	1	45,905	68,857	60,057	-	2	22.496	33.744	33,215	+-
5111011	deputy II	3	33,622	50,434	39,469		-	22,400	00,744	00,210	+-
	deputy I	3	32,162	48,244	35,790						\vdash
Vance	supervisor	1	31,632	50,604	31,632		-	-			+-
varioc	lead officer	1	26,532	42.432	26.532		-	-			╁
	officer	2	25,380	40,608	25,380		10	20,400	34,600	24,261	┼
Wake	supervisor	1	32,750	55,750	45,011		10	20,400	34.600	24.666	₩
vvane	officer	7	25,500	43.100	30.433			20,400	34,000	24,000	┼
Warren	supervisor	1	37,597	60,334	43,230		+				┼
valleli	officer I	2	24,234	38,889	24,234			n/a			├-
Washington	officer	1	24,060	34,860	25.944		-	n/a			┼
Watauga	supervisor	1	35,419	51.798	40.334	-	-	n/a			┼
vvalauya	officer	1	30,602	39,017	31,898						
Nove	supervisor	1	40,994	63,937	44,146		3	22,827	35,602	25,826	₩
Wayne	officer II	4	25,167	39,252	25,167		3	22,021	33,002	25,620	₩
							-				₩
A/illan	officer I	1	22,827	35,602	22,877	ļ	4	OF 447	20.024	22.050	-
Wilkes	supervisor	1	34,640	53,692	52,680		4	25,117	38,931	23,950	+-
	officer	3	27,219	42,189	31,701		1				1
A/:1	specialist	2	23,178	35,928	26,052		4	04.400	20.000	04.000	ـ
Wilson	officer	5	31,212	52,776	31,826		1	21,468	36,300	24,996	1
Yadkin	supervisor	1	34,469	51,704	38,608		1	22,599	33,899	26,522	1
	officer	2	26,028	39,042	27,280		ļ	ļ.,			_
Yancey	officer	1	part-time		\$15.00/hr			n/a			_
	-						1				



Caldwell	40,827	68,048	57,341	n/a					training officer	1	30,001	50,002	41,640
									shift supervisor	3	35,777	59,629	46,397
									EMT—paramedic	42	27,473	45,789	31,150
									EMT—intermediate	1	25,158	41,930	28,665
									EMT—basic	3	23,037	38,397	25,601
Camden	served by	Pasquotank		served by	Pasquotan	k			served by Pasquotank				
Carteret	44,457	63,008	48,091	n/a			2,080	both	shift supervisor	3	34,333	54,742	35,177
									EMT—paramedic	5	30,960	49,842	31,710
									telecommunicator—EMD	15	25,650	40,848	31,710
Caswell	n/a			n/a			2,916	both	training officer	1			39,384
									shift supervisor	3			39,812
									EMT—paramedic	20			35,779
					<u> </u>				EMT—intermediate	8			23,344
									EMT—basic	6			27,522
Catawba	56,024	86,932	66,808	n/a			2,184	time one-half pay	training officer	1	46,087	71,513	51,370
	1				<u> </u>				shift supervisor	4	41,804	64,864	6,002
	<u> </u>								crew chief	13		additional	\$1.50/hr.
	<u> </u>								EMT—paramedic	76	36,115	56,024	41,399
									EMT—intermediate	3	29,707	46,088	34,774
									EMT—basic	1	26,932	41,804	34,990
	<u> </u>								telecommunicator—EMD	23	29,707	46,088	33,355
Chatham	n/a			n/a	†				n/a				
Cherokee	41,952	69,342	62,400	33,039	52,903	43,831	2,184	time one-half pay	shift supervisor	3	33,039	52,903	39,814
	1								EMT—paramedic	22	30,587	48,317	35,900
Chowan	43,634	77,547	58,127	n/a			2,080	fluctuating wkweek	training officer	1	36,080	63,979	36,080
					1				EMT—intermediate	11	31,306	55,405	31,581
									EMT—basic	7	28,491	30,351	28,491
Clay			54,891			49.820	no data	no data	EMT—paramedic	11			32,843
	<u> </u>		· · · · · · · · · · · · · · · · · · ·						EMT—intermediate	1			31,767
Cleveland	52,650	82,188	82,188	n/a			2,928	both	training officer	1	32,958	51,456	45,768
									crew chief	3	36,198	56,490	49,098
	 								EMT—paramedic	80	31,476	49,098	36,198
	1								EMT—intermediate	26	27,348	42,654	26,656
	<u> </u>	<u> </u>			<u> </u>				EMTbasic	9	26,106	40,710	26,106
Columbus	n/a	1		n/a					telecommunicator—EMD	10	23,912	35,686	29,814
Craven	n/a			n/a	1				telecommunicator II	4	30,914	62,459	34,608
	1				1				telecommunicator I	8	28,145	56,866	30,096
Cumberland	n/a	+		n/a					telecommunicator—EMD	33	30,805	51,845	33,113
Currituck	64,333	89,416	69,499	50,153	69,563	vacant	2,184	time one-half pay	training officer	1	46,118	63,913	58,089
	1	1			<u> </u>				shift supervisor	5	46,118	63,913	54,832
	1	1							EMT—paramedic	43	38,833	53,711	41,480
	1	 			1				EMT—intermediate	18	31,547	43,510	33,918
		+			†				EMTbasic	6	27,904	35,894	28,883
Dare	62,030	99,249	93,009	n/a	+		2,912	time one-half pay	shift supervisor	9	38,446	61,515	44,162
	+	+,	-,				7		crew chief	3	44380	71,006	59,787
	1			1	1	1		1	1	1-		.,	36,347

									EMT—intermediate	28	30,267	48,428	32,472
									EMTbasic	3	26,221		
Davidson	46,498	69,746	46,498	n/a			3,120	fluctuating wkweek	training officer	1	46,498	69,746	46,498
									shift supervisor	3	44,294	66,442	47,308
									EMT—paramedic	45	34,751	52,126	37,155
									EMT—intermediate	1	30,101	45,152	30,102
									EMTbasic	1	25,940	38,911	25,940
									telecommunicator—EMD	18	30,101	45,152	33,200
Davie	n/a			38,817	60,198	51,895	2,184	time one-half pay	training officer	1	36,969	57,331	44,834
									shift supervisor	4	35,209	54,601	44,767
									EMT—paramedic	21	33,532	52,001	37,299
									EMT—intermediate	4	28,966	44,921	34,833
									EMT—basic	2	26,273	40,745	28,276
Duplin	n/a			36,785	65,323	44,839	2,382	fluctuating wkweek	training officer	1	36,785	65,323	50,497
									shift supervisor	4	35,355	62,786	38,469
									EMT—paramedic	33	30,175	53,588	
									EMT—intermediate	9	27,878	49,508	29,277
									EMTbasic	14	25,755	45,737	26,269
Durham	62,791	108,096	108,096	54,143	93,210	vacant	2,080	time one-half pay	training officer	1	46,687	80,374	80,374
									shift supervisor	4	42,298	72,816	72,171
									EMT—paramedic	63	31,449	54,143	37,342
									EMT—intermediate	31	27,119	46,687	30,830
									EMT—basic	10	24,567	42,298	26,127
Edgecombe	39,420	68,313	43,800	n/a					n/a				
orsyth	n/a			n/a			2,184	time one-half pay	shift supervisor	4	47,614	77,373	58,859
							or		training officer	4	47,614	77,373	52,783
							2,912		EMT—paramedic	83	36,546	52,789	37,466
									EMT—basic	41	26,314	42,760	25,817
									telecommunicator-EMD	22	29,294	47,602	33,148
ranklin	n/a			44,001	66,001	46,201	2,184	fluctuating wkweek	training officer	1	40,139	60,210	49,850
									shift supervisor	4	34,974	52,462	44,460
									EMT—paramedic	49	33,405	50,106	35,245
									EMT—intermediate	10	29,105	43,662	30,634
	1								EMT—basic	1	26,550	39,825	29,288
Gaston	70,536	109,335	103,326	59,967	92,952	74,695	2,080	time one-half pay	training officer	1	52,663	81,631	60,720
									shift supervisor	5	70,536	109,335	103,326
									EMT—paramedic	85	33,474	51,887	38,270
									EMT—intermediate	1	24,957	38,685	25,511
									EMT—basic	6	21,918	33,974	21,971
									telecommunicator	35	28,418	44,050	32,741
Gates													<u> </u>
Graham			<u> </u>							_			
Granville	n/a			n/a					n/a			1	
Greene	n/a			n/a			2,080	fluctuating wkweek	EMT—intermediate	11	24,778	34,527	25,845
		1	1			-		J	EMT—basic	1	21,465	29,890	22,447
Guilford	81,735	138,950	97,409	67,244	114,314	97,409	2,184	no data	shift supervisor	3	50,178	85,303	66,852

									training officer	10	37,444	63,655	39,862
									crew chief	16	41,282	70,179	50,591
									EMT—paramedic	95	33,963	57,737	36,121
									EMT—intermediate	9	27,941	47,500	27,941
									EMT—basic	20	25,343	43,084	25,343
Halifax	n/a			n/a			1,872	time one-half pay	training officer	1	39,522	64,156	40,016
									shift supervisor	4	37,606	61,047	38,000
									crew chief	4	35,783	58,088	35,000
									EMT—paramedic	22	34,049	55,271	36,250
									EMT—intermediate	13	30,827	50,042	31,850
									EMTbasic	13	27,911	45,308	29,160
									telecommunicator-EMD	9	25,527	41,022	26,600
Harnett	n/a			57,896	89,740	71,388	no data	fluctuating wkweek	training officer	1	48,923	75,831	71,388
									shift supervisor	3	29,519	45,754	37,084
									EMT—paramedic	28	24,942	38,861	26,978
									EMT—intermediate	2	21,077	32,690	23,847
									EMTbasic	10	18,576	22,291	21,131
laywood	51,040	76,561	73,529	n/a			no data	no data	training officer	1	39,193	58,790	50,064
									shift supervisor	3	31,450	47,177	37,264
									EMT—paramedic	42	29,823	44,734	32,987
									EMTbasic	1	23,931	35,896	27,868
									telecommunicator I	6	25,008	37,512	21,753
									telecomm. Team leader	2	27,309	40,964	30,283
Henderson	59,571	92,290	73,185	n/a			2,184	time one-half pay	training officer	1	43,514	67,434	55,006
									shift supervisor	4	40,227	62,338	52,842
									EMT—paramedic	42	31,762	49,275	34,742
									EMT—intermediate	0	29,390	45,531	
									EMT—basic	0	28,267	43,784	
Hertford	40,461	62,716	48,803	n/a			1,950	both	training officer	1	36,700	56,886	40,870
									EMT—intermediate	8	30,193	46,799	30,193
									EMT—basic	4	26,083	40,428	27,669
Hoke	n/a			n/a			n/a	n/a	n/a				
Hyde	30,234	44,631	34,445	n/a			2,080	both	training officer	1	30,234	44,631	36,713
									EMT—paramedic	6	30,234	44,631	29,053
									EMT—intermediate	6	27,792	41,026	29,053
									EMT—basic	6	25,546	37,711	26,325
redell	5,442	90,644	67,204	48,820	75,720	49,556		both	training officer	1	42,658	66,163	58,407
							2,184		shift supervisor	7	40,482	63,253	49,887
									EMT—paramedic	63	32,570	50,516	36,293
									EMT—intermediate	3	28,459	44,140	29,879
									EMT—basic	4	26,011	40,343	26,108
lackson	n/a			n/a			n/a	n/a	telecommunicator-EMD	8	26,214	51,397	28,097
lohnston	emrgency	services dir	ector	n/a			2,176	both	training officer	1	38,416	59,537	40,942
									shift supervisor	12	36,760	56,972	40,534
									EMT—paramedic	82	32,213	49,925	33,863
									EMT—intermediate	18	29498	45,720	30,326

									EMT—basic	52	27,013	41,867	28,454
									telecommunicator—EMD	18	28,231	43,751	31,512
Jones	38,383	48,395	38,383	n/a			2,080	fluctuating wkweek	EMT—intermediate	8	29,056	36,649	29,412
_ee	n/a			n/a					n/a				
_enoir	n/a			35,185	62,088	48,839	no data	no data	shift supervisor	4	32,097	56,639	38,154
									EMT—paramedic	56	29,281	51,670	31,533
									telecommunicator—EMD	21	23,269	41,061	28,964
_incoln	67,787	103,397	83,075	50,398	76,877	53,477	2,184	no data	training officer	1	45,656	69,659	48,443
									shift supervisor	4	39,374	60,070	41,688
									crew chief	4	35,672	36,566	37,825
									EMT—paramedic	43	33,946	51,792	34,507
									EMT—intermediate	3	30,763	46,925	32,926
									EMT—basic	12	30,763	46,925	29,274
McDowell	44,814	65,858	54,672	n/a			2,080	fluctuating wkweek	training officer	1	42,642	62,668	47,100
									shift supervisor	4	33,258	48,878	34,092
					-				crew chief	3	36,738	53,986	38,136
	<u> </u>				-				EMT—paramedic	19	31,644	4,510	31,644
									EMT—basic	1	27,258	40,076	27,258
Macon													
Madison	n/a			n/a					telecommunicator	6			28,163
Martin	n/a			n/a					n/a				
Mecklenburg	n/a			n/a	†				n/a				
Mitchell	n/a			n/a					telecommunicator—EMD	6	23,511	39,292	26,995
Montgomery	n/a			n/a					n/a				
Moore	n/a			52,277	84,537	72,980	3,328	time one-half pay	training officer	1	45,158	73,025	54,343
									shift supervisor	3	45,161	73,025	54,343
									crew chief	3	40,963	66,241	51,139
	<u> </u>								EMT—paramedic	50	37,124	60,056	42,961
	<u> </u>	1							EMT—intermediate	3	32,115	51,932	37,167
			†						EMT—basic	3	29,102	47,061	33,843
									telecommunicator—EMD	14	26,394	42,682	31,301
Nash	n/a			56,558	90,493	64,802	2,912	fluctuating wkweek	training officer	1	49,137	78,619	55,721
	1		 		<u> </u>			 	shift supervisor	3	42,690	68,304	49,468
	1	1	1		<u> </u>			<u> </u>	crew chief	3	38,869	62,190	46,100
					1				EMT—paramedic	32	35,390	56,624	39,328
	 	T	1		 				EMT—intermediate	7	31,146	49,834	33,509
		1	1		+				EMTbasic	8	28,604	45,766	30,612
	†	†	 		-				telecommunicator	8	28,604	45,766	31,444
					1				telecommunicator—EMD	1	29,848	47,757	32,482
New Hanover	n/a		1	n/a	-				n/a		1	1	T
Northampton	49,009	86,481	61,204	40,320	71,148	42,359	no data	no data	EMT—paramedic	25	34,830	61,461	36,637
	+	1	 	12,722	1 ,	,			EMT—intermediate	4	31,591	55,747	33,624
			1						EMTbasic	3	28,654	50,564	29,645
			-		+				telecommunicator—EMD	12	24,753	43,679	26,359
Onslow	64,900	103,841	75,990	n/a			2,184	both	training officer	1	40,537	64,859	48,119
	1 ., 5 5 5	+	1 -,000		-				EMT—paramedic	73	37,478	59,965	37,244


Orange	58,470	95,807	59,711	39,387	64,539	vacant	2,184	time one-half pay	training officer	1	41,381	67,539	vacant
									shift supervisor	5	39,387	64,539	44,662
									EMT—paramedic	40	35,683	58,469	37,182
									EMT—basic	26	30,768	50,419	31,411
	 	1			1				telecommunicator—EMD	14	33,963	55,650	34,946
Pamlico	n/a			n/a					n/a				
Pasquotank	47,348	66,288	56,823	42,183	59,056	50,623	2,080	time one-half pay	EMT—paramedic	18	34,435	48,208	35,299
	1	1							EMT—intermediate	12	30,560	42,784	31,367
									EMT—basic	6	27,978	29,169	28,113
Pender	n/a			n/a					n/a				
Perquimans	34,535	52,091	38,110	n/a			2,080	time one-half pay	EMT—intermediate	6	30,676	47,702	34,653
Person	45,872	71,102	51,333	n/a			2,080	time one-half pay	shift supervisor	4	36,045	45,957	44,814
	T	1	<u> </u>						training officer	1	39,061	60,545	39,061
	 	1							crew chief	4	33,262	51,556	39,531
									EMT—paramedic	20	31,951	49,524	35,190
	†		1		-	+			telecommunicator	4	28,323	43,900	29,921
		_							telecommunicator—EMD	9	29,484	45,700	31,380
Pitt	53,884	85,164	57,836	n/a			no data	no data	shift supervisor	4	40,672	64,281	40,672
	1	1	1						EMT—paramedic	12	33,716	53,291	35,522
		1	1		+				telecommunicator—EMD	10	32,171	50,852	33,995
Polk	43.516	71,306	61,488	n/a			2,184	both	shift supervisor	2	32,472	53,209	42,163
	1	1	1 ,		+				crew chief	4	30,925	50,674	35,132
									EMT—paramedic	7	30,925	50,674	35,132
									EMT—intermediate	5	part-time		\$12.00/hr
									EMT—basic	7	part-time		\$11.10/hr
Randolph	51,730	79,685	58,762	n/a			2,912	both	training officer	1	46,925	72,280	44,701
	1 ,	1	1 ,				,-		shift supervisor	3	13.25	20.41	14.92
	 	-	-					-	crew chief	3	12.62	19.44	13.66
	-	-			-				EMT—paramedic	28	11.45	17.63	12.15
	 								EMT—intermediate	2	10.90	16.79	11.02
									EMT—basic	7	10.38	15.99	10.52
Richmond	n/a	-		n/a	-				telecommunicator—EMD	10	24,030	46,329	29,500
Robeson	54,065	67,041	67,041	46,140	57,212	66,367	2,080	time one-half pay	training officer	1	42,967	53,281	51,562
10000011	10.,000		0.,0	1.5,1.15		00,001		inite one nampay	shift supervisor	4	42,967	53,281	51,992
									EMT—paramedic	50	39,799	49,350	44,146
	-					_			EMT—intermediate	4	33,457	41,488	36,803
Rockingham	n/a	+		n/a	+		2,951	fluctuating wkweek	shift supervisor	3	42,312	63,469	52,325
- John Gridin	+	+	+						training officer	1	40,479	60,720	47,919
	 				-				EMT—paramedic	34	35,501	53,251	36,393
		+	+		-	+			EMT—intermediate	2	31,059	46,590	31,059
	+	+	-		-				EMTbasic	3	28,749	42,718	28,479
	+	-			-				telecommunicator	12	31,059	46,590	33,360
Rowan	n/a	+		n/a	+		2,951	fluctuating wkweek	shift supervisor	3	39,740	63,200	59,467
	1.114	-		11/4			2,331	madidating without	training officer	1	39,740	63,091	51,821
	+	+	+		-				crew chief	3	34,294	54,437	40,864
1				1	1						U-7,2 UT	UT, TU1	TU,UUT

										EMT—intermediate	0	26,817	42,570	
	 	+	1		-	 				EMT—basic	1	25,530	40,527	26,035
Rutherford	see transn	ortation dire	ctor		43,812	66,014	54,791		time one-half pay	training officer	1	37,744	56,871	37,744
	occ transp	Tation and	1		10,012	00,014	04,701		time one nan pay	shift supervisor	3	29,440	44,361	31,769
	 	+			-					asst supervisor	1	26,655	40,164	26,990
		+			+					EMT—paramedic	23	24,134	36,365	20,000
		+								EMT—intermediate	7	22,964	34,602	
	 	+		-	-	-				telecommunicator—EMD	12	22,004	04,002	
Sampson	see emero	lency manag	gement coor	dinator	36,998	55,500	50,352	2,976	fluctuating workweek	training officer	1	44,460	66,672	47,136
Odinp3011	300 ciliong	They manag	Jernetit coor	Tinator	100,000	33,300	30,332	2,570	indictuating workweek	shift supervisor	3	28,092	42,144	33,388
		-								EMT—paramedic	27	26,820	40,248	28,532
		-								EMT—intermediate	12	25,620	36,696	26,774
		-								telecommunicator			36,696	26,774
Castland	EC 200	70 500	60 440		10/0	-		2.012	hath		16	24,468		
Scotland	56,268	79,500	62,112		n/a			2,912	both	training officer	1	39,264	55,476	46,668
										shift supervisor	4	34,308	48,480	36,312
					-					crew chief	1	31,356	44,304	32,312
		-			-					EMT—paramedic	/	31,356	44,304	33,312
										telecommunicator	3	27,396	44,304	30,784
Stanly	49,640	74,461	62,247		n/a			2,920	fluctuating workweek	shift supervisor	3	39,654	59,489	51,560
										training officer	1	36,235	54,352	43,392
										EMT—paramedic	24	34,749	52,101	40,362
										EMT—intermediate	2	26,447	39,687	31,867
										EMT—basic	2	25,274	37,944	26,558
Stokes														
Surry	emergency	y services di	rector		42,228	71,664	54,800	24/72	fluctuating workweek	asst. dir. of EMS	1	42,228	71,664	54,800
										shift supervisor	4	37,104	62,280	48,177
										crew chief	4	32,616	54,300	42,932
										EMT—paramedic	55	31,320	51,864	37,809
										EMT—intermediate	1	27,600	45,216	31,944
										director communications	1	38,796	65,208	46,224
										asst. dir. Of communications	1	32,616	54,300	34,776
										telecommunicator II	4	28,728	47,328	31,736
										telecommunicator I	9	26,508	43,188	29,325
Swain		T			T						1			
Transylvania	53,289	79,934	61,549		n/a			2,184	time one-half pay	training officer	1	39,769	59,654	43,005
										shift supervisor	4	18.21	27.31	20.16
	 	<u> </u>			1	<u> </u>				EMT—paramedic	18	15.73	23.59	17.18
	†	<u> </u>								telecommunicator	10	12.94	19.41	14.64
Tyrrell	n/a				n/a					n/a				
Union	n/a			1	n/a					telecommunicator—EMD	26	28,113	48,224	33,711
Vance	51,324	82,116	61,572		n/a			2,928	no data	crew chief	3	44,976	71,952	51,884
	†	+	†	†	1					EMT—paramedic	14	34,536	65,892	35,919
		 		<u> </u>		<u> </u>				EMTbasic	2	26,532	42,432	26,532
		+	+	+	50.500	00.500	84,716 5	2,080	time one-half pay	shift supervisor	15	42,300	72,200	60,486
Wake	n/a	1			158.500	199.500	04.7 10	Z.UOU						
Wake	n/a				58,500	99,500	04,710	and	time one-nan pay	training officer	1	42,300	72,200	60,486

									EMT—intermediate	63	25,000	43,100	29,444
Warren	39,476	63,348	60,911	n/a			2,080	fluctuating wkweek	shift supervisor	3	34,101	54,722	34,101
									EMT—paramedic	11	30,931	49,636	30,931
									EMT—intermediate	0	28,053	45,019	vacant
									EMTbasic	5	25,446	40,832	25,668
Washington	47,352	68,568	61,800	n/a					EMT—paramedic	15	30,612	44,280	34,165
									EMT—intermediate	9	23,148	33,504	24,386
									EMTbasic	5	22,224	32,160	22,445
Watauga	n/a			n/a					n/a				
Wayne	81,165	126,590	89,591	n/a			2,080	fluctuating wkweek	training officer	1	40,994	63,937	45,250
									shift supervisor	3	33,726	52,601	39,112
									EMT—paramedic	33	30,590	47,710	32,943
									EMT—intermediate	12	29,748	43,275	28,440
									EMTbasic	16	25,167	39,252	25,167
									telecommunicator	14	29,134	45,439	29,134
									telecommunicator—EMD	6	29,134	45,439	30,609
Wilkes	47,771	74,045	57,389	42,347	65,638	50,141	2,080	time one-half pay	shift supervisor	6	36,060	55,893	42,930
									training officer	3	33,278	51,578	41,085
									EMT—paramedic	32	30,706	47,594	33,485
									EMT—intermediate	1	27,219	42,189	32,240
									telecommunicator	14	28,147	40,528	28,863
Wilson	60,108	101,640	100,848	49,836	63,612	46,980	2,080	both	training officer	1	37,644	63,612	46,980
									shift supervisor	5	37,644	63,612	40,838
									crew chief	4	41,340	69,876	45,813
									EMT—paramedic	37	34,260	63,612	36,059
									EMTbasic	4	28,428	47,988	29,688
Yadkin	n/a			39,659	59,489	55,987	2,496	time one-half pay	shift supervisor	3	37,844	56,767	51,511
									EMT—paramedic	26	31,378	47,067	36,618
									EMT—intermediate	1	29,925	44,888	39,204
Yancey	n/a			n/a					n/a				
1. 5 positions		-			-					-			
. o positions	'			I	1								

January 2014		,	- ,		02	ES DIRECTO	5.1, <u>2.1121102</u>										
	F:	<u> </u>		1	<u> </u>		I		Ι	<u> </u>						T	
ounty	Fire Marsha Min.		Actual	No.	re Inspector o. Min.	Max.	Actual	Min.	/ Services D Max.	Actual	-	Min.	Management (Actual	Min.	Services Of Max.	Avg.
amance	\$47,611		\$75,600	1	\$33,480	\$53,568	\$44,124	n/a				n/a			\$36,561	\$58,498	\$53,556
lexander	n/a	l		1	33,958	47,983	44,555	\$58,461	\$82,605	\$66,144		n/a			30,765	43,470	44,555
lleghany nson	emergency n/a	management	t coordinator		n/a n/a	 	 	n/a n/a	ļ					37,102 54,480	part-time 30,590	47,413	20,581 32,119
she	n/a			1	41,838	59,118	48,522	n/a		-				49,449	35,241	49,797	35,241
very	39,991	55,769	50,584		n/a		1	n/a		1		n/a			part-time	1	19,341
eaufort	n/a			1	part-time		25,209	47,445	66,423	47,445		n/a			34,415	48,180	41,297
ertie	n/a				n/a	ļ	ļ			t coordinator	,		55,637	37,690	part-time	ļ	18,321
laden runswick	n/a 56,249	89,997	71,689		n/a 36,897	59,035	37,492	53,244 69,793	68,621 111,669	56,792 88,203		n/a n/a			part-time 44,637	71,419	14,160 49,311
Suncombe	57,803	88,428	57,803		n/a	39,033	37,492	102,417	156,631	134,972	4	37,246	56,954	45,676	n/a	11,418	49,311
lurke	39,709	61,548	48,892	2	31,110	48,224	31,110	n/a	100,001	101,012		n/a	00,001	10,070	part-time	+	24,597
abarrus	48,502	74,872	55,870	3	41,909	64,679	47,478	65,011	100,356	81,354		65,011	100,356	71,326	43,987	67,919	50,441
aldwell	n/a				n/a			50,878	84,798	71,021		n/a			27,473	45,789	40,865
amden	served by P		140.500		served by P	asquotank	,	served by P		105.000	-	served by Pas	squotank			Pasquotank	157.444
Carteret Caswell	49,500 n/a	66,032	49,500		n/a n/a	 	 	85,000 n/a	100,943	85,000		n/a		49,272	20,951 n/a	66,032	57,144
atawba	56,024	86,932	67,660	2	37,915	58,834	39,515	78,845	122,328	84,951		43,894		56,250	36,115	56,024	39,600
hatham	48,419		61,183	2	37,936	61,743	46,306	64,886	100,573	76,308		n/a			n/a		1,
herokee	35,776	57,883	47,766	1	27,408	42,577	29,978	n/a				35,776	57,883	46,518	20,227	30,107	21,216
howan	n/a			1	part-time		\$19.20/hr.	n/a				part-time		8,610	part-time		\$13.42/hi
lay	part-time		4,512		n/a	40.000	20. 100	n/a	ļ	ļ		part-time		4,512	part-time	40.000	3,600
leveland	35,843	management	46,873	1	30,018 31,319	46,866 46,979	36,198 36,056	n/a 44,882	67,323	57,000	2	43,650 n/a	68,136	52,650	30,018 n/a	46,866	41,658
raven	n/a	50,700	.5,575		n/a	1.0,010	30,000	59,598	120,402	109,623	-		90,880	58,235	39,082	78,954	59,598
umberland	73,041	122,928	91,035	3	38,734	65,189	42,155	73,041	122,928	91,035	\vdash	42,399		49,171	42,399	71,357	48,695
urrituck	40,655	56,263	50,889		n/a			53,404	74,115	58,824				34,011	n/a		
are	44,380	71,006	63,268	\perp	n/a			n/a			2			99,249	27,507	44,010	44,396
avidson	44,294	66,442	44,294	4	33,101	49,740	38,749	65,341	96,011	68,608	2	,		44,152	33,101	49,740	41,366
)avie)uplin	n/a 43,097	76,537	43,961	+	n/a n/a	 	 	47,183 44,839	73,170 79,628	63,086 56,868	2	42,796 44,839		57,250 56,868	30,414 32,663	47,167 58,005	31,935 32,663
ourham	65,968	113,569	111,677	3	42,298	72,816	59,464	n/a	. 5,525	155,500		42,298		66,308	38,319	65,968	57,338
dgecombe	32431	56201	33241	Ť	n/a	1	1	45,637	79,081	64,906		n/a	**		32,431	56,501	36,035
orsyth	n/a			5	47,614	77,373	55,004	73,218	118,980	104,410		n/a			n/a		
ranklin	n/a				n/a			52,875	79,312	55,519	2	n/a			31,904	47,857	40,002
Saston	54,401	84,325	66,457		n/a	ļ	-	n/a			ļ	54,401	84,325	66,457	29,356	45,504	34,383
Sates Graham						ļ	ļ		ļ		-						
Franville	34,686	61,186	61,186	4 1	29,963	52,864	48,218	n/a	-	 	-	27,164	47,918	38,237	part-time	-	11,600
reene	24,778		24,778		n/a	02,001	1.0,2.10	36,401	55,976	24,778	2	28,607		34,250	part-time	-	12,587
Guilford	58,088	98,749	61,332	4	43,346	73,688	44,007	81,735	138,950	vacant		45,513		45,666	35,661	60,623	
lalifax	37,605	61,047	42,054		n/a			50,668	82,251	63,364	2			41,534	n/a		
larnett	51,027	79,093	64,728	4	26,016	40,325	29,042	65,518	10,672	83,972	2			71,388	38,003	58,905	50,970
laywood lenderson	32,866 45,864	49,299 71,117	39,739 57,578	1	part-time 34,866	54,035	\$15.12/hr	n/a	managamar	t coordinator	2	51,040 62,810		67,852 92,278	35,893 part-time	53,838	37,100 19,824
lertford	n/a	7 1, 117	37,376		n/a	34,033	 	42,484	65,852	50,428		n/a	91,200	92,276	27,386	42,448	27,386
loke	n/a			1	1	†	50,000	n/a	1	1	<u> </u>	n/a			part-time	1	18,700
lyde	n/a				n/a			49,240	72,763	63,891		n/a			n/a		
	51,066		61,722		n/a			55,872	86,657	75,361	2		63,253	50,266	37,274	57,812	52,324
ackson	31,863	62,474 81,651	38,079 65,327		n/a	ļ	ļ	51,901	101,763	57,304 82,400	2	n/a	74 700		33,456 33,662	65,597	39,984 43,966
ohnston ones	45,811 n/a	01,001	05,321	-	n/a EMS directo)r	1	62,343 38,383	111,110 48,395	38,383	 	41,951 n/a	74,768	vacant	part-time	52,175	\$13.97/hr
.ee	n/a	<u> </u>		1	37,966	53,152	39,770	65,128	91,179	68,645			53,152	41,802	34,700	48,580	36,349
enoir.	n/a			\neg	n/a			50,806	89,654	71,787		n/a			n/a		
incoln	45,656	69,651	51,688	1	33,946	51,792	41,413	n/a				45,656	69,659	45,656	37,482	57,158	43,057
1cDowell	n/a			1	27,258	40,076	27,258	44,814	65,858	51,378	<u> </u>	n/a			27,258	40,076	27,258
Macon Madison			36,360		n/o	-	-	n/a	ļ			n/o			n/o	-	-
Martin	n/a		30,300		n/a n/a	 	+	n/a	 	 		n/a 31,098	49,711	38,836	n/a 27,265	43,584	35,774
	56,150	98,263	83,173	1	41,160	72,030	53,613	n/a				n/a	,		42,014	73,525	53,569
litchell	n/a			1	42,339	60,485	45,080	n/a	İ				60,485	45,283	part-time	T	17,967
lontgomery		services dire		\Box	n/a			45,396	72,720	48,900	2		56,316	45,000	25,404	40,728	31,836
loore	47,416	76,676	55,380	1	37,152	60,079	43,417	70,054	113,285	78,915	2	n/a	70.640	50.620	32,093	51,897	43,696
lash lew Hanover	n/a n/a		ļI	12	38,869 42,453	62,190 65,083	44,992 48,482	88,225 76,336	109,160 117,125	96,764	-	49,137 50,440		58,638 53,624	n/a 50,440	77,376	58,897
lorthampton	n/a n/a			- 13	n/a	00,000	10,402	54,032	95,345	72,664	-	n/a	11,010	00,024	n/a	11,310	180,00
nslow	40,537	64,859	49,920	1	37,478	59,965	43,100	73,004	116,807	80,304	_		92,313	57,696	40,537	64,859	42,976
range	58,470		61,200	1	3,937	64,539	54,101	82,614	135,373	107,100	2	45,677	74,846	48,899	n/a		
amlico		management	t coordinator	$\perp \! \! \! \! \! \! \! \! \! \! \! \! \! \! \! \! \! \! \!$	n/a			n/a						34,365	22,853	43,018	part-time
asquotank	n/a	62 275	44.040		n/a	-	-	n/a	ļ		<u> </u>			49,374	n/a	72 004	40.044
ender	38,922 n/a	62,275	44,948		n/a building ins	nector	.1	n/a n/a	 	+	-	Safety Coordi part-time		\$17.03/hr.	45,057 part-time	72,091	48,211 6,422
erquimans erson	n/a n/a				36,045	55,869	48,780	58,381	90,491	72,373	2	n/a		ψ 1 1 .U3/III.	part-time part-time	+	no data
Pitt	49,060	77,542	59,889	Ť	n/a	1.2,230	1	68,118	107,661	80,299		n/a			35,337	55,847	44,175
olk	n/a				n/a			n/a				n/a			part-time		\$18.40/h
andolph	44,699	68,827	50,900	3	35,027	59,467	38,579	66,040	101,691	67,041	2		62,421	43,994	36,774	56,618	40,021
ichmond	n/a			.	n/a	10.050	40.050	42,200	61,366	54,581	<u> </u>	n/a	07.044		28,996	42,200	38,404
obeson	n/a 46,180	60 272	50.654	- 1	39,799	49,350	49,350	n/a 57,585	86 270	57,587	├	54,065 n/a	67,041	vacant	41,383 33,970	51,315 50,954	48,004
ockingham owan	46,180 46,058		50,654 47,677		n/a 32,645	51,821	35,065	64,983	86,379 103,155	89,454	2	n/a n/a			29,590	46,967	39,368
utherford	41,688	62,814	49,608		see fire mar		130,300		rtation direct		<u> </u>	see fire marsh	nall		35,195	54,114	40,667
ampson	35,340		39,996	1	26,092	42,144	32,820	48,732	73,104	57,408	2	n/a			35,340	53,004	45,540
cotland	n/a				n/a			n/a				n/a			29,976	42,360	32,280
tanly	39,644	59,467	48,469	3	33,118	49,677	33,399	n/a			L	n/a			31,694	47,491	37,602
tokes	05.500	50.500	10.570		00.010	10.550	00.700		00.501	70.000	2		mdaaa #*		20.700	47.000	42.400
urry	35,532	59,520	49,572	2	30,012	49,572	36,786	48,444	82,524	76,836	<u> </u>	emergency se	ervices director		28,728	47,328	43,188
wain ransylvania	43,846	65,769	56,627		n/a	-	+	64,771	97,156	83,339		n/a			part-time	-	15,732
vrrell	75,070		35,452	3	n/a	 	+	04,771	01,130	37,784	2,5	n/a			part-time	+	3,260
	50,174	75,260	69,898	3	35,165	57,620	39,861	n/a	 	1	\vdash		65,882	46,977	42,023	63,033	53,555
ance	n/a				n/a			n/a				n/a			28,968	46,332	30,408
/ake	64,750		81,997	5	37,000	63,000	49,649	64,750	110,500	81,997		67,500		81,997	32,750	55,750	45,541
/arren	47,982	76,997	54,810	\perp	n/a			47,982	76,997	54,810	2	47,982		54,810	30,931	49,636	30,931
	n/a	L	L		n/a	64,550	43,536	n/a 49,663	63,320	60,180		40,872 n/a	59,124	52,272	part-time 36,135	59,109	9,768 38,898
		CA EEO								mH 180					13h 13h		IXX XUX
Vashington Vatauga Vayne	41,645 49,828	64,550 77,715	51,179 56,376		41,645 n/a	04,000	45,550	49,828	77,715	67,000	2	49,828	77,715	67,000	30,590	47,710	43,223


January 201	4								,								
	Fire Mars	shal	-	Fi	re Inspect	or .		Emergency	Services	Director	+-	Emergency	/ Manageme	nt Coordinator	Vetera	s' Services C	Officer
County	Min.	Max.	Actual	No	o. Min.	Max.	Actual	Min.	Max.	Actual		Min.	Max.	Actual	Min.	Max.	Avg.
Wilson	n/a			TT	n/a			54,744	92,532	75,228		45,406	76,740	63,672	n/a		
Yadkin	37,844	56,767	51,034		n/a			47,846	71,770	62,243	2	assistant El	MS director		29,925	44,888	33,957
Yancey	29,277	43,768	43,778		n/a			n/a				30,740	45,957	40,772	part-tim	е	12,846
				\vdash	-	-				-	+		-		-		+-
1. 3 position	s											-1					
2. Also Solic	Waste Sup	ervisor															
3. Also build	ing inspecto	r															
Also supe	rvises emer	gency medica	I function														
5 Also build	ing/grounds	cupervisor															



						building inspector III	2	40,958) "
Cumberland	n/a					inspector manager	1	50,808	85,510	, ,
				-		chief inspector	2	42,399	71,357	55,743
						electrical/mechanical insp.	4	38,734	65,189	44,435
						building/plumbing insp.	4	38,734	65,189	40,606
Currituck	n/a			-		chief building inspector	1	47,941	66,465	63,884
						building inspector III	3	46,118	63,913	51,428
						building inspector II	1	38,833	53,711	44,411
Dare	electrician II	1	31,752	50,801	43,260	n/a				
	electrician I	1	28,853	46,166	36,417					
	HVAC technician	2	34,939		53,366				·	
Davidson	n/a			·		inspector IV-A	2	38,300	57,449	38,300
				-	<u> </u>	inspector IV-B	1	42,214	63,323	
Davie	n/a				-	building code enforce. Off.	1	44,936	69,686	1 1
				+	+	building code inspector III	2	36,969	57,331	51.833
						building code inspector II	1	35,209	54,601	46,025
Duplin	n/a				-	chief inspector	1	41,424	73,564	1 1
Dupiiii	11/4		+	-	ļ	inspector I	2	32.663		
Durham	n/a		+	- 		n/a		32,000	00,000	71,000
Edgecombe	inspector	1	32 /31	56,201	32 421	n/a				
	 		32,431	30,201	32,431	sr. maintenance technician	21	20.901	48,426	35,799
Forsyth Franklin	n/a			ļ	ļ		31	29,801	54,926	50,213
	n/a					code enforcement IV	1	42,026	1 1	(*
						code enforcement III	1	40,139	60,210	
						code enforcement II	1	38,339	1 1	
······	,					code enforcement I	1	36,617	54,926	
Gaston	n/a					inspector IV	/	41,957		
						inspector III	1	39,319		
						inspector II	1	36,847	57,115	38,644
Gates										
Graham										
Granville	chief inspector	1		70,838		n/a				
	inspector II	2			55,548					
	inspector I	1	29,963	52,854	vacant					
Greene	n/a					building inspector III	1	40,098	55,976	49,904
				Ï		building inspector II	1	31,523	46,129	34,490
Guilford	n/a					inspector II	6	41,282	70,179	62,548
			-	†		inspector I	4	39,316	66,837	52,889
Halifax	n/a					inspector III	1	29,333	47,617	36,682
	<u> </u>		1	1	T	inspector II	4	26,559	43112	33,300
						inspector I	1	22,880		
Harnett	n/a				†	code enforcement off. III	4		75,831	
					<u> </u>	code enforcement off. II	1	44,972		
					 	code enforcement off. I	1	41,341	64,078	1 1
Haywood	n/a				 	codes inspector III	1	35,893		
iay wood	1114				 	codes inspector II	1	32,866		
Handerson	n/a					building code inspector IV	' (37,713		
Henderson	n/a				-	building code inspector III	0			
					ļ		 	36,251	56,180	
						building code inspector II	1	34,866		34,858
	}		1	1		building code inspector I	0	33,540	51,948	1

Hertford	n/a					:n/a					
Hoke	building inspector	1	41 075	58.037	44 234	chief building inspector	1	55,045	77,777	62 278	
Hyde	n/a		1,075	30,007	77,207	n/a		00,040	11,111	02,210	
redell	n/a		ļ			building code inspector III	11	35,635	55,270	45,272	
			<u> </u>		-	building code inspector II	2		60,472) "	
lackson			<u> </u>		·	building code inspector IV	1	, ,	1 1	55,747	
			·	-		building code inspector III	2	36.886		42,170	
					-	building code inspector II	2	35,129		38,816	
						building code inspector I	1	30,346	59,499	35,555	
Johnston	n/a		<u> </u>	-	-	code enforcement IV	7	45,811		56.751	
			 		-	code enforcement III	1	.i	. i	51,340	
			<u> </u>		+	code enforcement II	2	i		45,021	
			ļ					.¦	.	-	
	<u> </u>		.		005 =0"	code enforcement I	1	JO, 179	54,518	35,199	
lones	building inspector	part-time	<u>}</u>		\$35.70/hr	n/a					
_ee	n/a		<u> </u>			n/a		<u> </u>	<u>.</u>		
_enoir	n/a					chief inspector	1	38,571	68,062	64,782	
						building inspector	1	35,185	62,088	53,538	
Lincoln	plans review officer	1	39.374	60,070	57,138	chief inspector	1	45,656	69.659	60.736	
	building inspector	4	i '	54,413						1	
McDowell	apprentice	2		40,078		director of inspections	1	40 500	72,746	59 176	
VICDOWEII	арргенисе	Z	21,230	40,070	21,230	<u></u>		. 4	. i		
			ļ			building inspector II	1	33,258	48,878	35,832	
Macon			<u> </u>								
Madison	n/a					n/a		<u> </u>	<u> </u>		
Martin	str/maint/supv	1	28,478	45,526	38,298	main tech	1	24,961	39,904	28,948	
Mecklenburg	n/a		-			inspector III	78	44,237	77,414	58,930	
·····			-			inspector II	1	41.160	72,030	53.613	
			†	†	†	inspector I	2	36,648	.i	45,802	
Mitchell	n/a				-	codes administrator	1		60,485	46,528	
Montgomery	n/a		 			n/a			+	1.0,020	
Moore	n/a		<u> </u>	-	-	code enforcement officer	4	37,152	60,079	41 509	
Nash	n/a		 		-	code enforcement officer II	2	1 1	1 1	57,146	
			·	-	-	code enforcement officer I	2	35,390	1 1	42,239	
New Hanover	code enforcement III	14	36 670	65.083	47 774	code enforcement II	1	, ,	47,507	1	
vew manover	code enforcement II	1	,	47,507	(,	code enforcement I	2	1 1	47,507	1 1	
	code enforcement I	2		47,507		oode emoreement		00,022	77,007	01,102	
Northampton	n/a		32,322	71,001	01,102	n/a		ļ	ļ		
Onslow	n/a			· · · · · · · · · · · · · · · · · · · ·		n/a		ļ	ļ		
Orange	n/a		 	+	+	code compliance officer III	7	41 361	67,805	55,846	
	building inspector	1	28 238	53,155	52,624	code compliance officer III		71,001	07,000	00,040	
Pamlico	asst. building inspector	1			36,729			ļ	ļ	-	
Pasquotank	n/a		20,011	70,018	JU,1 ZB	chief building inspector	1	30 600	56,632	50 502	
asquotatik	IIIa		 	+	+	building inspector	1			38,508	
Pender	n/a		ļ		ļ	sr. building inspector			59,309	52,816	
GIIUGI	n/a		}	 	-	building inspector II	2				
Porquimono	chief building inspector	1	50 F62	50 440	52,605			33,622	33,795	45,645	
Perquimans	chief building inspector building inspector I	1		59,449 49,848	36,291	n/a		ļ	ļ		
	TOTAL CONTROL OF THE PROPERTY	(1	3U /Uh	49 848	30 /97		1	1	i		
Person	n/a		-00,100	,	100,20	n/a					

Polk	n/a					inspector III		29,454	48,264	40,602
Randolph	n/a				<u> </u>	building code inspector III	5	36.774	56.618	43.906
Kanadipii	1114			-	 	sr. code enforcement officer	1	40.539	62.421	43.994
Richmond				-	<u> </u>	building code supevisor	1	40.260	58.586	57,206
						building code inspector	1	34,960	50,892	41,719
Robeson	inspector IV	3	42967	53281	48125	n/a	-		,	1
Rockingham	n/a					n/a				·
Rowan	n/a				<u> </u>	building code inspector	6	37,835	60,064	51,195
Rutherford					<u> </u>	building code inspector IV	1	37,744	56,871	44,915
					†	building code inspector III	1	32,518	48,994	32,924
					1	building code inspector II	1	30,941	46,621	31,328
						building code inspector I	1	29,440	44,361	29,808
Sampson				1		building code inspector IV	1	35,340	53,004	46,056
				1		building code inspector III	1	32,244	48,348	40,224
				-		building code inspector I	1	29,400	44,100	33,732
Scotland	n/a					chief inspector	1	47,004	66,420	55,872
						code inspector II	1	39,264	55,476	51,516
						code inspector I	1	34,308	48,080	41,796
Stanly	n/a		1			code enforcement III	2	36,235	54,352	46,366
				***************************************		code enforcement II	1	33,118	49,677	39,500
Stokes				-						
Surry	n/a					code administrator	1	37,104	62,280	59,520
						assistant codes admin.	1	35,532	59,520	49,572
						building code inspector III	5	32,616	54,300	42,932
						inspector II/code enforcement	1	31,320	51,864	37,164
Swain										
Transylvania	n/a					code enforcement officer I	3	34,361	51,521	47,645
Tyrrell	n/a					n/a				
Union	electrical inspector III	5	42,023	63,033	56,763	B. P. M inspector III	4	42,023	63,033	49,078
Vance	code enforcement officer I	1	30,264	48,432	39,084	commercial plans examiner	1	39,420	63,060	1 7 7 7
						code enforcement officer II	1	37,716	65,892	, , ,
Wake	n/a					inspections supervisor	2	, ,	82,000) ' '
						lead inspector	4		74,000	1 - 7 - 1
				.		general inspector	16	37,000	63,000	57,314
Warren	n/a				10.000	code enforcement officer	1	30,931	49,636	34,901
Washington	building inspector	1	38,040	55,080	40,008	n/a	ļ			
Watauga	n/a			 		maint. mech crew chief	1	38,135	59,109	53,336
	ļ.,					maint. mech II	1	31,979	49,568	33,271
Wayne	n/a				ļ	n/a		00 ====	4	45.55
Wilkes	advanced code inspector		n/a	ļ		inspector	7	30,706	47,594	45,385
Wilson	n/a					n/a	4			
Yadkin	n/a					inspections supervisor	1	50,145	75,218	66,835
.,						inspector	1	29,925	44,888	41,350
Yancey	n/a			1		chief inspector	1	30,240	45,957	43,778



								water treatment plant operator—I	1	31,964	47,946	31,964
Carteret	9	38,000	66,032	57,000	40,000	52,235	46,515	water treatment plant operator—B	1	32,288	49,842	34,000
Carteret	3	30,000	00,032	37,000	40,000	32,233	40,313	plant maintenance mechanic	1	30,155	40,848	34,157
Caswell	-	n/a			n/a		-	n/a	+	30,133	70,040	34,137
Caswell	- 	n/a		-	n/a			n/a	-		-	
Chatham	3	56,051	86,880	64,292	32,772	60 706	35.850	water treatment plant superintendent	1	50,839	78,801	55,058
Cilalilaili	3	30,031	00,000	04,292	32,112	00,790	33,030	plant maintenance mechanic	1	34,410	53,335	35,056
						ļ		i!				
	-							laboratory supervisor water treatment plant operator—C	2	34,410 31,212	53,335 53,335	36,593 33,145
	-							water treatment plant operator—II	1	34,410	53,335	36,732
	-	-		-		 	+	distribution system technician	4	25,677	50,796	30,404
						ļ		laboratory technician	1	31,212	48,378	32,488
	+			-				utility maintenance worker	3	34,410	53,335	35,056
Cherokee	-	n/a			2/0			n/a	3	34,410	33,333	35,050
	-			+	n/a	EO 017	24 444		1	20.065	EO 017	24 444
Chowan	-	n/a	-		29,865	52,617	34,411	water treatment plant operator—C		29,865	52,817	34,411
01	-			40.000	- /-			utility maintenance worker	4	27,181	48,002	27,181
Clay				46,900	n/a			wastewater treatment plant operator—II	1		-	45,095
	-	-						water treatment plant operator—C	3	<u> </u>		34,805
Cleveland		n/a			n/a			n/a	_			
Columbus		49,107	73,661	vacant	28,625	42,938	37,211	utility maintenance worker	5	23,912	35,868	25,108
								water treatment plant operator—C	1	23,912	35,868	28,158
Craven	20	59,598	120,402	120,402	n/a			water treatment plant operator—I	3	28,145	56,866	31,728
								laboratory supervisor	1			70,246
Cumberland		n/a			n/a			n/a				
Currituck	9	69,798	97,070	76,903	51,585	71,568	56,832	water treatment plant superintendent	3	42,477	58,814	50,310
								water treatment plant operator—C	6	35,190	48,610	39,224
								wastewater treatment plant operatorI	2	33,370	46,062	35,200
								plant maintenance mechanic	4	31,547	43,510	32,651
								utility maintenance worker	1	26,082	35,894	30,372
								distribution system supervisor	2	42,477	58,814	46,333
Dare	8	63,175	101,080	95,489	56,371	90,193	76,945	distribution system supervisor	3	36,650	58,640	50,017
								wastewater treatment plant operator—IV	5	44,380	71,006	59,681
								wastewater treatment plant operator—III	1	33,306	53,291	50,285
								wastewater treatment plant operator—I	1	28,853	46,166	34,167
								water treatment plant operator—C	20	30,827	49,321	34,167
						<u> </u>		water treatment plant operator—A	6	33,921	54,273	43,164
								plant maintenance mechanic	1	30,267	48,428	41,316
	1	1				1	1	distribution system technician	12	28,853		32,887
	1	1				 	1	collection/distribution system supvr.	1	46,554	74,485	66,970
	-	1						utility maintenance worker	2	34939	55901	46295
Davidson	2	56,531	84,796	66,784	n/a	ļ	-	n/a	+	0.500	10001	1.52.00
Davie	3	42,796	66,368	63,667	n/a	 	+	distribution system supervisor	1	31,925	52,001	38,880
		72,130	50,500	55,551	11/4			distribution system technician	2		42,782	28,277
				-				wastewater treatment plant operatorIV	1		57,331	40,667
	+	-					+	water treatment plant operator—A	1	30,414		38,251
	+	+		+		 	+	water treatment plant operator—B	3	26,273		35,148


								water treatment plant operator—C	1	26,273	40,745	37,003
			-					utility maintenance worker	6	23,830	36,957	26,341
						1		distribution system technician	2	27,587	42,782	28,277
Duplin	-	n/a	1	1	52,539	93,298	53,588	water treatment plant supt.	3	30,175	53,588	32,668
			1	<u> </u>		†	1	distribution system technician	4	27,878	49,508	29,158
Durham		n/a			n/a			wastewater treatment plant super.	1	56,885	97,930	78,888
			<u> </u>	†		·		laboratory supervisor	1	59,763	102,888	71,729
			1		<u> </u>	†		laboratory technician	1	25,811	44,439	34,447
			-	1				wastewater treatment plant operator—IV	1	34.714	59,763	vacan
	-		-	+		-		wastewater treatment plant operator—III	6	29,933	51,534	44,746
	-		1			1	† †	wastewater treatment plant operator—I	2	25,811	44,439	36,074
	-		-	-				plant maintenance mechanic	1	29,933	51,534	vacant
Edgecombe	7	47,916	83,035	51,582	32,431	56.201	38,805	distribution system technician	1	25,411	44,035	25,411
			00,000	+ -,			+	distribution system supervisor	1	32,431	56,201	34,249
	-		-	-		+	+	utility maintenance worker	2	21,951	38.039	21,952
Forsyth	-	n/a	-	-	n/a	†	+	n/a	+	21,001	00,000	21,002
Franklin	9	60,687	91.029	86,787	n/a		·	wastewater treatment plant super.	1	44,001	66,001	48,511
I I CHINIII	- 3	00,007	31,023	00,707	11/4	-		collection/distribution system supvr.	1	41,026	63,040	53,300
			-	-		+		wastewater treatment plant operator—III	1	36,617	54,926	42,852
			-			-		wastewater treatment plant operator—II	1	30,474	45,710	32,796
								laboratory supervisor	1	33,405	50,106	39,136
	-		-	+		+	+	utility maintenance worker	1	25,356	38,039	25,990
Gaston		n/a	-		n/a	-	-			25,550	30,033	25,550
Gasion		n/a			n/a			n/a				
Gales Graham			-			-						ļ
		2/2			n/o	-		2/0				
Granville		n/a	EE 076	E2 074	n/a	+		n/a		20.454	26.252	26 512
Greene		36,401	55,976	53,874	n/a	-		utility maintenance worker	5		36,253	26,513
0.:161		1-			- 1-			distribution system supervisor	2	26,006	36,253	34,896
Guilford		n/a	00.440	04 047	n/a	50.000	40.540	n/a		04.040	00.000	00.700
Halifax			86,442	61,047	35,783	58,088	40,516	utility maintenance worker	8	24,040	39,030	26,700
Harnett	3	77,740	120,498	108,150			64,164	wastewater treatment plant super.	1	55,510	86,040	67,032
			-				ļ	laboratory technician	2	26,435	56,475	45,164
								distribution system technician	6	29,519	45,754	32,487
								plant maintenance mechanic	3	33,494	51,915	46,715
								collection/distribution system supv.	2	43,119	66,835	57,539
								utility maintenance worker	4		47,723	36,23
								water treatment plant operator—B	2	32,112	49,774	42,295
							ļ	water treatment plant operator—A	3		58,905	50,175
								wastewater treatment plant operator—IV	7	32,112	49,774	44,315
								wastewater treatment plant operator—II	2	32,112	49,774	41,887
								wastewater treatment plant operator—I	1	32,112	49,774	42,483
Haywood		n/a			n/a			n/a				
Henderson		n/a			n/a			n/a				
Hertford	1	46,840	72,602	46,840	n/a			distribution system technician	1	30,193	46,799	33,948
			1	T		T		utility maintenance worker	3	21,458		22,027

Hoke	5	66,908	94,539	89,983	57,797	81,666	68,703	water treatment plant operator—B	2	31,861	45,027	38,050
	1					1		water treatment plant operator—C	1	29,192	41,247	31,42
							İ	distribution system technician	7	27,801	39,283	29,54
	1					1		distribution system supervisor	2	34,638	48,942	37,82
Hyde	20	52,265	77.153	69,040	35,779	52.817	44,307	distribution system supervisor	1	35,779	52,817	49,06
		1				1		distribution system technician	2	25,546	37,711	28,53
	1	-		1		†	<u> </u>	wastewater treatment plant super.	1	28,988	42,791	36,82
	 	-		+		+		water treatment plant supt.	1	37,319	55,090	50,00
	-			-		-		water treatment plant operator—C	6	27,792	41,036	28,33
redell		n/a		+	n/a	-		n/a	-	21,102	71,000	20,00
Jackson		n/a		+	n/a	+	+	n/a	 		-	
Johnston			nginoor		52,278	02 170	77,806		2	40,144	71,551	44,44
JOHNSTON		county e	ingineei		32,210	93,176	11,000	distribution system supervisor	2			
	ļ							collection/distribution system supvr.	1	52,278	93,176	73,53
				-				wastewater treatment plant superintend.	1	41,951	74,768	57,85
	ļ			-				water treatment plant superintendent	1	41,951	74,768	57,64
								laboratory supervisor	1	40,144	71,551	49,11 37,52
	ļ			-		ļ		laboratory technician wastewater treatment plant operator—IV	4	32,213 32,213	49,925 49,925	38,53
				-		 		wastewater treatment plant operator—IV	1	30,827	49,925	32,69
						-		wastewater treatment plant operator—II	0	29,498	45,720	32,03
						-		wastewater treatment plant operator—I	2	28,231	43,751	28,24
	-			-		-		water treatment plant operator—A	2	32,213	49,925	38,53
	 			+			+	water treatment plant operator—B	2	30,827	47,777	37,18
						-		water treatment plant operator—C	3	28,231	43,751	29,88
	·							utility maintenance worker	5	27,013	41,867	29,15
Jones		n/a		+	50,813	64.616	55,961	asst. water system supervisor	1	42,252	53,327	46,15
						†		water treatment plant operator—C	2	26,056	40,250	32,69
								utility maintenance worker	1	27,779	35,023	27,77
_ee	·	n/a			n/a	+		n/a	 			
_enoir	 	n/a		+	n/a	÷	+	n/a	f		-	
_incoln	1		103,397	08 3/12	37,482	57 158	43,493	water treatment plant operator—C	3	33,946	51,792	40,60
-11100111	<u> </u>	07,707	100,001	90,342	37,402	37,130	45,495		3		42,515	33,20
						-		water treatment plant operator A wastewater treatment plant operator—I		27,872	42,515	29,99
	-	-		-		-			1			
	ļ			ļ		ļ		wastewater treatment plant operator—II	1	30,763	46,928	30,76
				-		-		wastewater treatment plant operator—III	1	33,946	51,792	39,91
				-				water treatment plant superintendent	1	45,656	69,659	59,53
	ļ							wastewater treatment plant superintendent	1	45,656	69,659	49,19
	ļ	<u> </u>		-		-		utility maintenance worker	6	24,024	36,650	24,78
McDowell .		n/a	-	-	n/a	ļ		n/a	-		-	
Macon	ļ	4		-							-	4
Madison		n/a			n/a			n/a			ļ	
Martin	4	40,490	64,728	53,126	n/a			distribution system technician	2	21,863	36,507	24,69
Mecklenburg		n/a			n/a			n/a			.]	
Vitchell		n/a			n/a			n/a				
Montgomery	1	59,472	95,196	68,897	31,008	49,680	46,000	plant maintenance mechanic	1		42,408	26,09
				1 T			1 T	laboratory technician	1	28,000	45,816	29,00

								water treatment plant operator—C	5	22,392	37.728	28,291
	1		†	 			+	distribution system supervisor	1	29,520	49,680	36,000
	-		1			†	1	plant maintenance mechanic	4	26,094	40,728	28,817
Moore	2	63,542	102,753	95,410	n/a			water treatment plant superintendent	1	45,158	73,025	49,709
	1					-			1	40,959	66,235	48,557
			<u> </u>					collection/distribution system supvr.	2	35,383	57,217	37,439
	1							laboratory supervisor	1	32,093	51,897	44,239
	1		-			1	1	wastewater treatment plant operator—I	6	23,948	38,726	26,252
								wastewater treatment plant operator—II	1	23,948	38,726	28,390
								wastewater treatment plant operator—III	3	30,565	49,427	32,226
								wastewater treatment plant operator—IV	2	30,565	49,427	40,567
								plant maintenance mechanic	3	29,110	47,074	35,914
								utility maintenance worker	17	26,403	42,696	30,116
								laboratory technician	1	26,403	42,696	29,942
								water treatment plant operator A	5	27,723	44,832	30,511
Nash		n/a			n/a			n/a				
New Hanover		n/a			n/a			n/a				
Northampton	1	54,032	95,345	56,308	30,087	53,092	38,511	water service technician III	1	30,087	53,092	38,511
								water service technician III	2	27,290	48,156	31,734
								water service technician I	4	24,753	43,679	26,229
Onslow		n/a			n/a			n/a				
Orange		n/a			n/a			n/a				
Pamlico		n/a			34,325	64,614	51,844	water treatment plant superintendent	1	22,405	42,174	41,200
	1							distribution system supervisor	1	21,966	41,347	41,200
								water treatment plant operator—B	1	2,196	41,347	26,265
								water treatment plant operator—C	1	21,534	40,145	vacant
	1					-		distribution system technician	3	21,534	40,145	24,057
Pasquotank	1	n/a			49,931	60,916	71,904	wastewater treatment plant super.	1	42,183	59,056	58,530
								wastewater treatment plant operator—I	1	25,395	35,553	30,477
	1					†		water treatment plant operator—C	3	25,395	35,553	26,605
								laboratory technician	1	25,395	35,533	29,025
	1		<u> </u>				1	utility maintenance worker	2	22,812	31,937	24,444
Pender	5	63,399	101,439	89,056	40,868	65,388	47,655	w&s maintenance technician II	1	33,622	53,795	37,345
								w&s maintenance technician I	3	27,661	44,257	30,544
						-		water treatment plant operator—A	2	33,622	53,795	38,374
	1	-	-			+	1	wastewater treatment plant operator—II	1	33,622	53,795	37,345
		-				1	+	WTP technician I	2	27,661	44,257	29,287
Perguimans	·	n/a	-	 	30,860	52 091	43,902	water treatment plant superintendent	1		52,091	44,999
	-	12			- 3,000	,	,	distribution system technician	1	23,108	36,632	28,703
	-		-	 		 	+	water treatment plant operator—C	1		43,683	39,621
		+	-			1	++	utility maintenance worker	3	21,861		27,247
Person		n/a	-	+	n/a	+	+	n/a	1		,000	,
Pitt		n/a	 	+	n/a	+		n/a	-	+	-	
Polk	-	n/a		+	n/a	+	+	n/a	-	-		-
Randolph		n/a	-	+	n/a	+		n/a	-	+	-	-
Richmond	3		77,597	70,655	n/a	-		distribution system supervisor	1	40.260	58,586	43,178


								water treatment plant operator—A	2	34,960	50,892	35,798
	1		†			†		water treatment plant operator—B	2	26,389	38,404	29,676
	1		<u> </u>			<u> </u>		water treatment plant operator—C	1	21,680	31,844	24,030
	1		<u> </u>			<u> </u>		plant maintenance mechanic	2	27,667	40,260	33,954
	†		-	 		†	+	utility maintenance worker	5	20,882	44,211	28,09
Robeson	3	68,331	84,731	71,063	41,383	51.315	49,659	water treatment plant superintendent	1	52,480	65,075	65,07
	1		1 .,		1	,	1	water treatment plant operator—B	3	31,873	39,522	36,97
	+		 	 		 		water treatment plant operator—C	2	30,287	37,556	37,55
	1		<u> </u>			<u> </u>		distribution system supervisor	1	38,213	47,385	47,38
	†		-	 		<u> </u>	+	distribution system technician	1	31,873	39,522	38,24
	-{			-		-		plant maintenance mechanic	2	38,702	45,419	39,92
	1		-	-		 	+	laboratory technician	1	31,873	39,522	38,247
	·		+	+		+		utility maintenance worker	4		37,556	29,507
Rockingham		n/a	-	-	n/a	1	-	n/a	-	20,002	07,000	20,001
Rowan		n/a	-		n/a			n/a	 		+	
Rutherford		n/a	-		n/a	 		n/a				
Sampson	22	51,024	76,536	71,376	n/a	ļ		utility maintenance worker	5	24,468	36,696	26,94
Scotland	22	n/a	70,550	7 1,370	n/a	ļ			3	24,400	30,090	20,94
	11	}	77 007	70 400			+	n/a	4	24 604	47 404	40.70
Stanly	11	51,923	77,887	78,428	n/a			wastewater treatment plant superintendent	4	31,694	47,491	40,795
								wastewater treat. plant operator—III	1	26,448	39,672	29,099
								collection/distribution system supervisor	1	31,694	47,491	39,987
04-1						-		utility maintenance worker	4	26,448	39,672	29,683
Stokes												
Surry		n/a			n/a			n/a				
Swain										_		
Transylvania		n/a			n/a			n/a				
Tyrrell		n/a					44,691	water treatment plant operator—B	5			30,338
								wastewater treatment plant superintendent	see	water sys	tem supe	rvisor
Union	4	97,433	146,149	146,149	57,334	86,000	67,257	wastewater treatment plant superintendent	1	57,334	86,000	vacan
								water treatment plant superintendent	1	57,334	86,000	63,945
								laboratory supervisor	1	35,165	52,747	39,177
								laboratory technician	1	29,409	44,114	32,293
								wastewater treat. plant operator—IV	6	38,416	57,620	46,813
				ļ		-		wastewater treat. plant operator—II	3	32,162	48,244	34,694
						ļ		wastewater treat. plant operator—I	1	29,409	44,114	32,879
			-	 		 		distribution system technician	13	29,409	48,244	30,798
Vance	-	n/c	-	-	n/c	 		utility maintenance worker	14	29,409	44,114	36,724
		n/a	-	-	n/a	+		n/a	-		 	
Wake	-	n/a	00.047	00 704	n/a	ļ		n/a	2	04.004	20.000	04.00
Warren	/	50,381	80,847	60,734	n/a	 		utility maintenance worker	3	24,234		24,23
Washington		38,964	56,412	76,692	n/a			water treatment plant operator—C	1	27,804		40,008
								utility maintenance worker	3	23,148	33,504	23,544
Watauga	-	n/a			n/a			n/a	ļ			
Wayne		n/a			n/a			laboratory supervisor	1		70,490	51,135
								laboratory technician	3	26,425	41,214	27,184

		***************************************							olant maintenance mechanic	 1	26,425	41,214	28,457
Wilkes		n/a			ı	n/a		r	n/a				
Wilson	11	45,408	76,740	58,800	ı	n/a		r	n/a				
Yadkin		n/a			ı	n/a		r	n/a				
Yancey		n/a			ı	n/a		r	n/a				




Jackson	n/a			36,888	72,321	44,081		n/a		
Johnston	57,068	101,749	80,575	 38,416	59,537	54,212	 6	25,851	40,064	26,769
Jones	n/a			 n/a				n/a		
Lee	45,447	63,626	54,184	 34,700	48,580	40,194		n/a		
Lenoir	38,571	68,062	53,169	 27,964	49,346	37,609	 2	22,226	39,221	28,452
Lincoln	45,656	69,659	47,258	 32,302	33,925	34,278	 7	26,520	40,456	27,096
McDowell	44,814	65,858	53,994	 n/a			 1	22,344	32,840	31,254
Macon				 						
Madison			45,777	 		31,928	 3			29,182
Martin	n/a			 31,098	49,711	35,184		n/a		
Mecklenburg	85,290	149,258	137,426	 43,233	75,657	66,926	 37	38,498	67,372	46,803
Mitchell	34,801	49,715	38,754	 n/a		1	 3	26,447	37,781	29,691
Montgomery	n/a			 n/a	- 			n/a	<u> </u>	
Moore	43,008	69,548	58,938	 32,093	51,897	35,328	 3	22,808	36,883	31,662
Nash	n/a			 n/a			 	n/a		
New Hanover	50,440	77,376	65,451	 42,453	65,083	44,025	 2	32,510	49,858	43,823
Northampton	33,171	58,534	43,522	 n/a			 	n/a		
Onslow	64,900	103,841	83,273	 37,478	59,965	37,478	 	n/a		
Orange	82,614	135,373	113,178	 45,677	74,848	60,421	 12	30,768	50.419	33,243
Pamlico	23,311	43,879	34,135	 n/a		00,121	 1	21,534	40,145	part-time
Pasquotank	43,474	60,864	58,645	 n/a			 6	25,395	39,169	35,527
Pender	25,089	40,143	vacant	 n/a			 	n/a	00,100	00,021
Perquimans	n/a	70,170	vacant	 n/a			 	n/a		
Person	n/a			 n/a			 	n/a		
Pitt	69.023	98,024	68,118	 40,672	64,281	41,654	 4	29,293	46,297	35,077
Polk	n/a	30,024	00,110	 n/a	04,201	41,004	 	n/a	40,231	33,011
Randolph	n/a			 n/a			 	n/a		
Richmond	42,200	61,366	50,892	 n/a			 7	22,947	36,653	26,450
Robeson	68,331	84,731	79,265	 46,140	57,212	55,367	 5	28,702	35,590	33,445
Rockingham	46,180	69,272	63,438	 38.680	58,020	39,842	 J	n/a	33,390	33,443
		09,272	03,436	 			 			
Rowan	n/a 50.854	76 604	E1 400	 41,742 30,941	66,269	55,795	 3	n/a 26,655	40.164	26 000
Rutherford		76,624	51,490	 	46,621	33,752	 <u>ى</u>		40,104	26,990
Sampson	n/a	62 400	40.500	 n/a	40.500	20.004	 	n/a		
Scotland	44,940	63,492	49,596	 28,656	40,500	30,864	 	n/a		
Stanly	n/a			 n/a			 	n/a		
Stokes				 			 			
Surry	48,444	82,524	50,724	 n/a			 	n/a		
Swain				 			 			
Transylvania	55,952	83,928	60,214	 31,158	46,737	34,243	 3	12.32	19.41	28,786
Tyrrell	-6		ices director	 n/a			 	n/a		
Union	65,459	98,188	80,605	 47,999	71,998	52,756	 5	32,162	48,244	33,785
Vance	n/a			 n/a			 1	25,380	40,608	35,748
Wake	n/a			 52,900	90,100	76,641		n/a		
Warren	50,381	80,847	61,968	 29,457	47,271	31,723		n/a		
Washington	n/a			26,892	38,892	31,944		n/a		
Watauga	54,232	54,059	76,812	 n/a			 2	26,818	41,564	32,107
Wayne	53,320	81,601	75,775	 45,196	70,490	49,888	 3	23,968	37,382	24,568
Wilkes	40,679	63,052	63,271	 34,640	53,692	52,647		n/a		
Vilson	49,836	84,252	67,128	 n/a		7	 	n/a		

Yadkin	34,469	51,704	36,206	n/a			2	24,845	37,268	30,907
Yancey	n/a			29,276	43,768	33,044		n/a		



Iredell	9	28,459	44,140	32,219	:8	22,728	35,251	24,501	4	31,137	48,294	42,31
Jackson	3	27,524	53,907	29,041	3	26.214	51,397	27,006	2	31,863	62,473	39,32
Johnston	1	36.416	59,537	38,416	22	19,848	30,764	20.862		n/a	02,473	00,02
Jones	†·	n/a	00,007	00,410	1	part-time	00,704	\$10.20/hr		n/a		
Lee	·	n/a				n/a	+	Ψ10.20/11		n/a		
Lenoir	5	22.226	39,221	32,994	36	17666	31.174		1	27,964	49,346	30,11
Lincoln	5	27,872	42,515	28,712		n/a	01,174		3	29,266	44,658	30,26
McDowell	5	24.684	36,270	25,302	33	part-time	+	\$8.07/hr.	1	30,108	44.256	31,64
Macon	1	24,004	50,270	20,002		part-time	. 	ΨΟ.Ο77111.		50,100	77,230	01,04
Madison	2			24,263	6			18,812	1	+		21,17
Martin	-	n/a		24,200	1	19,184	30,665	19,184	2	24,961	39,904	26,60
Mecklenburg	37	38.498	67,372	46,803	18	33,387	58,248	39,762	16	33.387	58,428	39,76
Mitchell	31	n/a	07,372	40,003	11	part-time	30,240	\$9.00/hr.	10	n/a	30,420	33,70
Montgomery	ļ	n/a			11	n/a	 	φσ.υυ/III.		n/a		
Moore	2	26.403	42.696	33.669	24	15,438	24,964	17,680		n/a		-
Nash	2	20,403	43,859	31,371	35	part-time	24,904	\$9.25/hr.				
	11	30.098	46,238	37,212	33			φ9.23/111.	4	n/a 35,992	55,099	39.77
New Hanover Northampton	11		40,236	31,212	1	n/a 24,753	43,679	31,686	1	30,992	53.099	40,46
		n/a	47 200	25 005			1 1		3	; ;,	53,092	
Onslow	6	29,619	47,392	35,885	8 11	20,810	33,297	26,676	5 5	33,318	,	42,39
Orange	4	32,327	52,970	41,257		26,532	43,476	28,196	5	35,683	58,469	45,59
Pamlico		n/a				n/a	00.00=			n/a		
Pasquotank	1	25,395	35,553	30,763	1	16,335	22,897	19,470		n/a		
Pender		n/a			2	25,089	40,143	25,788	1	29,044	46,470	30,59
Perquimans 		n/a				n/a				n/a		
Person		n/a				n/a				n/a	1	
Pitt	4	29,293	46,297	30,690	3	23,171	36,623	23,171	1	35,337	55,847	39,23
Polk	2	24,231	39,705	26,094	4	part-time		\$7.43/hr		n/a		
Randolph		n/a			2	23,712	36,504	24,420		n/a		
Richmond	1	22,947	33,368	22,947	1	24,030	34,960	27,021	4	24,030	48,547	31,39
Robeson	5	30,287	41,488	36,947		n/a			3	31,873	43,453	38,70
Rockingham	5	28,479	42,718	28,485		n/a				n/a		
Rowan	7	26,818	51,821	30,819	11	22,039	34,969	24,190	2	29,590	51,821	33,79
Rutherford	3	26,655	40,164	28,215		n/a			1	26,655	40,164	28,01
Sampson		n/a				n/a				n/a		
Scotland	3	23,940	33,828	26,660		n/a			2	32,796	46,344	35,83
Stanly		n/a				n/a				n/a		
Stokes												
Surry	, -	II 27,600	45,216	32,304	41	part-time		\$8.05/hr.	1	27,600	45,216	30,01
	2	I 26,508	43,188	30,024								
Swain							1					
Transylvania	3	12.32	19.41	32,484	7	10.65	16.97	24,065	1	14.98	22.47	42,96
Tyrrell	1.5			17,377		n/a				n/a		
Union	2	29,409	44,114	33,997	15	9.45	14.18	9.78	1	42,023	63,033	55,29
Vance		n/a				n/a				n/a		
Nake		n/a			5 1	23,050	38,950	30,288	24	25,500	43,100	34,11
Varren		n/a			1	23,080	37,034	23,080		n/a		
Nashington	1	24,060	28,608	26,403	-	n/a				n/a	<u> </u>	
Vatauga	5	28,023	47,433	37,925	13	23,500	36,425	23,500		n/a		1
Vayne	6	23,968	37,382	28,491	26	17,886	27,895	20,592	1	, ,	39,252	29 91

loccoccoccoccoccoccoccoccoccoccoccoccocc												
Wilkes	7	25,117	38,931	29,554		n/a			<u> </u>	n/a		
Wilson	2	28,428	47,988	29,910	part-time				2	37,644	63,612	37,914
Yadkin	1	28,561	42,873	42,873	4	18,754	28,132	19,579		n/a		
Yancey		n/a			20	part-time		varied		n/a		




Harnett	1	44,972	69,706	62,801	3	39,636	61,436	48,997	15	28,301	43,867	31,105	16	36,435	56,475	41,488
Haywood	1	48,842	73,263	66,675	6	37,505	56,259	46,979	28	28,539	42,808	30,282	2 7	34,345	51,518	40,264
Henderson		n/a			6	39,195	60,782	49,682	7	27,554	42,686	27,555	17	34,866	54,035	38,440
Hertford		n/a				n/a				n/a				n/a		
Hoke	1	45,286	63,988	59,419	2	41,075	58,039	46,186	8	26,478	37,412	27,576	8	35,483	50,136	39,085
Hyde		n/a			1	32,889	48,550	31,323	5	27,792	44,631	35,372	1	32,889	48,550	35,200
redell	1	42,658	66,163	57,253	12	37,274	57,812	53,431		n/a			18	35,635	55,270	42,860
lackson	1	54,497	106,851	87,655	4	36,886	72,321	42,660	4	27,525	53,976	27,525	5	35,129	68,877	39,041
Johnston	1	41,951	74,768	45,282	7	36,760	56,972	44,317	22	28,231	43,751	28,350	23	36,760	56,972	41,433
lones		n/a				n/a				n/a			5	33,462	42,252	33,775
_ee	1	54,406	76,169	vacant	3	47,539	66,554	55,058	6	30,320	42,448	31,951	7	39,712	55,596	42,922
_enoir	1	36,840	65,007	49,545	5	32,097	56,639	44,246	5	25,511	45,016	25,511	8	30,656	54,096	30,656
_incoln	1	45,656	69,659	60,278	4	35,672	54,413	38,693	26	29,266	44,658	29,690	7	35,072	54,413	36,462
McDowell		n/a				n/a				n/a				n/a		
Macon																
Madison	1		50,315	48,130	1		44,357	29,789	7		36,291	23,789	6		44,357	31,947
Martin		n/a				n/a			7	23,870	38,162	23,870	7	31,098	49,711	31,098
Mecklenburg	13	52,790	92,382	67,339	59	39,123	68,466	47,135	110	39,123	68,466	48,194	277	43,731	76,530	50,430
Mitchell		n/a				n/a			7	28,494	40,707	32,054	5	33,334	47,620	37,437
Montgomery	1	32,028	51,792	46,000	1	29,748	47,676	33,000	12	23,304	39,264	24,669	14	29,520	49,680	41,579
Moore		n/a			5	43,008	69,548	52,637		n/a			9	3,697	54,492	38,545
Nash		n/a			6	38,869	62,190	50,094		n/a			25	35,390	56,624	43,046
New Hanover	4	56,202	86,195	66,605	10	38,854	59,509	40,845	95	35,381	54,288	37,557	17	50,440	77,376	54,074
Northampton	1	40,320	71,148	64,456	1	34,830	61,461	41,400	18	27,290	48,156	31,596	10	33,171	58,534	36,359
Onslow	2	42,158	67,453	56,731	11	37,478	59,965	49,549	3	27,385	43,816	28,391	18	37,478	59,965	39,239
Orange	2	58,470	95,807	74,104	8	41,381	67,805	54,260	4	32,327	52,970	34,188	31	39,387	64,539	43,634
Pamlico	1	34,325	64,614	56,774	2	31,132	56,546	43,017	1	21,966	41,347	23,983	5	26,893	50,624	29,411
Pasquotank		n/a			T	n/a			9	24,103	33,745	24,468	8	33,143	46,400	32,935
Pender	1	42,911	68,658	58,696	2	37,068	59,309	47,594	5	27,661	44,257	28,354	9	37,068	59,309	34,496
Perquimans		n/a				n/a				n/a			1	33,547	49,848	35,428
Person	1	44,065	68,301	68,124	1	37,523	58,161	41,369	5	27,207	42,171	28,502	7	34,625	53,669	36,894
Pitt	2	49,060	77,542	56,887	7	42,625	67,369	51,299	12	29,293	46,297	29,715	27	38,809	61,339	44,427
Polk		n/a				n/a			7	24,231	39,705	28,306	² 1	26,716	43,777	31,719
Randolph	2	49,275	75,878	54,061	10	36,774	56,618	45,015		n/a			12	36,774	56,618	40,792
Richmond	1	38,404	55,892	54,581	3	33,368	48,547	44,591	4	25,183	36,653	25,183	11	21,860	31,844	22,427
Robeson	1	47,724	59,178	59,178	6	38,213	47,385	44,583	89	28,702	35,590	31,307	35	38,213	47,385	45,379
Rockingham		n/a			5	38,680	58,020	43,412		n/a			13	35,501	53,251	39,762
Rowan	1	48,361	76,801	63,407	5	36,016	57,182	43,379		n/a			17	34,293	54,437	39,662
Rutherford	1	n/a				n/a			5	25,363	38,218	25,363	3	34,173	51,490	36,073
Sampson	1	40,548	60,840	58,404	1	33,756	50,628	49,056	1	23,388	35,052	23,388	5	30,804	46,176	34,543
Scotland	2	37,536	53,040	47,466		n/a			4	26,196	37,008	26,682	7	34,308	48,080	36,492
Stanly	1	39,644	59,467	58,615	4	34,641	51,962	41,717	23	27,664	41,496	34,730	9	33,118	49,677	38,560

Stokes	200000				***************************************				***************************************							
Surry	2	38,796	65,208	52,746	4	34,020	56,892	44,721	37	27,600	45,216	31,293	² 18	32,616	54,300	37,247
Swain																
Transylvania	1	46,030	69,056	61,842	3	18.21	27.31	41,259	1	13.59	20.38	vacant	2	18.21	27.31	40,338
Tyrrell		n/a				n/a			1			26,263	1			31,697
Union	3	45,905	68,857	61,995	10	40,176	60,264	48,554	1	29,409	44,114	32,807	16	36,762	55,142	43,468
Vance		n/a				n/a			4	25,380	40,608	26,421	8	33,048	52,884	33,476
Wake	5	48,100	82,000	70,008	25	37,000	63,000	46,375	205	28,900	49,000	37,100	60	32,750	55,750	42,434
Warren	1	43,521	69,840	44,660	2	37,597	60,334	37,597	0	25446	40832	vacant	7	35,806	57,459	37,336
Washington		n/a				n/a			12	26,100	38,297	25,035	7	33,918	46,517	35,448
Watauga		n/a				n/a			3	28,023	43,435	28,589	3	38,135	59,109	41,993
Wayne	1	39,042	60,892	52,507	5	33,726	52,601	45,358	16	27,746	43,275	27,746	23	33,726	52,601	41,092
Wilkes	1	39,077	60,569	62,794	5	34,640	58,184	45,220	2	25,117	38,931	25,117	9	31,965	49,546	34,703
Wilson	1	41,340	69,876	55,572	4	35,928	60,756	40,293	37	29,796	50,340	42,550	23	35,928	60,756	38,915
Yadkin		n/a			1	34,469	51,704	34,639	1	26,028	39,042	30,347	3	34,469	51,704	39,542
Yancey		n/a				n/a				n/a				n/a		
;																
;																

^{2.} Reports Income Maintenance Caseworker II


Rowan		n/a			7	46,058	73,114	52,952	2	71,697	113,817	83,533		n/a	T	
Rutherford	4	22,964	34,602	23,993		n/a				n/a				n/a		
Sampson	2	19,452	29,172	24,978	5	38,736	58,128	40,656	2	51,024	76,536	62,322		n/a		
Scotland	4	21,888	30,924	22,158	1	42,960	60,696	44,028		n/a			1	28,656	40,500	29,376
Stanly	18	24,173	36,258	30,096	3 4	43,376	65,064	50,236		n/a			1	31,649	47,491	34,658
Stokes																
Surry	24	21,612	34,776	25,590	17	42,228	71,664	47,463		n/a				31,320	51,864	vacant
Swain										T			7-7		T	
Fransylvania	5	11.18	16.77	24,637	7	43,846	65,769	45,668		n/a			1	31,158	46,737	38,447
Tyrrell		n/a				n/a				n/a				n/a		
Union	30	23,543	35,314	28,627	9	47,999	71,998	59,247		n/a			2	32,162	48,244	33,526
Vance	3	21,288	37,188	25,152		n/a				n/a				n/a	T	
Wake	131	23,050	28,950	31,067	160	42,300	72,200	62,400	24	59,500	101,500	80,196	23	32,750	55,750	46,445
Warren	14	19,938	31,994	21,754	8	39,476	63,348	40,613		n/a	7		1	28,053	45,019	28,054
Washington	1	19,500	26,736	19,500		n/a				n/a				n/a		
Natauga	5	24,556	38,061	28,447		n/a				n/a				n/a		
Nayne	23	20,705	32,292	21,222	9	43,044	67,133	47,512		n/a				n/a		
Vilkes	10	21,388	33,151	23,784	9	39,077	60,569	45,227		n/a			2	27,219	42,189	30,232
Vilson	6	22,500	38,028	24,058	29	45,408	76,740	49,840	2	69,180	116,976	81,768	4	34,260	57,948	37,722
Y adkin		n/a			1	45,628	68,442	48,826		n/a				n/a		
/ancey		n/a				n/a				n/a				n/a		

Reports Nutritionist II
 Reports level "IV"



Iredell		n/a			3	28,459	44,140	30,470	2	44,620	69,207	56,419		n/a				n/a		
Jackson	1.5	33,456	65,597		1	33,456	65,597	33,456	1	36,886	72,321	41,480	part-time			20,479	1	51,902	101,763	59,619
Johnston	2	32,213	49,925	36,251	4	24,738	38,340	26,673		n/a			1	24,738	38,340	25,975		n/a		
Jones	1	36,649	46,151	36,649		n/a				n/a				n/a				n/a		
Lee		n/a			2	28,988	40,582	30,366		n/a				n/a			1	56,908	79,672	69,916
Lenoir		n/a			5	22,226	39,221	23,934		n/a				n/a				n/a		
Lincoln	1	35,672	54,413	37,669	<u> </u>	n/a				n/a			6	26,520	40,456	27,550	1	39,374		43,472
McDowell		n/a			1	n/a			1	n/a				n/a			1	42,642	62,668	43,716
Macon					<u> </u>											_	ļļ			
Madison	ļ	n/a			1	n/a			1	n/a				n/a			1			41,600
Martin		n/a				n/a				n/a				n/a				n/a		
Mecklenburg	8	38498	67372	51372	20	26,280	45,990	33,915		n/a				n/a			<u> </u>	n/a		
Mitchell		n/a				n/a				n/a				n/a		<u> </u>		n/a	1	
Montgomery	1	25,176	42,408	29,520	2	19,824	31,440	23,700	2	22,392	37,728	34,000	1	19,824	33,420	25,632	<u> </u>	n/a		
Moore	1	29,110	47,074	33,998		n/a			1	n/a				n/a			1	47,416		68,681
Nash		n/a			3	26,269	42,030	31,141	1	44,739	71,582	56,945		n/a			1	49,137	78,619	55,721
New Hanover		38,854	59,509	39,437	5	30,098	46,238	33,304	3	53,310	81,765	63,080		n/a			<u> </u>	68,661	105,206	70,041
Northampton	2	33,171	58,534	34,425	<u> </u>	n/a				n/a				n/a			1	34,830	61,461	40,391
Onslow		n/a			1	n/a				n/a				n/a	<u> </u>		1	64,900	103,841	71,148
Orange	1	45,677	74,846	51,705	1	41,381	67,805	43,917	2	52,969	86,797	65,916		n/a			<u> </u>	n/a		
Pamlico	<u> </u>	n/a				n/a				n/a				n/a			1	n/a	61,536	37,195
Pasquotank		n/a				n/a			1	n/a				n/a				n/a		
Pender	<u>.i</u>	n/a				n/a				n/a				n/a				n/a		
Perquimans		n/a				n/a				n/a				n/a				n/a		
Person	<u>.l</u>	n/a			1	29,484	45,700	30,960	1	36,045	55,869	43,500		n/a	.)	. j	JJ	n/a		
Pitt		n/a			6	32,171	50,852	39,651	2	51,416	81,262	61,277		n/a				n/a		
Polk		n/a			1	24,231	39,705	27,415	1	n/a				n/a	<u> </u>			n/a	1	
Randolph		n/a			3	27,435	42,245	29,482	1	51,730	79,685	58,783		n/a				n/a		
	1	27667	40260	30393	2	27,667	40,260	28,315		n/a				n/a			1	30,393	44,211	37,514
	1	31,873	39,522	31,873	5	27,117	33,625	30,588	1	n/a			1	23,947	29,694	25,863	<u> </u>	n/a		
Rockingham		n/a			3	26,077	39,116	32,182		n/a				n/a				n/a		
Rowan	2	34,293	54,437	44,619	4	25,531	40,528	28,214		n/a				n/a				n/a		
Rutherford		n/a				n/a				n/a				n/a			1	41,688		43,812
Sampson	1	25,620	38,424	25,620	6	25,620	38,424	27,506		n/a				n/a			1	46,536	69,804	50,686
Scotland		n/a				n/a				n/a			1	21,888	30,924	22,428		n/a		
Stanly	1	34,641	51,962	49,641	1 2	24,173	36,258	27,689		n/a				n/a			1	43,376	65,064	56,356
Stokes	<u> </u>				1				1											
Surry	3	32,616	54,300	35,532	7	24,492	39,588	27,029		n/a			2	21,612	34,776	27,546		n/a		
Swain	<u></u>																<u> </u>		_	
	1	33,813	50,719	vacant	<u> </u>	n/a			ļ	n/a				n/a			<u> </u>	n/a		
Tyrrell	.ļ	n/a			<u> </u>	n/a			1	n/a			1	n/a			ļļ	n/a		
	1	30,759	46,138	46,138	11	28,113	48,244	33,570	1	45,905	68,857	56,390	1	n/a			1		89,884	66,654
Vance		n/a			1	27,720	44,340	27,720	1	43,044	68,856	53,460		n/a			1	37,716	60,336	37,716
Wake	20	32,750	55,750	46,254	12	25,500	43,100	33,130	7	52,900	90,100	71,470	22	23,050	38,950	30,046		n/a		
Warren	1	28,053	45,019	28,053	1	28,053	37,034	28,053		n/a				n/a			1		54,722	42,000
Washington		n/a				n/a				n/a				n/a				n/a		
Watauga		n/a			<u> </u>	n/a				n/a				n/a			ļļ	n/a		
Wayne	1	30,590	47,710	30,590		n/a			1	43,044	67,133	46,353		n/a	<u> </u>		1	40,994	63,937	60,858

Wilkes	1	27,219	42,189	34,750	1	24,128	37,398	2,900		n/a			n/a		n/a	
Wilson	1	32,700	55,296	32,700		n/a				n/a			n/a		n/a	
Yadkin	1	28,581	42,873	28,581	3	28,581	42,873	29,974	1	34,469	51,704	39,340	n/a		n/a	T
Yancey		n/a				n/a				n/a			n/a		n/a	
															1	




Hoke	n/a			n/a			3	27,801	39,283	29,209	3	20,746	29,313	22,536		n/a		
Hyde	n/a			34,334	50,684	41,655	1	21,548	31,809	23,963	1	19,845	29,296	21,968		n/a		
Iredell	46,673	72,390	49,799	n/a	00,00	11,000		n/a	0.,000		<u> </u>	n/a	,		<u> </u>	n/a	-	+
Jackson	n/a	72,000	10,700	38,730	75,937	51,104	6	28,901	56,665	36,507	19	22,645	44,399	24,278	7	26,214	51,397	31,600
Johnston	77,689	138,646	95,978	47,872	85,324	64,812	2	28,231	43,751	35,221	15	19,848	30,764	22,339	2	25,851	40,064	28,850
Jones	n/a	100,010	00,070	n/a	00,021	01,012	1	26,556	33,463	26,556	2	22,417	27,779	22,417	 -	n/a	10,001	20,000
Lee	n/a			65,128	91,179	71,499	6	31,715	44,401	35,609	6	23,150	32,409	24,450	5	27,712	38,798	29,536
Lenoir	n/a			n/a	01,170	1,100		n/a			2	20,277	35,780	21,836		n/a	00,700	20,000
Lincoln	n/a		·	39,374	60,070	43,472	1	32,302	49,296	36,400	9	20,717	31,616	22,748	2	24,024	36,650	25,376
McDowell	n/a	 	·	44,814	65,585	51,370	3	23,484	34,516	26,262	4	18,312	26,920	21,000	2	20,232	29,734	20,232
Macon	11/4			77,017	00,000	01,070		20,404	04,010	20,202		10,012	20,020	21,000		20,202	20,704	20,202
Madison	n/a	-		<u> </u>		41,331	2			27,039		n/a			h	n/a		
Martin	n/a	-	 	n/a	+	41,001		n/a	-	27,000	4	17,554	28,064	22,586		n/a	-	+
Mecklenburg	n/a	-		77,061	134,856	114,146		n/a				n/a	20,004	22,000	39	23,083	40,396	30,862
Mitchell	n/a	-		n/a	104,000	114,140		n/a				n/a	-		00	n/a	40,000	30,002
Montgomery	n/a	-	-	41,400	69,684	51,887	1	26,094	42,408	26,094	4	19,632	31,512	22,584		n/a	-	+
Moore	57,634	93,199	73,271	57,634	93,199	70,000	5	26,403	42,696	33,649	12	18,765	30,344	28,925		n/a		
Nash	59,273	94,837	86,650	51,496	82,394	58,708	2	29,848	47,757	34,731	3	22,156	35,448	26,915	1	23,119	36,900	24,275
New Hanover	81,162		93,575	91,728	140,691	123,044	8	30,098	46,238	34,117	23	24,274	37,274	26,855	29	24,274	37,274	25,177
Northampton	n/a	124,505	90,010	n/a	140,031	123,044	0	n/a	40,230	34,117	6	17,591	31,042	20,033	2	19,394	34,224	20,382
Onslow	n/a	·		67,496	107,994	67,496	5	9,619	47,391	31,737	18	20,610	33,297	25,753	11	24,345	38,952	26,931
Orange	58,470	95,807	59,640	n/a	107,994	07,490	- 3	n/a	47,391	31,737	19	26,532	43,476	28,402	2	29,286	47,988	31,736
Pamlico	n/a	33,007	33,040	n/a			1	21,534	40,145	23,511	3	17,681	33,282	20,706		n/a	47,300	31,730
Pasquotank	n/a	-	-{	n/a			2	22,812	31,937	27,120	9	17,646	26,513	20,700	1	22,812	31,937	27,878
Pender	54,767	87,627	67,298	n/a				n/a	31,937	21,120	5	21,673	34,677	21,803	1	30,496	48,794	34,389
Perquimans	n/a	01,021	07,290	n/a				n/a			4	18,574	28,128	21,803	1	26,414	40,001	30,578
	n/a	-		n/a				n/a			4	22,255	34,495	24,288	<u>'</u>	n/a	40,001	30,370
Person Pitt	n/a	-		56,470	89,252	62,764	2	35,337	55,847	44,024		n/a	34,493	24,200	1	24,284	38,379	28,961
Polk	n/a		-	n/a	09,232	02,704	1	30,925	50,674	40,577	1	}	 	\$9.10/hr		n/a	30,379	20,901
Randolph	62,899	96,845	83,453	42,557	65,562	52,127	4	31,762	48,922	34,602	6	part-time 20,467	31,533	21,092		n/a		
	n/a	90,043	00,400		53,324	44,211		26,389	38,404	26,815	1	20,467	30,393	25,183				
Richmond Robeson	n/a	-	·	36,653 55,650	69,006	69,006	6	36,628	47,385	40,347	11	20,002	27,729	22,569		n/a n/a		
	n/a	-			09,000	09,000		n/a	47,300	40,347	5	19,145	28,718	21,051		n/a		
Rockingham	n/a			n/a	d recreation	director	4	28,168	44,715	32,202	2	19,145	30,173	24,914	3	24,305	38,580	26,800
Rowan		-		.};"	recreation	director	3	28,014	42,809	31,138	5		31,328	24,914	d d	28,041	42,209	28,363
Rutherford	n/a	ļ		n/a			4	24,468	36,696	27,165	3	20,792 n/a	31,320	21,051	3	n/a	42,209	20,303
Sampson	n/a			n/a			4		30,090	27,100		{	07.040	40.500				
Scotland	n/a	-		n/a	74 405	60.054	4	n/a	41.496	24.057	5	19,116	27,012	19,500		n/a		
Stanly	n/a	-	-}	47,458	71,185	68,251	4	26,448	41,490	31,957		n/a				n/a		
Stokes				40.004	70.000	50 500		04.400	20.500	07 707	ļ	40.000	24.044	04.400		00.504	00.070	05 540
Surry	n/a	ļ		46,224	78,660	59,520	5	24,492	39,588	27,797	5	19,980	31,944	21,186	6	22,524	30,276	25,512
Swain	nant time -	-	44.077	7/0				42.040	6F 760	E0 6E0	-	0.66	14.40	10.67	ļļ	2/2		
Transylvania	part-time		41,977	n/a		iooo dire ete	1	43,846	65,769	50,659	6	9.66	14.48	10.67	4.5	n/a		25 500
Tyrrell	n/a	107.077	04.040	.jj	,	ices director		n/a			ļ	n/a			1.5	part-time		35,522
Union	71,518	107,277	94,213	65,459	98,188	82,000		n/a				n/a	20 500	00.470		n/a	07.400	00.700
Vance	n/a	00.400	70.044	n/a	405.000	100.000		n/a	20.252	00.000	2	20,376	32,592	23,478	1	23,244		33,768
Wake	52,900	90,100	76,641	120,000	165,000	120,000	5	23,050	38,950	32,888		n/a			16	23,050	38,950	29,109

Warren	n/a	37,597	60,334	45,675	2	23,080	37,034	24,095		n/a			∤3	23,080	37,034	23,080
Washington	n/a	n/a				n/a			1	17,568	25,392	17,988	3	22,224	32,160	24,780
Watauga	n/a	54,232	84,059	87,455	5	29,285	54,131	35,239	8	22,488	43,435	26,674		n/a		
Wayne	n/a	60,567	94,483	65,224	6	26,425	41,214	28,457	14	17,034	21,273	26,567	4	22,827	28,508	35,602
Wilkes	n/a	n/a				n/a			3	18,960	29,388	23,802		n/a		
Wilson	n/a	45,408	76,740	56,760	3	21,468	47,988	34,356	6	20,472	34,596	20,472	1	21,468	35,300	23,220
Yadkin	n/a	32,897	49,346	38,210	1	23,688	35,532	23,588	2	23,688	35,532	24,404		n/a		
Yancey	n/a	n/a				n/a			1	19,815	29,624	23,315	1	13,412	20,050	23,338
1. 3 positions	3	 								-						-



Hertford	1	31,702	49,140	47,665	46,840	72,602	64,303	n/a				n/a		
Hoke	1	n/a			n/a			n/a				n/a		<u> </u>
Hyde		n/a			n/a			n/a				n/a		
Iredell	1	66,883	103,737	94,829	n/a			n/a				n/a		
Jackson	1	33,456	65,597	38,431	51,901	101,763	vacant	n/a				n/a		
Johnston	1	33,662	52,175	35,910	71,143	126,765	79,544			76,496		HR director		
Jones	1	n/a			46,151	58,622	53,327	n/a				n/a		
Lee	1	n/a			n/a			n/a				n/a		_
Lenoir	1	n/a			55,694	98,278	80,661	35,185	62,088	42,864		n/a		_
Lincoln	1	30,763	46,925	35,339	n/a	-		n/a				n/a		
McDowell	1	n/a			county ma	anager		33,258	48,878	37,200	1	23,484	34,516	25,620
Macon	1				1 3,			,	<u> </u>	,		1		.,
Madison	1	1		36,865	n/a			n/a		1		n/a		
Martin	1	27,265	43,584	27,265	n/a			n/a				n/a		
Mecklenburg	2	36,648	64,134	45,802	78,973	138,202	101,780	n/a			12	43,233	75,657	58,25
Mitchell	†	n/a	- 1		n/a	,		n/a			† - † · -	n/a	-,	
Montgomery	+	n/a					50,000	n/a			 	n/a		
Moore	+	n/a		1	n/a			n/a			1	39,009	63,082	50,404
Nash	+	n/a			n/a			42,690	68,304	46,000		n/a		1 7,10
New Hanover	3	38,854	59,509	44,089	n/a			n/a		10,000	1	50,440	77,376	57,748
Northampton	2	34,830	61,461	43,517	54,032	95,345	95,343	part-time		12,300	 	n/a	,	
Onslow	4	32,037	51,258	30,113	n/a			n/a			1	53,343	85,349	65,000
Orange	1	58,470	95,807	68,361	82,614	135,373	98,838	67,806	111,107	89,186	1 1	67,806	111,107	87,720
Pamlico	+	n/a			32690	61536	part-time	n/a	1,		 	n/a	,	
Pasquotank	1	33,143	46,400	35,039	n/a		part amo	43,000	55,000	50,000		n/a		
Pender	1	32,021	51,234	32,088	n/a			40,868	65,388	50,490	+	n/a		
Perquimans	+	n/a	0.,20.	02,000	n/a			n/a	00,000		 	n/a		
Person	1	34,625	53,669	43,122	63,266	98,062	73,500	n/a				n/a		
Pitt	+	n/a	00,000	10,122	99,117	156,657	111,491	n/a			1	51,416	81,262	55,185
Polk	1	23,078	37,816	27,432	39,470	64,676	50,525	part-time	-	23,887	 	n/a	01,202	- 00,100
Randolph	1	38,605	59,467	39,189	n/a			49,275	75,878	63,528	 	n/a	-	
Richmond	+	n/a	00, 107	00,100	n/a			n/a	10,070	00,020	 	n/a		-
Robeson	1	33,457	41,488	41,488	61,991	76,868	74,389	n/a			 	n/a		
Rockingham	1	32,498	48,747	37,831	n/a	7.0,000	1 1,000	46,180	69,272	49,188	1	40,479	60,720	42,315
Rowan	1	36,016	57,182	47,201	n/a			n/a	30,2.2	1.0,100	 	n/a	33,120	1.2,510
Rutherford	1	56,168	84,632	57,583	50,854	76,625	76,625	41,688	62,814	52,133	1	n/a		
Sampson	+	n/a	0.,502	0.,000	51,024	76,536	78,072	24468	36696	30576	see	assistant cou	ntv manag	er
Scotland	+	n/a			67,356	95,172	72,540	n/a	00000	000.0	1 300	n/a	, managi	<u>.</u>
Stanly	1	31,694	47,491	34,487	56,810	85,216	86,854	n/a		+	+	n/a		+
Stokes	+	01,004	71,701	7,701	30,010	00,210	00,004		-		+	11114		
Surry	2	30,012	49,572	34,776	n/a			n/a	-		+	n/a		
Swain	-	30,012	73,312	J - 7,770	li/a			II/a			 	I I I A		
Transylvania	+	n/a			58,760	88,129	81,308	n/a	-		 	n/a		
Tyrrell	+	n/a		-	n/a	00,128	01,000	n/a	+	-	+	n/a	-	-
Union	1	n/a			n/a			n/a		-	1	47,999	71,998	67,206

		22.224	40.400	00.070	50.040	00.004	00.004	40.044	00.050	00.444				
Vance	1	30,264	48,432	30,276	56,040	89,664	80,304	43,044	68,856	63,444		n/a		
Wake		n/a			n/a			n/a			2	39,200	66,750	49,320
Warren		n/a			47,982	76,997	vacant	n/a				n/a		
Washington		n/a			n/a			n/a				n/a		
Watauga		n/a			n/a			n/a				n/a		
Wayne	1	33,726	52,601	35,433	63,595	99,187	94,407	n/a			1	52,320	81,601	65,340
Wilkes	1	30,706	47,594	35,792	n/a			n/a				n/a		
Vilson	1	n/a			n/a			45,408	76,740	49,968		n/a		
Yadkin	1	n/a			n/a			n/a				n/a		
Yancey		n/a			n/a			n/a				n/a		





																					8
																					▩
Iredell	2	26,011	40,343	32,195	5	28,459	44,140	30,889	12	27,207	42,199	30,097		n/a				n/a			
Jackson	11	22,645	44,399	17,024	10	30,346	59,499	38,607		n/a				n/a				n/a			1
Johnston	9	25,851	40,064	27,331	28	28,231	43,751	32,593	1	23,671	36,686	24,856	3	28,231	43,751	30,129	0	29,498	45,720		7
Jones		n/a				n/a				n/a			1	27,779	35,023	30,481		n/a			
Lee	2	27,712	38,798	29,194	2	39,712	55,596	41,598	2	25,329	35,460	30,577		n/a				n/a			
Lenoir		n/a				n/a				n/a				n/a				n/a			1
Lincoln	6	25,251	38,501	28,215	9	27,872	42,515	33,239	4	24,024	36,650	24,612	6	25,251	38,501	27,778		n/a			1
McDowell		n/a				n/a	-	-		n/a			1	n/a			1	n/a	İ		7
Macon							1						1111							1	1
Madison	5			23,539	6		1	36,104	4			27,341	***************************************	n/a				n/a		1	
Martin	6	24,961	39,904	26,226	1	31,098	49,711	35,184	4	20,038	32,032	21,546	7	n/a			1	22,837	36,507	23,409	
Mecklenburg		n/a	1		164	31,924	55,867	39,596	168	28,040	49,070	34,262		n/a	1			n/a	-	1	
Mitchell	10	28,605	40,863	32,136		n/a	1	1		n/a			1	n/a	1			n/a	1	1	1
Montgomery	3	21,288	34,167	26,167	2	21,288	34,164	28,596		n/a			1	21,540	36,300	35,748	1	24,480	39,264	30,000	1
Moore	15	27,723	44,832	35,483	9	39,009	63,082	47,808	15	23,948	38,726	28,925	3	23,948	38,726	29,742	1	29,110	47,074	34,508	
Nash		n/a	1	1	2	27,412	43,859	34,189	2	29,848	47,757	40,176	1	25,174	40,278	27,071	1	29,848	47,757	36,671	
New Hanover	75	30,098	46,238	33,737	24	33,010	50,690	41,298	6	27,248	41,728	28,664		n/a				n/a			
Northampton	2	30,087	53,092	33,747	2	33,171	58,534	45,036	13	22,451	39,618	26,841		n/a				n/a	·	1	
Onslow	11	28,480	45,569	36,000	11	30,804	49,287	41,575	3	21,643	34,629	25,477	1	n/a				n/a	·	1	1
Orange	6	32,327	52,970	38,609	7	35,683	58,469	43,642	30	28,286	47,988	33,736		n/a				n/a	†	1	
Pamlico	1	n/a	1			n/a	1	1		n/a			2	24,490	38,220	26,738	1	24,392	45,916	33,497	
Pasquotank		n/a	1			n/a	1	1	10	21,521	33,745	27,638	3	21,521	35,553	27,067	1	26,686	37,361	37,202	
Pender		n/a	1			n/a	1			n/a			2	23,895	38,231	24,771	1	32,021	51,234	33,624	1
Perquimans		n/a	-			n/a	***************************************	-{		n/a			2	23,713	35,913	28,504		n/a		1	
Person	4	27,207	42,171	31,365	6	29,484	45,700	32,982		n/a			· † · · · · ·	n/a				n/a	-	1	
Pitt		n/a	1	1		n/a	†	· †	4	26,671	42,155	30,905	1 1	n/a		1		n/a	1	1	1
Polk	3	20,932	34,932	26,572	6	28,050	45,963	35,140		n/a				n/a				n/a	<u> </u>	1	\top
Randolph	6	22,568	34,757	24,886	7	28,808	44,366	31,772	14	24,898	38,334	29,187		n/a		1		n/a		1	
Richmond	9	21,860	40,260	32,293	2	28,996	42,200	38,501		n/a			2	21,860	31,844	28,656		n/a			1
Robeson		n/a	1			n/a				n/a			5	25,532	31,660	28,392	1	47,724	59,178	57,269	
Rockingham	1	n/a	1	1		n/a		1		n/a				n/a				n/a	1	1	-
Rowan	34	22,039	34,969	24,960	10	26,818	42,571	35,047	19	24,305	38,580	28,365		n/a				n/a	·	1	1
Rutherford	-	n/a	1	1		n/a	1	T	7	28,014	42,209		1	n/a	1	1		n/a	†	1	1
Sampson	8	22,308	33,480	26,273	3	26,820	40,248	26,908	12	21,312	31,968	23,987	1	23,388	35,052	30,112		n/a	†	1	+
Scotland	4	25,044	38,712		4	31,356	48,480	35,790	8	21,888	}	24,975	1	n/a	1	1		n/a	 	1	1
Stanly	2	24,173	36,258	32,065	2	28,937	43,405	40,677		n/a			1	24,173	36,258	32,008	1	27,664	41,496	37,451	
Stokes			1	1		1	·						1 1			1			1	1	1
Surry	1	21,612	34,776	23,976	5	25,500	41,352	28,313	24	23,544	37,872	26,852	1	n/a	-			n/a	-	1	
Swain			1	1		1	† · · · · · ·	1-1-1-				1	111		1		-	1	1	1	+
Transylvania	7	11.18	16.77	12.73	3	14.27	21.40	16.88	4	15.73	23.59	18.05	1111	n/a	1		1	n/a	†		1
Tyrrell		n/a		1		n/a	1	1		n/a		·		n/a	-	1		n/a	<u> </u>	1	
Union	3	28,113	42,171	36,218	5		55,142	45,319	10	30,759	46,138	37,822	5	29,409	44,144	34,219	2		44,114	32,840	
Vance	1	23,244			6		40,608		5	21,288		25,476		n/a	1			n/a	1	1	
Wake	27	\$ -	43,100		13		49,000		131	23,050	38,950			n/a	+			n/a	†	1	+
Warren	14		31,994		7		38,889		7	21,982	36,273		3		38,889	24,234		n/a	†	†	+
Washington		n/a	\ ,	1,,,,,		n/a	1		2	20,352	29,448		1		29,448		1		40,236	39.540	+
Watauga		n/a	1	+	7		47,433	35,486		n/a		, · 	+	n/a	,	1,55-		n/a	1,200	1-,0.0	+
Wayne	9	\ 	32,292	25 857	12		34,651	-4	19	22,827	28,508	35 802	+	n/a		1		n/a	+	†	+

Wilkes	1	23,178	35,926	29,460		5	25,117	38,931	29,273	1	21,388	34,511	22,795	n/	a	n	/a	}	
Wilson	1	17,808	30,072	20,000		3	24,696	41,772	24,896	3	24,696	41,772	24,896	n/	1	n	/a		
Yadkin	3	28581	42873	31812		3	29,925	44,888	39,772	1	21,577	32,365	26,410	n/	а	n	/a		
Yancey		n/a					n/a				n/a			n/	а	n	/a		



and a second		
and the second second		
and a second of the second of		
and the second s		
	e e e e e e e e e e e e e e e e e e e	e e e e e e e e e e e e e e e e e e e





•	***************************************	********	*******			********	********	******			***********	16.75 days after 5 years, 19.75 days after 10 years,	***************************************
	-											22.75 days after 15 years, 25.75 days after 20 years,	
Carteret	12	Χ	Χ	Χ	Χ	Х	Χ	Χ	Χ	Χ	3		30
												15 days after 5 years, 18 days after 10 years	
Caswell	14	X	Χ	Χ	Χ	Χ	Χ	Χ	Χ	Χ	3	10 days during first year, 12 days after 2 years, 15 days after	30
			1									5 years, 18 days after 10 years, 21 days after 15 years, 24	
												days after 20 years	
Catawba	11	X	Χ	Χ	Χ	Χ	Χ		Χ	Χ	3		30
												15 days after 5 years, 18 days after 10 years,	
												21 days after 15 years	
Chatham	12	X	Χ	Χ	Χ	Χ	Χ	Χ	Χ	Χ	3		30
												18 days after 6 years, 21 days after 12 years,	
				ļ					ļ			25 days after 18 years	
Cherokee	13-Jan	X	Χ	Χ	X	Χ	Χ	Χ	Χ	Χ	3		30
				ļ			ļ		ļ			15 days after 5 years, 18 days after 10 years,	
	40								ļ	·		21 days after 15 years, 24 days after 20 years	
Chowan	12	X	Χ	Χ	X	Χ	X	Χ	X	X	3		30
	·								ļ	ļ	ļ	18 days after 10 years, 21 days after 15 years,	
Clav	10		~	~		Х			Χ		3	24 days after 20 years 1 10 days during first year, 12 days after 2 years,	20
Clay	13	X	Χ	X	X	^	Χ	Χ	^	X		15 days after 5 years, 18 days after 10 years,	30
	-}								 	ļ	÷	21 days after 15 years, 18 days after 10 years,	
Cleveland	11-12	X	Χ	Χ	Χ	Χ	Χ	Χ	Х	Χ	3		30
Olevelaria		· · · · · · · · · · · · · · · · · · ·			· ^				 ^	···^	- 5	after 5 years, 18 days after 10 years, 21 days after 15 years,	
						}			}	}	÷	24 days after 20 years	
Columbus	12	X	Χ	Χ	Χ	Χ	Χ	Χ	Χ	Χ	3		30
									ļ <u>1.1</u>	ļ <u></u>	· · · · ·	15 days after 5 years, 18 days after 10 years,	
											1	21 days after 15 years	
Craven	11	Χ	Χ	Χ	Χ	Х	Χ	Χ	Χ	Χ	2		30
	·								†	†		15 days after 5 years, 18 days after 10 years,	
									1			20 days after 20 years	
Cumberland	12	X	Χ	Χ	Χ	Χ	Χ	Χ	Χ	Χ	3	9 days during first year, 12. days after 2 years,	30
]		15 days after 5 years, 18 days after 10 years,	
												21 days after 15 years, 24 days after 20 years	
Currituck	11	X	Χ	Χ	Χ	Χ	Χ	Χ	Χ	Χ	2		30
									1	1		17 days after 5 years, 20 days after 10 years,	
												23 days after 15 years, 26 days after 20 years	
Dare	12	X	Χ	Χ	X	Χ	Χ	Χ	X	Χ	3		30
				L					<u> </u>	l	1	20 days after 15 years	
Davidson	11-12	X	X	Χ	X	Χ	Χ	Χ	X	X	2-3	10 days during first year, 12 days after 3 years,	30

													15 days after 6 years, 18 days after 9 years	
Davie	12.5	Χ	Χ	Χ	Χ	Χ	Χ	Χ	Χ	Χ	3	0.5	10 days during first year, 12 days after 2 years,	30
													15 days after 5 years, 18 days after 10 years,	
													21 days after 15 years, 24 days after 20 years	
Duplin	11-12	Χ	X	Χ	X	Χ	Х	Х	X	X	2-3		10 days during first year 5 years, 15 days after 5 years, 18	30
													days after 10 years, 20 days after 15 years, 23 days after 20	
						1							years, 25 days after 25 years	
Durham	11-12	X	Χ	Χ	X	Χ	Χ		X	Х	2-3	1	11.87 days during first year, 13.87 days after 2 years,	30
						ļ	ļ						16.87 days after 5 years, 19.87 days after 10 years,	
,													22.87 days after 15 years, 25.87 days after 25 years	
Edgecombe	12	Χ	X	Χ	Χ	Χ	Χ	X	Χ	Χ	3		7.5 days during first year, 13.5 days after 1 year,	30
						ļ		ļ		ļ	ļ	ļ	16.5 days after 5 years, 19.5 days after 10 years,	
	10 = 11 =		ļ.,,-			 				ļ.,,		1.505	22.5 days after 15 years; 25 days after 20 years	-
Forsyth	10.5-11.5	Х	X	Х	Х	Х	Х		Х	Х	Х	1.5-2.5	12 days during first year, 14 days after 5 years, 17 days after	30
	40	· · · · · · · · · · · · · · · · · · ·	V		V	V		V	V	V		ļ	8 years, 20 days after 13 years, 23 days after 18 years	00
Franklin	12	Χ	X	Χ	X	Χ	X	X	X	Х	3	ļ	12 days during first year, 13.5 after 2 years,	30
				} }	ļ	ļ	ļ	ļ	ļ	ļ		ļ	16.5 days after 5 years, 19.5 days after 10 years,	
Cooton	10	~	V	~	V	V	- V	V	- V	- V		ļ	22.5 days after 15 years, 25.5 days after 20 years	20
Gaston	12	Х	X	Χ	X	Χ	X	X	X	X	3	ļ	12 days during first year, 14 after 2 years,	30
			}			ļ	ļ	ļ		ļ		ļ	17 days after 5 years, 20 days after 10 years, 23 days after 15 years, 26 days after 20 years	
Gates						}			ļ		÷	ļ	23 days after 13 years, 20 days after 20 years	
Graham				}	ļ	<u> </u>	}	}	}	ļ	+	<u> </u>		·
Granville	12	Χ	Χ	X	Χ	Χ	Χ	Х	Χ	Х	3	<u> </u>	12 days during first year, 14 days after 2 years,	30
					····	 ^``	ļ?	 ^-	 	∤ ``	†	}	16.8 days after 5 years, 20 days after 10 years,	+
						}	ļ		·	·	+		23 days after 15 years, 26 days after 20 years	+
Greene	11-12	Χ	Χ	Χ	Х	Χ	Χ	Χ	Χ	Χ	2-3	÷	12 days during first year, 13.5 days after 2 years, 16.5 days	30
	1												after 5 years, 19.5 days after 10 years, 22.5 days after 15	
													years, 25.5 days after 20 years	
Guilford	12	Χ	Χ	Χ	Χ	Χ	Χ	Χ	Χ	Χ	3	<u> </u>	12 days during first year, 15 days after 5 years, 18 days after	30
				-									10 years, 21 days after 15 years, 24 days after 20 years	
Harnett	10-11	Χ	Х	Χ	Χ	Χ	Χ	Χ	Χ	Χ	1-2	†	10 days during first year, 12 days after 2 years, 15 days after	30
													5 years, 18 days after 10 years, 21 days after 15 years, 24	
													days after 20 years	
Haywood	11-12	Χ	Χ	Χ	Χ	Χ	Χ	Χ	Χ	Χ	2–3	<u> </u>	10 days during first year, 12 days after 2 years, 15 days after	30
-													5 years, 18 days aftere 15 years, 21 days after 15 years, 24	
													days after 20 years	
Henderson	11	Χ	Χ	Χ	Χ	Χ	Χ	Χ	Χ	Χ	2		10 days during first year, 12 days after 2 years,	30
				L		1					1		15 days after 5 years, 18 days after 10 years,	1
													21 days after 15 years, 24 days after 20 years	


lertford	12		X	X	X		X			X			11.5 days after first year, 14 days after 2 years,	:20
ieriiora	IZ	X	^	^	^	Χ	^	Х	Х		Χ	3	20 days after 5 years, 23 days after 10 years,	30
			 				<u> </u>			ļ	 		25.5 days after 20 years	÷
Hoke	12	X	Χ	Χ	Χ	Χ	Χ	Χ	Χ	Χ	3		10 days during first year,15 days after 4 years, 18 days after	30
IORE	12	^	^	^	^	^	^	^	^	^	3		14 years, 20 days after 20 years.	30
Hyde	12	X	Χ	Χ	Χ	Χ	Χ	Χ	Χ	Χ	3		12 days during first year,13 days after 2 years,	30
iyuc	12	- ^-				^		_^_			-		17 days after 5 years, 19 days after 10 years	
		-											23 days after 15 years, 25 days after 20 years	·
redell	11-12	X	Χ	Χ	Χ	Χ	Χ	Χ	Χ	Χ	2-3		10 days during first year, 12 days after 2 years,	30
	· · · · -												15 days after 5 years, 18 days after 10 years,	1
	1	-		İ		 	 	·	!	<u> </u>			21 days after 15 years, 24 days after 20 years	†
lackson	11-12	Х	Χ	Χ	Χ	Χ	Χ	Χ	Χ	Χ	2-3		10 days during first year, 12 days after 2 years,	30
	1	+					 	†	 	†	1		15 days after 5 years, 18 days after 10 years,	· [
	1	-			-		<u> </u>	1		<u> </u>			21 days after 15 years, 24 days after 20 years	†
Johnston	11-12	X	Χ	Χ	Χ	Χ	Χ	Χ	Χ	Χ	2-3		12 days during first year,15 days after 5 years,	30
	1										1		18 days after 10 years, 20 days after 15 years	İ
lones	11-12	X	Χ	Χ	Χ	Χ	Χ	Χ	Χ	Χ	2-3		7.83 days during first year, 9.17 days after 2 years,	30
	1			1									11.17 days after 5 years, 13.17 days after 10 years,	
													15.17 days after 15 years, 17.17 days after 20 years	
_ee	11-12	X	Χ	Χ	Χ	Χ	Χ	Χ	Χ	Χ	2–3		15.75 days during first year, 18.75 days after 5 years,	30
													21.75 days after 10 years, 24.75 days after 15 years,	
													27.75 days after 20 years]
_enoir	12	X	Χ	Χ	Χ	Χ	Χ	Χ	Χ	Χ	3		12 days during first year, 14 days after 2 years,	30
	{												17 days after 5 years, 20 days after 10 years,	
										<u> </u>	<u>L</u>		23 days after 15 years, 26 days after 20 years	.j
incoln	12	X	Χ	Χ	Χ	Χ	Χ	Х	Χ	Х	3		10 days during first year, 12 days after 2 years,	30
											ļ		15 days after 5 years, 17 days after 10 years,	
	<u> </u>						ļ			ļ	ļ		21 days after 15 years, 24 days after 20 years	
McDowell	12	X	Χ	Χ	Χ	Χ	Χ	Χ	Χ	X	3		10 days during first year, 12 days after 2 years,	30
	-{		ļ		ļ	ļ	ļ	ļ	ļ	ļ	ļļ		15 days after 5 years, 18 days after 10 years,	
	}				ļ	ļ	ļ		ļ	ļ	ļļ		21 days after 15 years, 24 days after 20 years	ļ
Macon	10		~~~	~~~	- V	~~~	· · ·		V	X	-		11.75 days during first year 10.75 days after 0	30
Madison	12	X	Х	Χ	Х	Χ	Χ	Χ	^	^	3		11.75 days during first year, 13.75 days after 2 years,	30
	 			ļ			ļ			ļ	ļļ		16.75 days after 5 years, 19.75 days after 10 years,	ļ
Martin	11	X	X	X	X	Χ	X	X	X	X	2		22.75 days after 15 years, 25.75 days after 20 years 11.5 days during first year, 14 days after 2 years,	30
viai III i	11	^_	^	^	^	^		^	^				11.5 days during first year, 14 days after 2 years, 17 days after 5 years, 20 days after 10 years,	JOU
	}	+											23 days after 15 years, 25.5 days after 20 years	
/lecklenburg	10	X	Х	Х	Х	Х	Х		Х	Х	2		10 days during first year, 12 days after 2 years,	30
	, , ,							i					is days during mot year, iz days after z years,	,00

									:	:	:		21 days after 15 years, 24 days after 20 years	:
Mitchell	12	X	Χ	Χ	Х	Χ	Χ	Х	Х	Χ	3		5 days during first year, 10 days after 2 years,	30
	12					· · · · · ·							12 days after 5 years, 14 days after 10 years,	
									ļ				18 days after 15 years, 21 days after 20 years	
Montgomery	12	X	Χ	Χ	Х	Χ	Χ	Х	Χ	Χ	3		12 days during first year, 15 days after 2 years,	30
	14			····^				^			3		18 days after 5 years, 21 days after 10 years,	30
			 			 			 				24 days after 15 years, 27 days after 20 years,	+
									 		 		30 days after 25 years	
Moore	11-12	X	Χ	Χ	X	Χ	Χ	Х	X	Х	2–3		12 days during first year, 13.5 days after 2 years,	30
	11-12	^	^	^	^	^	^	^		^	2-3		16.5 days after 5 years, 19.5 days after 10 years,	30
									 				22.5 days after 15 years, 25.5 days after 20 years	
Nash New Hanover Northampton	11-12	X	Х	Х	X	Х	Χ	Х	Х	Х	2-3		12 days during first year, 14 days after 2 years,	30
	11-12	^_	_^_	^	_^_	^		^		^	2-3		17 days after 5 years, 20 days after 10 years,	30
			}	ļ					 	ļ			22.75 days after 15 years, 25.75 days after 20 years	
	11 12	X	Х	Х	Х	Х	Х	Х	Х	Х	2-3		10 days during first year, 12 days after 2 years,	40
	11-12	^	^	^	^	^	^	^		^	2-3			40
	·		}			ļ			ļ	ļ	ļ		15 days after 5 years, 18 days after 10 years,	
	40			Х		Х		V	Χ		3		20 days after 15 years, 24 days after 20 years	30
	12	X	Χ	Χ	X	Λ	Χ	Χ		Χ	3		11 days during first year, 13 days after 2 years,	30
					ļ	ļ			ļ	ļ	 		16 days after 5 years, 19 days after 10 years,	
	40					· · · · ·			ļ				22 days after 15 years, 26 days after 20 years	
Onslow	16	X	Χ	Χ	X	Χ	Χ	Χ	X	Χ	3	4	13.5 days during first year, 16.5 days after 5 years,	no data
			}		ļ	ļ			ļ	ļ	ļ		19.5 days after 10 years, 21 days after 15 years,	
	40			······	V	~				· · · · · ·			22.5 days after 20 years	20
Orange	12	X	Х	Χ	Х	Х	Χ		Χ	Х	3	1	15.7 days during first year, 18.2 days after 2 years, 21.7 days	30
													after 5 years, 25.3 days after 10 years, 29.0 days after 15	
	40								ļ				years, 28.8 days after 20 years; 32.5 days after 25 years	
Pamlico	12	X	Χ	Χ	X	Χ	Х	Х	Χ	Χ	3		10 days during first year, 12 days after 2 years,	30
					ļ				ļ	ļ	ļļ		15 days after 5 years, 18 days after 10 years	
	4.0								ļ <u>.</u>	ļ.,,	 		20 days after 20 years	
Pasquotank	12	X	X	X	X	Χ	Χ	Х	Χ	Χ	3		10 days during first year, 11 days after 2 years'	30
	<u> </u>		ļ			ļ			ļ	ļ	ļļ		12 days after 4 years, 14 days after 6 years,	
Dondor	40						V			V			16 days after 9 years, 18 days after 12 years	30
Pender	12	X	Χ	Χ	X	Χ	Χ	Χ	Χ	Χ	3		10 days during first year, 12 days after 2 years,	.3U
									ļ		ļļ		15 days after 5 years, 18 days after 10 years,	
D													21 days after 15 years, 24 days after 20 years	00
Perquimans	varies	X	Χ	Χ	X	Χ	Χ	Χ	Χ	Х	X ²		10 days during first year, 12 days after 2 years,	30
									ļ		<u> </u>		15 days after 5 years, 18 days after 10 years,	
									ļ	ļ	ļ		21 days after 15 years, 24 days after 20 years	
Person	12	X	Χ	Χ	X	Χ	Χ	Χ	Χ	Χ	3		12 days during first year, 15 days after 5 years,	30
			1	<u> </u>					<u> </u>				18 days after 10 years, 20 days after 15 years,	

												21 days	after 20 years	
Pitt	12	X	Χ	Χ	Х	Χ	Χ	Х	Χ	Х	3		ays during first year, 13.5 days after 2 years,	30
	· · · · · · · · · · · · · · · · · · ·										1		ys after 5 years, 19.5 days after 10 years,	1
							<u> </u>		 	 	1		ys after 15 years, 25.5 days after 20 years	
Polk	11-12	X	Χ	Χ	Χ	Χ	Χ	Χ	Χ	Χ	2–3	12 days	during first year, 15 days after 5 years,	30
											1	18 days	after 10 years, 20 days after 15 years	
													after 20 years, 25 days after 25 years	<u> </u>
Randolph	11	X	Χ	Χ	Χ	Χ	Χ	Χ	Χ	Χ	2		during first year, 15 days after 5 years,	30
]									after 10 years, 21 days after 20 years	
Richmond	13	X	Χ	Χ	Χ	Χ	Χ	Χ	Χ	Χ	3		during first year, 14 days after 2 years, 17 days after	30
												5 years,	, 19 days after 10 years, 23 days after 15 years. 26	
													ter 20 years	
Robeson	12	X	X	Χ	X	Χ	Χ	Χ	Χ	Χ	3		during first year, 15 days after 5 years,	30
													after 10 years, 21 days after 15 years,	
													after 20 years, 27 days after 25 years	ļ
Rockingham	11-12	X	Χ	Χ	X	Χ	Χ	Χ	X	Х	2-3		during first year, 14 days after 2 years,	30
					ļ		ļ		ļ	ļ	ļļ	17 days	after 5 years, 20 days after 10 years,	ļ
													after 15 years, 26 days after 20 years	ļ
Rowan	11-12	X	Χ	Χ	X	Χ	Χ	Χ	Χ	Χ	2–3		during first year, 12 days after 2 years,	30
			}		ļ		ļ		ļ	ļ			after 5 years, 18 days after 10 years,	ļ
Rutherford	11-12		Χ	Χ	V	Χ	X	Χ	Х	· ·	2-3		after 15 years	28
Rutherioru	11-12	X	^	^	X	^	^	^	^	X	2-3		during first year, 12 days after 2 years, after 5 years, 18 days after 10 years	20
	-}		}				ļ		ļ	ļ	·		after 15 years	ļ
Sampson	11-12	X	Χ	Χ	Х	Χ	Χ	Χ	Χ	Χ	2-3		during first year, 12 days after 2 years, 15 days after	30
odin poori		^		^	,								, 18 days after 10 years, 21 days after 15 years, 24	
													ter 20 years	
Scotland	12	X	Χ	Χ	Χ	Χ	Χ	Χ	Χ	Χ	3		during first year, 12 days after 2 years,	30
						†	†		1	†	1		after 5 years, 18 days after 10 years	
							<u> </u>						after 15 years	-
Stanly	11	X	Χ	Χ	Χ	Χ	Χ	Χ	Χ	Χ	2	10 days	during first year, 12 days after 2 years,	30
												15 days	after 5 years, 18 days after 10 years,	
												21 days	after 15 years	
Stokes	1						ļ		ļ	ļ				ļ
Surry	11-12	X	Χ	Χ	X	Χ	Χ	Χ	Χ	Χ	2-3		during first year, 13.5 days after 2 years,	30
									ļ	ļ			ys after 5 years, 19.5 days after 10 years,	
									ļ		ļļ	22.5 day	ys after 15 years, 25.5 days after 20 years	ļ
Swain	44.45		 ,,-				ļ.,,		 	 				
Transylvania Transylvania	11-12	X	Χ	Χ	X	Χ	Χ	Χ	X	X	2–3		during first year, 12 days after 3 years,	30
	1		1	:		1	<u> </u>		<u> </u>		<u> </u>	15 days	after 5 years, 18 days after 10 years,	1

***************************************	***************************************												20 days after 15 years, 24 days after 20 years	
yrrell	12	X	Χ	Χ	Χ	Χ	Χ	Χ	Χ	Χ	3		6 days during first year, 12 days after 1 year,	30
													15 days after 2 years, 17 days after 5 years,	
													20 days after 10 years, 23 days after 15 years	
Inion	11-12	X	Χ	Χ	Χ	Χ	Χ	Χ	Χ	Χ	2–3		12 days during first year, 14 days after 2 years,	30
													17 days after 5 years, 20 days after 10 years,	
													23 days after 15 years, 26 days after 20 years	
ance/	12	X	Χ	Χ	Χ	Χ	Χ	Χ	Χ	Χ	3		12 days during first year, 14 days after 2 years	30
													17 days after 5 years, 20 days after 10 years,	
													22 days after 15 years	
Vake	12	X	Χ	Χ	Χ	Χ	Χ	Χ	Χ	Χ	3		12 days during first year, 14 days after 2 years,	30
				<u> </u>		<u> </u>					<u> </u>		17 days after 8 years, 20 days after 10 years,	
													23 days after 15 years, 26 days after 25 years	
Varren	12-13	X	Χ	Χ	Χ	Χ	Χ	Χ	Χ	Χ	2–3	1	11 days during first year, 13 days after 2 years,	30
													16 days after 5 years, 19 days after 10 years,	
													22 days after 15 years, 25 days after 20 years	
Vashington	13	X	Χ	Χ	Χ	Χ	Χ	Χ	Χ	X	3	1	10 days during first year, 12 days after 2 years,	30
													15 days after 5 years, 18 days after 10 years,	
									ļ				21 days after 15 years, 24 days after 20 years,	
											1		27 days after 25 years	
√atauga	11-12	X	X	Χ	Х	Χ	Χ	Χ	Χ	Х	2-3		12 days during first year, 15 days after 5 years, 18 days after	30
				ļ 						ļ			10 years, 21 days after 15 years, 24 days after 20 years	
Vayne	11	X	Χ	Χ	Χ	Χ	Χ	Χ	Χ	X	2		12 days during first year, 14 days after 2 years	30
						ļ			ļ	ļ	ļļ		17 days after 5 years, 20 days after 10 years	
									ļ	ļ	<u> </u>		23 days after 15 years, 26 days after 205 years	<u> </u>
Vilkes	11-12	X	Χ	Χ	Χ	Χ	Χ	Χ	Χ	X	2–3		10 days during first year, 12 days after 2 years,	30
	{		ļ				ļ		ļ	ļ	ļļ		15 days after 5 years, 18 days after 10 years,	
			ļ <u>.</u>	ļ <u>.</u>	ļ <u>.</u>	ļ <u>.</u>	ļ <u>.</u>	ļ <u>.</u>	ļ <u>.</u>	ļ <u>.</u> ,	<u> </u>		21 days after 15 years, 24 days after 20 years	
Vilson	12	X	Χ	Χ	Χ	Χ	Χ	Χ	Χ	X	3		12 days during first year, 14.25 days after 2 years,	30
	}		}		ļ	ļ	ļ		ļ	ļ	ļļ		16.5 days after 5 years, 19.5 days after 10 years,	ļ
مان الم	40										+ +		22.5 days after 15 years, 25.5 days after 20 years	20
'adkin	12	Х	Х	Х	Х	Х	Х	Х	Х	Х	3		12 days during first year, 15 days after 5 years, 18 days after	30
/onoov	13			~		v		~				4	10 years, 21 days after 15 years, 24 days after 20 years	20
'ancey	13	X	Χ	Х	X	Χ	Χ	Х	Χ	Х	3	T	10 days during first year, 12 days after 2 years,	30
				}		 			<u> </u>	ļ			15 days after 5 years, 18 days after 10 years,	
	{		1	1	1	1	:	1	1	1	1 1		21 days after 15 years, 24 days after 20 years	1

^{2.} Number varies



Jackson	yes	yes	yes	no	12	no limit	yes	yes	yes	no
Johnston	yes	yes	yes	ves	12	no limit	yes	yes	yes	no
Jones		(yes	12	no limit	yes		yes	no
_ee	yes yes	yes	yes yes	no	12	12	yes	yes		no
_enoir		yes			12	no data		yes	yes	
	no	no	no	no	12	no limit	yes	yes	yes	no
_incoln VicDowell	yes yes	yes	yes	no	no data	no data	yes	yes	yes	yes
	yes	yes	yes	yes	110 Uala	110 uata	yes	no	no	no
Macon					10	no doto				
Madison	yes	yes	yes	no	12	no data	yes	yes	yes	yes
Martin	yes	yes	yes	no	12	no limit	no data	yes	no	no
Mecklenburg	yes	yes	yes	no	12	no limit	yes	yes	yes	no
Mitchell	no	no	no	no	12	no data	yes	no	yes	no
Montgomery	yes	yes	yes	yes	no data	no data	yes	yes	yes	no
Moore	no	yes	yes	no	12	no limit	yes	yes	yes	no
Nash	yes	yes	yes	yes ¹	12	no limit	yes	yes	yes	no
New Hanover	yes	yes	yes	yes	12	no data	yes	yes	yes	yes
Northampton	yes	yes	no	no	32	no data	yes	yes	yes	no
Onslow	yes	yes	yes	no	12	no limit	yes	yes	yes	no
Orange	yes	yes	yes	no	12	no limit	yes	yes	yes	no
Pamlico	yes	yes	yes	no	12	no data	yes	yes	yes	yes
Pasquotank	yes	yes	yes	no	12	no limit	yes	no	yes	no
Pender	yes	yes	yes	yes	12	no limit	yes	yes	yes	no
Perquimans	yes	yes	yes	no	12	no limit	yes	no	yes	no
Person	no	no	no	no	12	no limit	yes	yes	yes	no
Pitt	yes	yes	yes	no	12	no limit	yes	yes	yes	no
Polk	yes	yes	yes	no	12	no limit	yes	no	yes	no
Randolph	yes	yes	yes	no	12	no limit	yes	yes	yes	no
Richmond	no	no	no	no	12	no data	yes	yes	yes	no
Robeson	no	no	no	no	12	no limit	yes	yes	yes	no
Rockingham	yes	yes	yes	no	12	no limit	yes	yes	yes	no
Rowan	yes	yes	yes	no	12	no limit	yes	yes	yes	no
Rutherford	no	no	no	no	12	no limit	yes	no	yes	no
Sampson	yes	yes	yes	no	12	no limit	yes	yes	yes	no
Scotland	no	no	no	no	12	no limit	yes	yes	yes	no
Stanly	no	no	no	no	12	no limit	yes	yes	yes	no
Stokes	· · · · · ·				†		<i>y</i>	,,,,,		
Surry	yes	yes	no	no	12	no limit	yes	yes	yes	no
Swain	,	, 00			+		,	, 00	,,,,,,	
Transylvania	yes	yes	yes	no	12	no limit	yes	yes	yes	no
Tyrrell	no	no	no	no	12	no limit	yes	no	yes	no
Jnion	yes			no	12	no limit	yes	yes	yes	
Vance	no	yes no	yes no	no	12	no limit	yes	no	yes	yes no
Vance Wake	-{			}	12	no data				
Warren	no ves	no vec	no ves	yes	12	no data no limit	yes	no	no ves	no no
	yes	yes	yes	no			yes	yes	yes	no
Nashington	yes	yes	no	no	12	no limit	yes	no	yes	no
Natauga Natauga	yes	yes	yes	yes	12	no limit	yes	no	yes	no
Nayne ••••	yes	yes	yes	yes	12	no limit	yes	yes	yes	yes
Vilkes	yes	yes	yes	yes	no data	no limit	yes	yes	yes	no
Nilson	yes	yes	yes	no	12	no limit	yes	yes	yes	yes


,,,,,,,,,,,,,,,,,,,,,,,,,,,,,,,,,,,,,			***************************************				~~~~	***************************************	*************	***************************************
Yadkin	yes	yes	yes	yes	12	no limit	yes	yes	yes	no
Yadkin Yancey	yes	yes	yes no	yes no	12 12	no limit no limit	yes yes	yes no	yes yes	no no
Yancey	yes	yes		no	12 12	1	yes yes			no no
Yancey 1 . Health Insur	yes ance if wor	yes rk 30 hou	urs or more	no schedule		no limit no limit				

January 2014								
	Reimburse		,		_ !			
	Mileage	Meals/Day	0.4 -6 04-4-	Number of			ompensation	Januarita Day Blan
County Alamance	Rate 56.5¢	In-State 30	Out-of-State 30	Budget 1022	Filled 986	Provided no	Basis n/a	Longevity Pay Plan 2.5% after 5 years; 4.0% after 10 years;
- Idilialice	30.5¢	30	100	1022	900	110	II/a	5.0% after 15 years; 6.0% after 20 years;
Alexander	56.5¢	38	38	268	266	yes	cash	none
Alleghany	40.5¢	40	40	106	106	yes	both	8 2.0% after 1 year
Anson	56.5¢	no data	no data	no data	236	yes	cash	1.0% after 3 years;2.0% after 5 years;
								4.0% after 10 years; 6% after 15 years;
								8.0% after 20 years, max \$1,600
Ashe	28.5¢	actual costs	actual costs	208	205	yes	cash	2.5% Increase (one-step) after 4, 7, 9, 11 and 13 years
Avery	45.0¢	36	36	196	196	yes	time off	25% bi-weekly pay after 10 years; 50% after 15 years;
								75% after 20 years; 100% after 25 years
Beaufort	55.5¢	31.75	31.75	312	299	yes	no data	none
Bertie	56.5¢	38	38	149	138	yes	time off	\$200 after 0 years; \$400 after 5 years;
								\$600 after 10 years; \$800 after 15 years
								\$1000 after 20 years
Bladen	56.5¢	no data	no data	374	357	yes	cash	1.5% after 5 years; 2.25% after 10 years;
								3.00% after 15 years; 4.00% after 20 years;
								5.00 % after 25 years; 6.00% after 30 years
Brunswick	56.5¢	51	51	940	919	yes	cash	1.0% after 5 years; 1.5% after 10 years;
								2.25% after 15 years; 3.25% after 20 years;
								4.5 % after 25 years
								\$100 less than 1 year; 1.0% after 1 year, 3.0% after 2 years, 4.0% after 5 years; 5.0% after 10 years; 6.0%
Buncombe	IRS	actual costs	actual costs	1425	1383	yes	time off	after 15 years; 7.0% after 25 years
Burke	45.0¢	no data	no data	no data	no data	yes	both	2.0% after 10 years; 4.0% after 15 years;
								6.0% after 20 years
Cabarrus	56.5¢	46	83	1080	1019	no data	no data	none
Caldwell	IRS	33	39	505	503	yes	both	\$400 after 5 years, increase by \$50 per year after that
Camden	no data	actual costs	actual costs	no data	no data	yes	time off	1 1.0% after 3 years; 1.5% after 5 years; 2.0% after 10 years; 2.5% after 15 years; 3.0% after 20 years
Carteret	IRS	no data	no data	413	404	yes	no data	\$50 first year plus \$20 for each additional
				1				year of service
Caswell	IRS	30	30	229	229	yes	both	1.0% after 5 years; 2.0% after 10years; 3.0% after 15 years; 4.0% after 20 years
Catawba	IRS	35	35	1104	1035	yes	cash	\$500 after 5 years, \$650 after 10 years, \$800 after 15 years, \$1,000 after 20 years \$1,500 after 25 years
Chatham	55.5¢	30	30	496	475	yes	cash	none
Cherokee	56.5¢	30	30	299	293	yes	both	1.0% after 5 years; 1.5% after 10 years;
				ļļ				2.25% after 15 years; 3.25% after 20 years
				ļļ				4.0% after 25 years
Chowan	55.5¢	36	36	127	127	yes	no data	none
Clay	50.5¢	30	30	202	no data	yes	cash	none
Cleveland	51.0¢	36.35	38.75	821	789	no	n/a	1.5% after 10 years; 2.25% after 15 years;
								3.25% after 20 years; 4.5% after 25 years
Columbus	56.5¢	35.15	actual cast	530	490	yes	time off	1.00% after 5 years; 1.5% after 10 years;
				ļļ.				2.25% after 15 years; 3.25% after 20 years
								4.50 after 25 years
Craven	IRS	actual cost	actual cost	no data	no data	yes	cash	\$200 after 5 years then additional \$25/year. Maximum of \$1,000 annual
Cumberland	IRS	actual costs	actual costs	2353	2168	no	n/a	0.75% after 3 years; 1.0% after 5 years;
				ļļ				1.25% after 7 years; 1.5% after 10 years;
				<u> </u>				2.25% after 15 years; 3.25% after 20 year. Hired before 6/30/2012
Currituck	51.0¢	39	46	370	361	yes	cash	4.0% after 5 years; 6.0% after 8 years;
				<u> </u>				8.0% after 11 years; 10.0% after 14 years;
				ļļ				12.0% after 17 years
Dare	IRS	per diem	per diem	733	719	yes	cash	6 1.0% after 5 years; 2.0% after 10 years;
								3.0% after 15 years
Davidson	52.0¢	40	40	1372	1087	yes	cash	\$35 per year after 3 years; \$50 per year after 10 years; \$75 per year after 20 years
Davie	45.0¢	actual cost	actual cost	304	301	yes	cash	\$50 after first year, \$30 additional per year after first year
Duplin	IRS	varies	varies	507	no data	yes	both	1.5% after 10 years; 2.25% after 15 years; 3.25% after 20 years; 4.50% after 25 years
Durham	56.5¢	51	51	1976	1826	yes	both	none
Edgecombe	55.5¢	actual cost	actual cost	no data	no data	yes	no data	2.5% after 5 years; 4.0% after 10 years;

	Reimburse	ments					7	
	Mileage	Meals/Day		Number of	Positions	On Call Cor	npensation	
County	Rate	In-State	Out-of-State	Budget	Filled	Provided	Basis	Longevity Pay Plan
								5.0% after 15 years; 6.0% after 20 years;
								6.5% after 25 years
Forsyth	56.5¢	35	45	2297	2053	yes	both	\$578 after 7 years, increases \$40 per year to maximum of \$2,000
Franklin	IRS	30	68	483	453	yes	both	\$300 after 3 years; \$400 after 8 years;
								\$500 after 13 years; \$600 after 17 years;
								\$700 after 21 years; \$800 after 26 years;
								\$900 after 30 years; \$1,000 after 34 years;
								\$1,100 after 38 years; \$1,200 after 41 years
Gaston	50.0¢	no data	no data	1547	1440	yes	no data	1.5% after 8 years
Gates								
Graham								
Granville	38.0¢	actual cost	actual cost	no data	no data	yes	cash	none
Greene	IRS	no data	no data	171	163	yes	time off	none
Guilford	56.5¢	actual cost	actual cost	2371	2189	no	n/a	\$500 after 5 years, then an additional
								\$100 per year. Maximum of \$3,000. Not eligible if hired after 7/1/2010
Halifax	IRS	29	39	545	no data	yes	cash	2.0% after 5 years; 3.0% after 10 years
Harnett	no data	no data	no data	825	824	yes	time off	1.00% after 5 years; 1.50% after 10 years; 2.25% after 15 years; 3.25% after 20 years; 4.5% after 25 years
								200/ 6 5 200/ 6 40 200/ 5 15
Haywood	55.5¢	39	39	501	494	no	n/a	2.00% after 5 years; 2.50% after 10 years; 3.00% after 15 years; 3.50% after 20 Years; 4.00% after 30 years
Henderson	56.5¢	actual cost	actual cost	752	715	yes	cash	1.00% after 5 years; 2.00% after 10 years; 3.00% after 15 years; 5.0% after 20 years; 7.5% after 25 years
Hertford	48.0¢	41	65	197	192	yes	time off	\$100 after 1 year; \$400 after 5 years; \$600 after 10 years; \$800 after 15 years; \$1,000 after 20 years
Hoke	56.5¢	46	46	396	390	yes	cash	none
Hyde	56.5¢	no data	no data	123	120	yes	cash	\$400 after 5 years; \$600 after 10 years; \$800 after 15 years; \$1,000 after 20 years
								\$800 after 15 years; \$1,000 after 20 years
Iredell	55.5¢	55	52	938	908	yes	cash	none
Jackson	50.5¢	32	36	383	380	yes	cash	inone in inone
Johnston	56.5¢	actual cost	actual cost	no data	1001	yes	both	\$300 after 5 years; \$450 after 10 years; \$600 after 15 years; \$750 after 20 years
Jones	55.0¢	no data	no data	113	111	no	n/a	none
Lee	56.5¢	no data	no data	346	340	yes	cash	2.0% after 5 years; 3.0% after 10 years;
								4.0% after 15 years; 5.0% after 20 years;
								6.0% after 25 years
Lenoir	no data	no data	no data	no data	no data	yes	no data	1.0% after 5 years; 1.5% after 10 years;
								2.0% after 15 years; 2.5% after 20 years;
								3.0% after 25 years
Lincoln	55.5¢	35	35	671	no data	yes	cash	none
McDowell	no data	27.50	27.50	no data	no data	no data	no data	1.5% after 10 years; 2.25% after 15 years;
								3.25% after 20 years; 4.25% after 25 years
Macon								10
Madison	45.0¢	30.50	30.50	227	224	yes	both	none
Martin	no data	no data	no data	218	209	yes	time off	\$300 after 5 years; \$400 after 10 years;
								\$500 after 15 years; \$600 after 20 years;
							};	\$700 after 25 years; \$800 after 30 years
Mecklenburg	55.5¢	51-61	46-71	5376	4936	no	n/a	25.0% of bi-wkly after 10 years; 50.0% of bi-wkly after 15 years;
							}	75.0% of bi-wkly after 20 years; 100.0% of bi-wkly after 25 years
NAME - II	FF 5 /	d-t-		404	404			Program being phased out 07/2004.
Mitchell	55.5¢	no data	no data	181	181	yes	time off	1.0% after 10 years; 1.5% after 15 years;
Montgom	no -1-1-	no d-+-	no dot-	no d-t-			7/0	2.0% after 20 years; 2.5% after 25 years;
Montgomery	no data	no data	no data	no data	no data	no	n/a	2.0% after 10 years; 2.5% after 15 years;
		}						3.0% after 20 years; 3.5% after 25 years;
	UDC.			606	500		}	4.0% after 30 years
Moore	IRS	28	28	626	586	yes	both	⁹ 1.0% after 3 years; 2.0% after 6 years;
							}	3.0% after 11 years; 4.0% after 16 years;
NI I-								5.0% after 21 years
Nash	56.5¢	no data	no data	641	619	yes	time off	2.5% after 5 years; 4.0% after 10 years;
				ļļ			}	5.0% after 15 years; 6.0% after 20 years;
		}	:	; ;	1	1	3	6.5% after 25 years

	Reimburse	ments	······			<u>-</u>		
	Mileage	Meals/Day		Number of	Positions	On Call Co	mpensation	
County	Rate	In-State	Out-of-State	Budget	Filled	Provided	Basis	Longevity Pay Plan
New Hanover	56.5¢	46	46	1655	1573	yes	cash	none
Northampton	50.0¢	no data	no data	287	285	yes	cash	1.5% after 5 years; 2.5% after 10 years
			İ					2.75% after 15 years; 3.0% after 20 years
			1					3.5% after 25 years
Onslow	56.5¢	46	varies	1234	1159	yes	cash	is none
Orange	56.5¢	46	41-66	909	849	yes	both	1.5% after 10 years; 2.25% after 15 years;
			†					3.25% after 20 years; 4.5% after 25 years
Pamlico	28.5¢	46	46	150	no data	yes	cash	1.5% after 5 years; 2.25% after 15 years;
			†					3.25% after 20 years; 4.5% after 25 years;
Pasquotank	56.5¢	30.5	31.5	no data	no data	yes	cash	\$500 after 10 years; \$750 after 15 years;
. doquota						,,,,,		\$1,000 after 20 years; \$1,500 after 25 years
			†					\$2,000 after 30 years
Pender	IRS	40	40	393	384	yes	time off	1.0% after 5 years; 1.5% after 10 years;
· · · · · · · · · · · · · · · · · · ·	1110	70	10	000		ycs	unic on	2.25% after 15 years; 3.25% after 20 years;
			 					4.5% after 25 years
Doravimono	E0 E4	actual cost	actual cost	105	124		anah	none
Perquimans	50.5¢	actual cost	actual cost	125 410	401	yes	cash	1.0% after 5 years; 2.0% after 10 years;
Person	55.5¢	30	30	410	401	yes	cash	
			ļ					3.25% after 15 years; 4.50% after 20 years;
			ļļ					5.75% after 25 years
Pitt	no data	no data	no data	900	no data	yes	no data	1.5% after 10 years; 2.25% after 15 years;
			ļ					3.25% after 20 years; 4.5% after 25 years
Polk	48.5¢	38	38	no data	no data	yes	both	none
Randolph	IRS	25	25	767	767	yes	both	none 12 none
Richmond	IRS	30	30	no data	no data	yes	cash	\$100 after 5 years; \$250 after 10 years; \$350 after 15 years; \$500 after 20 years
Robeson	45.0¢	33	33	1083	1010	yes	time off	1.0% after 5 years; 2.0% after 10 years;
								3.0% after 15 years; 4.0% after 20 years;
								5.0% after 25 years
Rockingham	55.0¢	32	32	no data	680	yes	cash	1.5% after 6 years; 2.0% after 8 years;
								2.5% after 10 years; 3.0% after 12 years;
								3.5% after 14 years; 4.0% after 16 years;
								4.5% after 18 years; 5.0% after 20 years
Rowan	56.5¢	36	36	778	752	yes	time off	none in the second seco
Rutherford	no data	no data	no data	406	no data	yes	time off	\$50 after 1 year; 0.5% after 5 years .75% after 10 years; 1.125% after 15 years; 1.25% after 20 years
Sampson	56.5¢	no data	no data	526	502	yes	cash	1.50% after 10 years; 2.25% after 15 years; 3.25% after 20 years; 4.5% after 25 years
Scotland	40.0¢	IRS guidelines	IRS guidelines	309	285	yes	cash	none
Stanly	IRS	26	26	440	420	yes	both	1.5% after 5 years; 2.25% after 10 years;
			†					3.25% after 15 years; 4.5% after 20 years
Stokes								
Surry	56.5¢	IRS guidelines	IRS guidelines	526	522	yes	both	¹⁴ 1.5% after 10 years; 2.25% after 15 years;
-		30.0000	- 3- 3000					3.25% after 20 years; 4.5% after 25 years
Swain			†					
Transylvania	45.0¢	40	40	311	307	no	n/a	2.0% after 5 years; 3.0% after 11 years;
Transylvania	7J.U¢	70	, TO	311	307	110	i i/ Q	4.0% after 16 years; 5.0% after 21 years;
			-					maximum of \$1.250.
T	FC F4			00	00		-1-	<u></u>
Tyrrell	56.5¢	no data	no data	86	86	no	n/a	1.5% after 10 years; 2.25% after 15 years;
U.J.	no data						}	3.25% after 20 years; 4.5% after 25 years;
Union	no data	actual cost	actual cost	no data	no data	yes	cash	none s50 after 1 year; \$100 after 2 years; \$200 after 6 years; \$300 after 10 years; \$400 after 15 years; \$500 after
Vanco	55 F4	no data	no data	220	200	V00	ooch	\$50 after 1 year; \$100 after 2 years; \$200 after 6 years; \$300 after 10 years; \$400 after 15 years; \$500 after 25 years; \$1,000 after 31 years
Vance	55.5¢	no data	no data	339	309	yes	cash	1.50% after 10 years; 2.25% after 15 years;
Wake	55.5¢	no data	no data	3727	3280	yes	cash	
			ļ				{	3.25% after 20 years; 4.5% after 25 years.
								Program being phased out. Employees
			<u> </u>	}			}	hired after 6/16/1995 not eligible.
Warren	∤56.5¢	30	40	372	301	yes	both	none
Washington	50.0¢	47	47	no data	no data	no data	no data	1.0% after 5 years; 1.5% after 10 years;

January 2014								
	Reimburse	ments						
	Mileage	Meals/Day		Number of	Positions		mpensation	
County	Rate	In-State	Out-of-State	Budget	Filled	Provided	Basis	Longevity Pay Plan
								3.0% after 25 years
Watauga	50.0¢	34	34	no data	no data	yes	no data	1.0% after 5 years; 1.5% after 10 years; 2.0% after 15 years; 2.5% after 20 years; 3.0% after 25 years
Wayne	IRS	46	46	1210	1107	no data	no data	1.0% after 5 years; 1.5% after 10 years;
								2.0% after 15 years; 2.5% after 20 years;
								3.0% after 25 years
Wilkes	40.0¢	30	30	no data	746	no	n/a	\$300 after 1 year, \$600 after 5 years,
								\$900 after 10 years, \$1,200 after 15 years,
								\$1,500 after 20 years
Wilson	56.5¢	no data	no data	830	830	no data	no data	2.5% after 5 years; 3.0% after 10 years;
								3.5% after 15 years; 4.0% after 20 years
Yadkin	IRS	GSA rates	GSA rates	258	242	yes	time off	4 \$250 after 10 years; #375 after 15 years; \$525 after 20 years; \$725 after 25 years; \$1,000 after 30 years
Yancey	no data	no data	no data	no data	no data	yes	time off	2.25% after 15 years; 3.25% after 20 years
								4.5% after 25 years
1	Accrue 5 ho	urs time off for ea	: ich week on call	İ				
2	\$1.00 per ho	our on call		T				
3	\$50 per wee	ek					{	
4	DSS pager	\$200/month, Sher	iff Investigator/911	Director 1 hour/o	day on call statu	IS		
5	\$15 weekda	y nights, \$40 wee	kends					
<u>.</u>	\$300 per we		:					
7	\$200/week	DSS and Animal (Control	1			}	
3	Social Servi	ces are paid, other	ers receive time off	******				
9	\$10/day Mo	-Th, \$20/day Fr-S	u, \$30/holiday					
10	911 - \$1.00/	hr, Animal Contro	l - \$15.00/day					
11	\$100/week							
12)/wk; Animal Contro	l \$50/wk, overtin	ne + 2 hours if c	alled		
13		cell phone and \$3						
14		epartment and pos						
15	Accrue 4 ho	urs time off for ea	ch week on call				}	




redell	40	yes	time off	straight time	both	no	
Jackson	40	yes	time off	straight time	both	no	
Johnston	40	yes	time off	straight time	both	yes	
Jones	40		time off	straight time ⁶	time off	no	}
Lee	40	yes no	n/a	n/a	time off	no	
Lenoir	37.5	yes	no data	no data	time off	no	
Lincoln	40	no	n/a	n/a	cash	no	
McDowell	40	yes	time off	straight time	cash	no	
Macon	+0	yes	unie on	Straight time	Casii	110	
Madison	40	no	n/a	n/a	time off	no	
Martin	40		time off	straight time	time off		
Mecklenburg	40	yes no	n/a	n/a	cash	no no	
Mitchell	40		n/a	n/a	time off	no	
	40	no	n/a	n/a	time off		
Montgomery Moore	40	no				no	
Moore Nash	40	no	n/a n/a	n/a	both both	no	
	40	no		n/a	i	no	
New Hanover		no	n/a	n/a	cash	no	
Northampton	37.5	no	n/a time off	n/a	time off	yes	
Onslow	40 40	yes		straight time	time off	no	
Orange	40	no	n/a n/a	n/a	time off	no	
Pamlico		no		n/a	time off	no	
Pasquotank	40	no	n/a	n/a	cash	yes	
Pender	40 40	yes	time off n/a	straight time	time off time off	no	
Perquimans		no		n/a		no	
Person	37.5	no	n/a	n/a	both cash	yes	
Pitt	40	no	n/a	n/a		no	
Polk	37.5 - 40	yes	time off	straight-time	time off	no	
Randolph	40	no	n/a	n/a	time off	no	
Richmond	40	no	n/a	n/a	both	yes	
Robeson	40	no	n/a	n/a	time off	no	
Rockingham	40	no	n/a	n/a	time off	no	
Rowan	40	yes	time off ⁵	straight time	time off	no	
Rutherford	37.5	no	n/a	n/a	time off	no	
Sampson	40	yes	time-off	straight time	time off	no	
Scotland	40	yes	time off	straight time	both	no	
Stanly	37.5	no	n/a	n/a	cash	no	
Stokes							
Surry	40	yes	time off	straight time	both 1,4	no	
Swain							
Transylvania	37.5	no	n/a	n/a	both	yes	
Tyrrell	varies	no	n/a	n/a	time off	no	
Jnion	40	no	n/a	n/a	both	yes	
/ance	37.5	no	n/a	n/a	time off	no	
Nake	40	no	n/a	n/a	cash	no	
Narren	37.5	yes	time off	straight time	time off	no	
Nashington	37.5 - 40	no	n/a	n/a	both	yes	
Watauga Wayne	40	yes	time off	straight time	time off	no	
Navne	40	no	n/a	n/a	time off	no	

Wilkes	37.5	no	n/a	n/a	time off	no	
Wilson	40	no	n/a	n/a	cash	no	
Yadkin	40	no	n/a	n/a	time off	no	
Yancey	37.5	yes	time off	straight time	time off	no	
A NO							
1. Normally time	9 ΟΠ						
2. Depends on o	department						
Time off if use	ed within 3 pay peri	ods, cash otherwise					
4. EMS and C-C	Comm paid accoring	g to IRS co-efficient s	scale; TPT paid at tim	ne and one-half			
May accumul	ate up to a maximu	m of 40 hours					
Exempt empl	oyees may accumu	late up to 240 hours	of comp time				


TABLE XXXVI. EMPL	LOYEE/RET	IREE HEALT	H INSURA	NCE						
January 2014								,		
	Health In Choice	surance (Em	ployee O	nly Coverag	e)		γ	% Paid	Health Insurance for Retirees	
	of	Normal	Normal	Annual	Total	Employee	County		Retirees	Retirees Age
County		Deductible				Pays	Pays	Coverage	under Age 65	65 or More
Alamance		300	\$20	2,000	500.00	0.00	500.00	0%	100% county paid after 20 years service;	no
			ļ				J		75% after 15 years of service; 50% after 10	
Alexander		500	625	2.500	E00.64	0.00	500.64	0%	years of service. If hired before 7/1/2005	
Alexander Alleghany	no no	500 1,750	\$35 \$20	3,500 1,750	508.61 712.00	0.00	508.61 712.00	0%	:100% county paid Local Govt Retirement. Service requirement if hired before 10/16/2006	100% county paid Local Govt Retirement. Service requirement if hired before 10/16/2006
Anson	no	1.000	\$25	none	610.00	0.00	610.00	0%	57% county paid after 30 years service; 48% paid after age 62 and 25 years; 38% paid after	medicare supplement
		.,							age 62, 20 years	
Ashe	no	1,000	\$100	3,000	620.00	0.00	620.00	0%	100% county paid after 25 years service with	no
		£		1					Ashe County	
Avery	no	500	\$20	2,000	1181.68	0.00	1181.68		100% county paid after age 55, 20 years service	Up to \$2,000 county paid after 20 years service for a medicare supplement
Beaufort	yes	700	\$30	3,910	455.32	22.76	432.66	0%	:100% county paid after 20 years/age 60 or after 30 years regardless of age	medicare supplement
Bertie	no	2,000	\$25	4,000	583.00	0.00	583.00	0%	50% county paid after 15 years service and	100% county paid Medicare
20.00		-,000	1920	1,000				0.75	age 55: 100% county paid after 20 years	supplement
		1	-	1		-1			continuous or 25 years non-continuous	
Bladen		700	\$30	3,910	433.00	0.00	433.00	0%	ino data	no data
Brunswick		500	\$20	1,500	733.00	0.00		0%	100% county paid for disability retiree with 5 years or service retiree with 10 years	100% county paid for disability retiree with 5 years or service retiree with 10 years Medicare
Buncombe	yes	150	\$25	0	1198.00	65.00	1133.00	0%	100% county paid after 5 years service and age 60, after 20 years of service and age 50 or 30	medicare supplement
Burke	ves	1,500	\$20	4,500	542.00	0.00	542.00	0%	years service at any age 20% county paid after 5 years, 45% paid after 10 years, 60% paid after 15 years, 75% paid after	200
2011/C	yes	1,500	920	7,500	3-2.00	0.00	J-72.00	0 /0	20 years, 100% paid after 25 years 20 years, 45% paid after 10 years, 60% paid after 15 years, 75% paid after	
Cabarrus	ves	1,000	\$30	4,000	659.00	\$0/\$25	659.00	0%	100% county paid after 25 years service, 50% with less than 25 years service	no
Caldwell	no	1,000	no data	3,000	615.00	40.00	575.00	0%	50% county paid after 30 years service of not employed and covered elsewhere	no
Camden	no	2,000	\$15	3,000	560.00	0.00	560.00	0%	no	no
Carteret		1,000	100%	3,000	547.00	0.00		0%	100% county paid after 20 years service, age 50	no
Caswell	no	1,250	\$30	3,000	496.41	0.00	496.41	0%	County paid 100% with 30 years county service or 25 years service (15 with county) and age 60	ino
Catawba		1,250	100%	4,000	396.00	0.00	396.00	0%	or 75% with 20 years service (15 with county) and age 60. Hired after 12/18/2002	700
Chatham	yes no	150	\$15	2.000	639.00	0.00	639.00	0%	100% county paid after 30 years of service; 75% paid after 25 years; 50% after 20 years	no Ino
Cherokee		500	\$25	3.000	660.00	0.00		0%	100% county paid after 30 years of service	no
Chowan		500	\$30	no data	444.00	0.00	444.00	0%	100% county paid with full retirement and 20 years service with the county	100% county paid with full retirement and 20 years service with the county
Clay	no	1,500	no data	5,000	638.59	50.00	588.59	0%	100% county paid after 10 years of service/age 60	no
Cleveland		2,000	n/a	4,000	502.00	0.00		0%	ino	no
Columbus		2,500	\$40	6,000	610.39	0.00		0%	100% county paid after 20 years service	100% county paid after 20 years service medicare only
Craven	no	400	20%	1,500	457.00	0.00	457.00	0%	Sliding scale based on service after 20 years of service, eligible to remain on plan after 15 years with Craven County	no
Cumberland	no	1,000	\$30	3,000	551.00	21.00	530.00	0%	:100% County paid after 10 years service	100% County paid after 10 years service
Currituck	no	1,500	\$20	5,500	588.00	0.00		0%	50% county paid after 10 years, 75% after 15 years, 100% after 20 years	50% county paid after 10 years, 75% after 15 years, 100% after 20 years
Dare	no	1,500	\$35	3,500	643.00	0.00	643.00	100%	90% county paid with 20 years service, 95% paid with 25 years and 100% paid with 30 years	90% county paid with 20 years service, 95% paid with 25 years and 100% paid with 30 years
		1	1		1		1		service	service
Davidson	yes	1,000	20%	3,000	424.84	0.00	424.84	78%	1/3 county paid after 20 years, 2/3 after 25 years, 100% after 30 years, all age 55. None if hired	
Davie.		1,000	\$25	3.000	676.00	0.00	676.00	0%	after 6/30/2009 50% county paid after 20 years and age 60; 75% paid after 25 years any age and 100% paid	hired after 6/30/2009 none
Davie	no	1,000	\$25	3,000	070.00	0.00	070.00	0%	after 30 years of service at any age	none
Duplin	no 1	2,000	\$30	4,000	600.00	0.00	600.00	0%	50% county paid if hired before 8/18/2008 and with 10 years service; 50% county paid if hired	50% county paid if hired before 8/18/2008 and with 10 years service; 50% county paid if hired
Jupin 1	110	2,000		1,000		0.00		0,0	before 8/18/2008 and with 25 years service	before 8/18/2008 and with 25 years service
Durham	yes	500	\$20	2,500	535.00	62.85	472.15	50%	100% county paid after 20 years if hired before 7/1/06; after 30 years if hired on or after 7/1/06	100% county paid after 20 years if hired before 7/1/06; after 30 years if hired on or after
		<u> </u>	1	1	<u> </u>		<u> </u>			7/1/06 for medicare supplement
Edgecombe		2,000	\$100	4,000	597.00	0.00		0%	100% county paid after 30 years	ino
Forsyth		1,000	\$25 \$20	2,000	684 739.00	84 50.00	600	53% 0%	County paid with 20 years service if hired before 7/1/2007	Retirese may have coverage county pays for basic medicare plan retires pays for ungrade
Franklin	yes	500	φ∠∪	1,500	739.00	00.00	689.00	U%	100% county paid after 20 years/age 55 or after 30 years regardless of age	Retirees may have coverage, county pays for basic medicare plan, retiree pays for upgrade. Retire payment varies with age/service
Gaston	ves	1.500	\$1.500	2.000	623.56	0.00	623.56	80%	ino	no
Gates		1	1	1		1	T			
Graham			I		1		Į			
Granville	~~	750	\$20	2,000	575.00	25.00		0%	95% county paid after 22 years/age 62 or 25 years/age 55 or 30 years regardless of age	100% medicare supplement with 20 years service
Greene			no data	no data	686.00	30.00		0%	none Not eligible if hired on or after 7/1/2009	none
Guilford Halifax		200 2,500	\$20 \$35	2,000 3,500	765.00 479.00	35.00 0.00		65% 0%	Not eligible if hired on or after 7/1/2009 100% paid with 30 years service at employee only coverage level	Not eligible if hired on or after 7/1/2009 none
Hamett		2,700	100%	4,000	445.05	0.00		0%	50% county paid after 15 years service at employee only coverage level	County pays up to \$200 for medicare supplement at same percentage for retirees under 65.
- rannott	110	_,,,,,,,	10070	.,000	170.00	0.00	170.00	10,00	total of 30 years	payo up to ψεσο for medicare supplicate at same percentage for retifiees under συ.
Haywood	yes	1,000	\$25	3,000	770.00	0.00	770.00	0%	County pays 67% to 100% based on sliding scale of service and age between 15 and 30 years	County pays 100% for 30 years service, 67% for 20 years and 50% for 5 years toward a
			1	1			1		of service and less than or greater than age 60	medicare supplement
Henderson		500	\$15	2,500	898.00	60.00		0%	50% county paid after service/age total of 70, 75% after total of 75,100% after total of 80	no
Hertford	no	2,500	\$20	3,000	656.00	0.00	656.00	0%	100% county paid for retirees with 30 years service with Hertford Colunty. Several	100% county paid medicare supplement for retirees with 30 years service with Hertford
Hoke		1.000	\$35	5 000	525.00	0.00	525.00	00/	grandfathered programs for those hired before 8/6/2007	Coiunty. Several grandfathered programs for those hired before 8/6/2007 100% county paid after 30 years service, 75% after 25 years, 50% after 15 years, 25% after
TIONE	no	1,000	စုသဝ	5,000	325.00	0.00	5∠5.00	U%	none	100% county paid after 30 years service, 75% after 25 years, 50% after 15 years, 25% after 12 years
Hyde	1	1,000	\$30	4,000	608.00	0.00	608.00	0%	30% county paid after 20 years/ 60% county paid after 25 years/ 100% county paid after 30	no
	no			.,000	,500.00	0.00			vears	
•	no	1,000		1	1					4
Iredell		no data	no data	no data	603.00	0.00	603.00	0%	25% county paid after 15 years/age 55; 50% paid after 20 years/age 55; age 50, 75% after 25	no
Iredell	yes	no data	no data						years/age 55, 100% after 30 years/any age. All if hired from 7/1/06	no
Iredell Jackson	yes	no data 1,250	no data \$25	3,000	744.00	0.00	744.00	0%	years/age 55, 100% after 30 years/any age. All if hired from 7/1/06 100% county paid after 10 years service and age 60. Must be hired on or after 1/18/2001	no 100% county paid after 10 years service and age 60. Must be hired on or after 1/18/2001
Iredell Jackson Johnston	yes no yes	no data 1,250 750	no data \$25 \$20	3,000 3,750	744.00 525.00	0.00	744.00 525.00	0% no data	years/age 55, 100% after 30 years/any age. All if hired from 7/1/06	none for employees hired on or after 01/01/2011. Grandfatehred programs for earlier hires.
Iredell Jackson Johnston Jones	yes no yes	no data 1,250 750 2,000	no data \$25 \$20 \$25	3,000 3,750 4,000	744.00 525.00 534.18	0.00 0.00 133.54	744.00 525.00 400.64	0% no data 0%	years/age 55, 100% after 30 years/any age. All if hired from 7/1/06 1100% county paid after 10 years service and age 60. Must be hired on or after 1/18/2001 none for employees hired on or after 01/01/2011. Grandfatehred programs for earlier hires.	none for employees hired on or after 01/01/2011. Grandfatehred programs for earlier hires.
Iredell Jackson Johnston	yes no yes no yes	no data 1,250 750	no data \$25 \$20	3,000 3,750	744.00 525.00	0.00	744.00 525.00 400.64	0% no data	years/age 55, 100% after 30 years/any age. All if hired from 7/1/06 100% county paid after 10 years service and age 60. Must be hired on or after 1/18/2001	none for employees hired on or after 01/01/2011. Grandfatehred programs for earlier hires.

January 2014	Health I	surance (Em	plovee O	nly Coverage	e)				Health Insurance for Retirees]
	Choice	Surance (Ein	pioyee o	iny Coverage	Ÿ	7	γ	% Paid	reduti instruito foi reduces	
	of	Normal	Normal	Annual	Total	Employee	County	on Family	Retirees	Retirees Age
County	Plans	Deductible	Copay	Stop Loss	Cost	Pays	Pays	Coverage	lunder Age 65	65 or More
McDowell	no	1,000	\$20	60,000	self funded	0.00	all	0%	25% county paid after 15 years, 50% paid after 20 years, 75% paid after 25 years, 100% paid after 30 years.	no
Macon		1	 	1		<u> </u>	÷	1		
Madison Martin	no	300	10% \$25	1,800 2.500	618.00 636.97	0.00	618.00 636.97	0% 0%	;no	no
viartin Viecklenburg	yes	1,500 500	\$25	2,500	707.00	54.00		n/a	100% county paid after 25 years/age 50 after 30 years at any age.	50% county paid with 15 years
Mitchell	yes	no data	no data	no data	no data	no data	no data		75% county paid after 20 years,	75% county paid after 20 years,
VIIICIICII	yes	iio data	110 data	iio data	no data	iio data	iio data	iio data	87.50% after 25 years, 100% after	87.50% after 25 years, 100% after
		}	†	·	†	·	†	+	30 years of service	30 years of service
Montgomery	no	1.000	\$20	3.000	428.00	0.00	428.00	0%	None if hired after 07/01/2013	None if hired after 07/01/2013
Moore	no	1.250	\$30	3.250	658.00	0.00		0%	25% county paid after 15 years, 50% paid after 20 years, 100% paid after 30 years	25% county paid after 15 years, 50% paid after 20 years, 100% paid after 30 years
Nash	yes		\$25	4,500	621.97	25.00	606.97	0%	50% county paid after 10 years, 75% paid after 15 years, 100% paid after 20 years (pre- 07/2007 employees). None for employees hired 7/1/12 or later.	50% county paid after 10 years, 75% paid after 15 years, 100% paid after 20 years (Medicare only) Above is for pre-2001 retirees. None for employees hired 7/1/12 or later.
New Hanover	yes	1,000	\$30	4,000	673.00	40.00	633.00	43%	25% county paid after 15 years, 50% paid after 20 years, 75% after 25 years, 91% paid after 30 years	30 years. Medicare primary.
Northampton	no	500	\$15	2,500	677.00	135.00	542.00	0%	100% county paid after 30 years, 20 years/age 60 or 50% up to \$350 as of 7/1/2013	100% county paid after 30 years, 20 years/age 60 or 50% up to \$350 as of 7/1/2013
Onslow	yes	2,000	\$40	no data	511.00	0.00		0	100% county paid after 10 years; must be hired prior to 07/01/2009	no
Orange	yes	500	\$20	1,500	631.00	0.00	631.00	52%	100% county paid after 20 years, 50% paid with 10 years service if hired 7/1/2012 or later.	100% county paid after 20 years, 50% paid with 10 years service if hired 7/1/2012 or later.
Pamlico	no	500		\$4,000	590.00	0.00	590.00	0%	County pays 2% per year of county service	no
Pasquotank Pender	yes	500 500	\$30 \$20	1,500 3.000	547.00 628.00	0.00	547.00 628.00	0%	100% county paid after 25 years 100% county paid after 30 years, 100% county paid after 25 years/ age 55	100% county paid after 25 years supplement 100% county paid after 20 years Medicare supplement only
Penger Perguimans	no no	500	\$20	1.500	547.44	0.00	547.44	0%	100% county paid after 30 years, 100% county paid after 25 years/ age 55	no
Person	no		\$20	3,000	470.00	0.00	470.00	0%	50% county paid after 20 years, 75% paid after 25 years; 100% paid after 30 years.	no
Diff	no		\$20	2.500	636.00	40.00	596.00	0%	100% county paid after 20 years, 75% paid after 25 years, 100% paid after 30 years.	no
olk	no	500 1 10 /8	\$25	3.000	527.00	0.00		0%	no	no
Randolph	yes	1.500	100%	2.000	526.00	0.00	526.00	0%	:50% county paid after 20 years, 75% after 25 years, 100% after 30 years	no
Richmond	no		\$25	2.000	632.00	0.00	632.00	0%	100% county paid after 30 years service	no
Robeson	yes	2,500	\$25	4,500	660.00	0.00	660.00	0%	100% county paid after 20 years and age 50 or 30 years of service at any age	100% county paid medicare supplement after 30 years
Rockingham	no	1,000	no data	2,500	432.00	0.00	432.00	0%	50% county paid after 20 years service; 75% paid after 25 years and 100% paid after 30 years of service. Various grandfather dates	100% county paid after 30 years if hired before 8/16/07. No contribution after that date
Rowan	no	1,000	\$30	2,500	670.00	67.00	603.00	0%	100% county paid after 20 years with the county and age 55, not eligible if hired after 01/22/2102	no
Rutherford	yes	700	\$30	3,210	459.00	23.00	436.00	0%	ino data	no data
Sampson	no	500	\$30	2,000	935.00	0.00	935.00	\$245/mo	100% county paid after 20 years of service, 75% after 15 years service	no
Scotland	no	1,500	\$35	5,000	613.94	0.00	613.94	0%	100% county paid after 15 years and age 62 if hired before 7/1/04	100% county paid after 15 years if hired before 7/1/04
Stanly Stokes	no	1.000	\$25 \$30	3,000	788.00	0.00		0%	no	10
Surry	yes	1,000	\$30	4,000	672.00	106.00	566.00	no data	50% county paid after 20 years/age 55, 50% paid after 30 years regardless of age, no coverage if hired after 06/16/08	Employee may take supplement with the county paying 50%
Swaiii Fransvlvania		1.500	\$40	2.000	534.00	0.00	534.00	10/	: : :60% county paid after 5 years/age 60, 80%	200
i i ali Sylvaliia	yes	1,500	\$4U	2,000	334.00	0.00	334.00	1 70	after 20 years/age 55, 100% after 30 years	110
			 		·	†			all service must be with the county	
Tyrrell	no	500	\$25	3,500	608.00	0.00	608.00	0%	100% county paid after 20 years service	100% Medicare supplement after 20 years of service
Jnion	no	750	20%	2,750	622.00	20.00	602.00	0%	none	100% Medicare supplement after 20 years service
/ance	no	1,000	\$25	3,000	654.00	0.00	654.00	0%	100% county paid after 30 years if hired 7/1/2011 or later	100% county paid supplement after 15 years
Vake	yes		\$20	2,500	57.00	40.00		51%	None if hired after 06/30/2011, various grandfathered contributions for those employeed prior to that date	None if hired after 06/30/2011, various grandfathered contributions for those employeed prior to that date
Warren	no	1	\$25	3,000	589.14	0.00		0%	No County contribution, employee can participate with 20 years with County and age 60 or 30 years in NCLGERS, 20 years with County and age 55	No County contribution, employee can participate with 20 years with County and age 60 or 30 years in NCLGERS, 20 years with County and age 55
Washington	yes	700	\$30	3,210	455.00	0.00	455.00	45%	no	no
Natauga	no			2,500	494.00	0.00	494.00	\$30/mo	\$300 county paid after 20 years of service, \$400 after 25 years	no 100% county paid supplement after 25 years, none for employees hired after 7/1/09
Wayne	yes	1,000	\$20	2,000	no data	no data	no data	0%	\$600 county paid after 25 years and age 55, none for employees hired after 7/1/09	
Vilkes	no		\$0	3,750	725.00	0.00		50%	100% county paid after 30 years, 63% after 25 years,	no
Vilson Yadkin	no no	1,000	\$25	2,000 1.500	567.00 448.00	0.00	567.00 448.00	0% 0%	no 100% county paid with 5 years service	no no
radkin Yancev	no ves	1.500	no data 20%	3.000	448.00	0.00 23.07	448.00	38.0%	;100% county paid with 5 years service :no data	ino ino data
rancey	yes	(1,000	ZU70	3,000	;400.9T	23.07	+13.04	30.0%	;iiu uata	IIU uata




Johnston 4 Jones 3 Lee 3 Lenoir II Lincoln 3 McDowell s Macon Madison 3 Martin 2 Mecklenburg 1 Mitchell r Montgomery 2 Moore II Nash 2 New Hanover 3 Northampton 2 Onslow 3	23.00 42.00 32.76 32.74 Included w/Health 34.00 self funded 36.00 23.96 19.00 not provided 28.00 Included w/Health 29.90 35.00 28.00 34.00	0.00 42.00 32.76 32.74 0.00 0.00 5.00 0.00 0.00 4.00 28.00	23.00 0.00 0.00 0.00 34.00 all 0.00 23.96 14.00 28.00	80% 100% 100% 100% 100% 100% 100%	80%/50% no data tiers 80% 80%/50% 80%/50% 80% 80% 70%	1,000 1,250 1,000 1,000 1,500 1,000 1,500 1,000 2,000 1,000	yes yes yes yes yes yes yes yes yes yes	150,000 1 x salary 20,000 50,000 yes 100,000 20,000 20,000 10,000 1,000,000 no data	100% 100% 100% 100% no data 0% 100% 100%	0% 0% 0% 0% no data 100% 0% 0%
Johnston	42.00 32.76 32.74 Included w/Health 34.00 self funded 36.00 23.96 19.00 not provided 28.00 Included w/Health 29.90 35.00 28.00 34.00	42.00 32.76 32.74 0.00 0.00 36.00 0.00 5.00 0.00 0.00 4.00	0.00 0.00 0.00 34.00 all 0.00 23.96 14.00 28.00	100% 100% 100% 100% 100% 100% 100% 100%	no data tiers 80% 80%/50% 80%/50% 80%/50% 80% 70%	1,250 1,000 1,000 1,500 1,000 1,500 1,000 2,000 1,000	yes yes yes yes yes yes yes yes yes yes	1 x salary 20,000 50,000 yes 100,000 20,000 10,000 1,000,000	100% 100% 100% no data 0% 100% 100% 100%	0% 0% 0% no data 100% 0% 0% 100%
Johnston	42.00 32.76 32.74 Included w/Health 34.00 self funded 36.00 23.96 19.00 not provided 28.00 Included w/Health 29.90 35.00 28.00 34.00	42.00 32.76 32.74 0.00 0.00 36.00 0.00 5.00 0.00 0.00 4.00	0.00 0.00 0.00 34.00 all 0.00 23.96 14.00 28.00	100% 100% 100% 100% 100% 100% 100% 100%	no data tiers 80% 80%/50% 80%/50% 80%/50% 80% 70%	1,250 1,000 1,000 1,500 1,000 1,500 1,000 2,000 1,000	yes yes yes yes yes yes yes yes yes yes	1 x salary 20,000 50,000 yes 100,000 20,000 10,000 1,000,000	100% 100% 100% no data 0% 100% 100% 100%	0% 0% 0% no data 100% 0% 0% 100%
Jones 3 Lee 3 Lenoir II Lincoln 3 McDowell S Macon Madison 3 Martin 2 Mecklenburg 1 Mitchell II Montgomery 2 Moore II Nash 2 New Hanover 3 Northampton 2 Dnslow 3	32.76 32.74 Included w/Health 34.00 self funded 36.00 23.96 19.00 not provided 28.00 Included w/Health 29.90 35.00 28.00 34.00	32.76 32.74 0.00 0.00 36.00 0.00 5.00 0.00 0.00 4.00	0.00 0.00 34.00 all 0.00 23.96 14.00 28.00	100% 100% 100% 100% 100% 100% 100%	tiers 80% 80%/50% 80%/50% 80% 80%/50% 80%/70%	1,000 1,000 1,500 1,000 1,500 1,000 2,000 1,000	yes yes yes yes yes yes yes yes yes yes	20,000 50,000 yes 100,000 20,000 20,000 10,000 1,000,000	100% 100% no data 0% 100% 100% 100%	0% 0% no data 100% 0% 0% 100%
Lee 3 Lenoir II Lincoln 3 McDowell S Macon Madison 3 Martin 2 Mecklenburg 1 Mitchell I Montgomery 2 Moore II Nash 2 New Hanover 3 Northampton 2 Doslow 3	32.74 Included w/Health 34.00 self funded 36.00 23.96 19.00 not provided 28.00 Included w/Health 29.90 35.00 28.00 34.00	32.74 0.00 0.00 36.00 0.00 5.00 0.00 0.00 4.00	0.00 34.00 all 0.00 23.96 14.00 28.00	100% 100% 100% 100% 100% 100% 100%	80% 80%/50% 80%/50% 80% 80% 80%/50% 80% 70%	1,000 1,500 1,000 1,500 1,000 2,000 1,000	yes yes yes yes yes yes yes yes yes yes	50,000 yes 100,000 20,000 20,000 10,000 1,000,000	100% no data 0% 100% 100% 100%	0% no data 100% 0% 0% 0% 100%
Lenoir II Lincoln 3 McDowell s Macon Madison 3 Martin 2 Mecklenburg 1 Mitchell r Montgomery 2 Moore II Nash 2 New Hanover 3 Northampton 2 Doslow 3	Included w/Health 34.00 self funded 36.00 23.96 19.00 not provided 28.00 Included w/Health 29.90 35.00 28.00 34.00	0.00 0.00 36.00 0.00 5.00 0.00 0.00 4.00	34.00 all 0.00 23.96 14.00 28.00	100% 100% 100% 100% 100% 100%	80%/50% 80%/50% 80% 80% 80%/50% 80% 70%	1,500 1,000 1,500 1,000 2,000 1,000	yes yes yes yes yes yes yes	yes 100,000 20,000 20,000 10,000 1,000,000	no data 0% 100% 100% 100% 0%	no data 100% 0% 0% 0% 100%
Lincoln 3 McDowell 8 Macon 9 Madison 3 Martin 2 Mecklenburg 1 Mitchell n Montgomery 2 Moore II Nash 2 New Hanover 3 Northampton 2 Dnslow 3	34.00 self funded 36.00 23.96 19.00 not provided 28.00 Included w/Health 29.90 35.00 28.00 34.00	0.00 36.00 0.00 5.00 0.00 0.00 4.00	0.00 23.96 14.00 28.00	100% 100% 100% 100% 100% 100%	80%/50% 80% 80%/50% 80% 70%	1,000 1,500 1,000 2,000 1,000	yes yes yes yes yes	100,000 20,000 20,000 10,000 1,000,000	0% 100% 100% 100% 0%	100% 0% 0% 0% 0% 100%
McDowell s Macon Madison 3 Martin 2 Mecklenburg 1 Mitchell n Montgomery 2 Moore II Nash 2 New Hanover 3 Northampton 2 Dnslow 3	self funded 36.00 23.96 19.00 not provided 28.00 Included w/Health 29.90 35.00 28.00 34.00	0.00 36.00 0.00 5.00 0.00 0.00 4.00	0.00 23.96 14.00 28.00	100% 100% 100% 100%	80% 80%/50% 80% 70%	1,500 1,000 2,000 1,000	yes yes yes yes	20,000 20,000 10,000 1,000,000	100% 100% 100% 0%	0% 0% 0% 100%
Macon Madison 3 Martin 2 Mecklenburg 1 Mitchell n Montgomery 2 Moore II Nash 2 New Hanover 3 Northampton 2 Dnslow 3	36.00 23.96 19.00 not provided 28.00 Included w/Health 29.90 35.00 28.00 34.00	36.00 0.00 5.00 0.00 0.00 4.00	0.00 23.96 14.00 28.00	100% 100% 100% 100%	80%/50% 80% 70%	1,000 2,000 1,000	yes yes yes	20,000 10,000 1,000,000	100% 100% 0%	0% 0% 100%
Madison 3 Martin 2 Mecklenburg 1 Mitchell n Montgomery 2 Moore li Nash 2 New Hanover 3 Northampton 2 Dnslow 3	23.96 19.00 not provided 28.00 Included w/Health 29.90 35.00 28.00 34.00	0.00 5.00 0.00 0.00 4.00	23.96 14.00 28.00 29.90	100% 100% 100%	80% 70%	2,000 1,000	yes yes	10,000 1,000,000	100% 0%	0% 100%
Martin 2 Mecklenburg 1 Mitchell n Montgomery 2 Moore li Nash 2 New Hanover 3 Northampton 2 Dnslow 3	23.96 19.00 not provided 28.00 Included w/Health 29.90 35.00 28.00 34.00	0.00 5.00 0.00 0.00 4.00	23.96 14.00 28.00 29.90	100% 100% 100%	80% 70%	2,000 1,000	yes yes	10,000 1,000,000	100% 0%	0% 100%
Mecklenburg 1 Mitchell n Montgomery 2 Moore li Nash 2 New Hanover 3 Northampton 2 Dnslow 3	19.00 not provided 28.00 Included w/Health 29.90 35.00 28.00 34.00	0.00 0.00 0.00 4.00	14.00 28.00 29.90	100%	70%	1,000	yes	1,000,000	0%	100%
Mitchell n Montgomery 2 Moore II Nash 2 New Hanover 3 Northampton 2 Dnslow 3	not provided 28.00 Included w/Health 29.90 35.00 28.00 34.00	0.00 0.00 4.00	28.00 29.90	100%						
Montgomery 2 Moore II Nash 2 New Hanover 3 Northampton 2 Dnslow 3	28.00 Included w/Health 29.90 35.00 28.00 34.00	0.00 4.00	29.90		80%/20%		ycs		100%	0%
Moore II Nash 2 New Hanover 3 Northampton 2 Onslow 3	Included w/Health 29.90 35.00 28.00 34.00	0.00 4.00	29.90			1,000	no	annual salary	100%	0%
Nash 2 New Hanover 3 Northampton 2 Onslow 3	29.90 35.00 28.00 34.00	4.00			60%/50%	1,000	yes	500,000	100%	0%
New Hanover 3 Northampton 2 Onslow 3	35.00 28.00 34.00	4.00		100%	80%/50%	1,000	yes	1 x salary	100%	0%
Northampton 2 Onslow 3	28.00 34.00		31.00	100%	80%/50%	1,000	yes	none	10070	0 70
Onslow 3	34.00	20.00	0.00	100%	80%	1,000	yes	no data	100%	0%
		0.00	34.00	100%	80%/50%	1,000	no	n/a	100 /6	0 /0
		0.00	24.00	100%	85%/50%	1,200		50,000	100%	0%
	24.00 20.00	0.00	20.00	100%	80%/50%	1,000	yes	10,000	100%	0%
	20.12	20.12	0.00	100%	80%/50%	1,000	yes	10,000	100%	0%
	Included w/Health	20.12	0.00	100%	80%	1,250	yes	10,000	100%	0%
(20.12	0.00	20.12	100%	80%/50%	1,000	yes no	300,000	0%	100%
	29.00	0.00		100%	80%	750		10,000	100%	0%
	reimbursement plan	0.00	29.00	100% 100% to \$200	50%	650	yes	150,000	100%	0%
	29.00	29.00	0.00	100% to \$200	80%/50%	1,000	yes	15,000	100%	0%
							yes			
	25.98 30.00	25.98	0.00 30.00	100%	80%/50%	1,000	yes	10,000 5,000	100%	0%
	29.00	0.00		100%	80%/50%	1,000	yes	4	100%	0%
		29.00 0.00	0.00 33.00	100% 100	80% 80%/50%	1,200 1,000	yes	25,000	100%	0%
	33.00	. 2				. 4 2	yes	n/a		
	31.78 28.00	31.78	0.00	100%	80%/50%	1,000	yes	n/a	1000/	0%
		0.00	28.00	100%	80%/50%	1,500	no data	10,000	100%	
	26.44	0.00	26.44	100%	80%	1,000	yes	10,000	100%	0%
	29.08 23.00	15.08	14.00	100%	80%	1,000	yes	20,000	50%	50%
	23.00	0.00	23.00	100%	50% after \$50 ded	1,000	yes	n/a		
Stokes								20.000	4000/	00/
-	not offered			ļ			yes	30,000	100%	0%
Swain	L			4000/	000//500/	4 000		40.000	4000/	00/
F	Included w/Health	05.00	0.00	100%	80%/50%	1,000	yes	10,000	100%	0%
	35.00	35.00	0.00	100%	80%/50%	1,500	yes	60,000	100%	0%
	32.00	0.00	32.00	100%	80%	1,000	yes	5 x salary	0%	100%
	30.00	0.00	30.00	100%	80%	1,000	yes	25,000	100%	0%
		4.00	27.00	100%	80%/50%	1,250	yes	5 x salary	0%	1 x salaı
	Included w/Health			100%	80%/50%	1,000	yes	20,000	100%	0%
		0.00	28.00	100%	no data	1,000	yes	50,000	100%	0%
	22.85	0.00	22.85	100%	80%/50%	1,000	yes	80,000	100%	0%
	19.00	19.00	0.00	100%	50%	1,000	yes	annual salary	100%	0%
	30.00 34.00	0.00 29.00	30.00 5.00	100% 100%	no data 80%/50%	1,000 1,500	yes	30,000 n/a	100%	0%

Yadkin	no data		all	100%	50%	1,000	yes	10,000	100%	0%
Yancey	30.24	30.24	0.00	100%	80%/50%	1,000	yes	no data	0%	100%



ackson	yes	0.00%	no	n/a	yes	2013	0	no	2.00%	0.00%
ohnston	yes	5.00%	yes	2012	yes	2013	no data	yes *	no data	no data
ones	yes	0.00%	yes	2013	yes	2013	no data	no	2.00%	0.00%
.ee	yes	3.00%	yes	2013	yes	2013	0	yes *	1.70%	0.00%
enoir	yes	5.00%	yes	2013	yes	2013	0	no	no data	no data
incoln	yes	0.00%	yes	2008	yes	2009	2.50%	no	no data	no data
/lcDowell	yes	5.00%	yes	2013	yes	2013	0	no	2.50%	0.00%
/lacon										
/ladison	yes	0.00%	no	n/a	no	n/a	no data	no	0.00%	no data
1artin	yes	3.00%	yes	1999	yes	1999	0	no	0.00%	0.00%
lecklenburg	yes	5.00%	yes	2006	yes	2013	0	yes *	n/a	3.00%
/litchell	yes	no data	yes	no data	yes	no data	5.00%	no	1.60%	no data
/lontgomery	yes	5.00%	yes	2001	yes	2001	to 10%	no	0.00%	0.00%
Moore	yes	1.50%	yes	2013	yes	2013	0	no	0.00%	0.00%
lash	yes	5.00%	yes	2008	yes	2010	5.00%	no	unknown	unknown
lew Hanover	yes	0.00%	yes	2012	yes	2012	0	yes *	2.00%	1.50%
lorthampton	yes	no data	yes	2003	yes	2003	2.50%	no	0.00%	0.00%
Onslow	yes	0.50%	yes	2013	yes	2013	0	yes *	0.00%	0.00%
										\$500 or /\$1000
Orange	yes	to \$1200	yes	2012	yes	2012	0	yes *	2.00%	lump sum
amlico	yes	0.00%	yes	no data	yes	no data	6.00%	no	no data	no data
Pasquotank	no	n/a	yes	2006	yes	2006	1.50%	no	no data	no data
ender	yes	0.00%	yes	2013	yes	2013	0	no	0.00%	0.00%
erquimans	yes	0.00%	yes	2004	yes	2004	0	no	2.00%	0.00%
Person	yes	5.00%	yes	2013	yes	2013	5.00%	no	0.00%	2.50%
itt	yes	5.21%	yes	2008	yes	2013	no data	yes	0.00%	0.00%
Polk	yes	0.00%	yes	2004	yes	2009	5.00%	no	2.50%	no data
Randolph	yes	2.00%	yes	2012	yes	2012	0	yes *	1.50%	2.00%
Richmond	yes	5.00%	yes	2013	yes	2013	no data	no	-2.00%	0.00%
Robeson	yes	4.00%	yes	no data	yes	2012	no data	no	no data	no data
Rockingham	yes	0.00%	yes	2013	yes	2013	0	yes *	1.50%	0.00%
Rowan	yes	3.00%	yes	2013	yes	2013	2.00%	yes *	0.00%	0.00%
Rutherford	yes	3.25%	yes	no data	yes	no data	no data	no	no data	no data
Sampson	yes	2.53%	yes	2003	yes	2013	5.00%	no	0.00%	0.00%
cotland	yes	2.00%	yes	2013	yes	2013	2.50%	no	0.00%	0.00%
Stanly	yes	0.00%	yes	2008	yes	2008	no data	no	no data	no data
Stokes	-									
Surry	yes	0.00%	yes	2013	yes	2013	2.5-3.0%	no	0.00%	2.50%
Swain										
ransylvania	yes	0.00%	no	2007	yes	2007	0	no	3.00%	0.00%
yrrell	yes	0.00%	no	n/a	yes	2012	no data	no	no data	no data
Inion	yes	5.00%	yes	2013	yes	2013	n/a	yes *	n/a	3.78%
ance	yes	0.00%	yes	2013	yes	2013	0	no	0.00%	0.00%
Vake	yes	5.00%	yes	2013	yes	2013	0	yes *	n/a	2.75%
Varren	yes	0.00%	yes	2012	yes	2012	0	no	no data	no data
Vashington	yes	3.00%	yes	1998	yes	2001	no data	no	no data	no data
/atauga	yes	5.00%	yes	no data	yes	no data	no data	no	2.00%	0.00%
/ayne	yes	5.00%	yes	2012	yes	2012	0	no	0.00%	0.00%
Vilkes	yes	0.00%	yes	2013	yes	2013	no data	no	no data	no data

Wilson	yes	2.50%	yes	1995	yes	1995	no data	no	2.00%	n/a	***************************************
Yadkin	yes	1.00%	yes	2013	yes	2013	0	yes *	2.00%	1.50%	
Yancey	yes	0.00%	yes	2011	yes	2011	0	no	0.00%	no data	
* - Web Addresse	es of Pay Plans	S									
Alexander	www.ale	xandercountync.gov									
Catawba	www.cata	awbacountync.gov/humar	resources/Sala	ryPlan.pdf	l						
Cleveland		velandcounty.com									
Cumberland	www.co.	cumberland.nc.us									
Franklin	www.frar	nklincountync.us									
Gaston	www.gas	stongov.com									
Harnett	www.har	nett.org									
Johnston		nstonnc.com									
Lee		countync.gov									
Mecklenburg	www.me	ckweb.mecklenburgcount	ync.gov								
New Hanover	www.nhc										
Onslow	www.ons	slowcountync.gov/HR									
Orange		ngecountync.gov/prsn/ind	lex.asp								
Randolph		randolph.nc.us									
Rockingham		rockingham.nc.us									
Rowan		vancountync.gov									
Union		union.nc.us									
Wake		kegov.com									
Yadkin	www.yad	Ikincountync.gov									



redell	yes	both	yes	official	yes	official	yes	official	none	cell phone, FAX	c. d
Jackson	ves	county	yes	county	no		yes	county	none	tablets	
Johnston	yes	both	yes	official	yes	official	yes	county	none	laptop, printer internet card, FAX	b
Jones	yes	both	no		no		no		none	laptop	
_ee	ves	both	yes	official	no		yes	both	none	no	
_enoir	no		no		no		no		n/a	no	
Lincoln	no		no		no		no			no	
McDowell	no		no		no		no		n/a	computers	
Macon					1		1			55	
Madison	no		no		yes	official	no		none	laptop	
Martin	yes	county	yes	county	no data	Oniolai		county	none	no	
Mecklenburg	yes	both	yes	both	yes	both	yes yes	both	none	cell phone	
Mitchell	no	5001	no	DOUT	no	5001	no	5001	n/a	no	
Montgomery	yes	official	yes	official	no		no		none	no	
Moore	no	Unicial	no	Omera	no		no		n/a	no	
Nash	no		no		no			county	none	iPad	
New Hanover	-{	both		both	no		yes	county	none	cell phone, iPad	
	yes	~- {	yes	official		official	no	oount.	. 		
Northampton	yes	both	yes		yes	official	yes	county	none	no	
Onslow	yes	both	yes	both	yes	both	yes	both	n/a	no	
Orange	yes	county	yes	county	yes	both	yes	county	none	cell phone, computer or tablet, FAX	d,e
Pamlico	yes	county	yes	county	no		yes	county	none	no	
Pasquotank	no	1 41.	no	141-	no		no		none	no	
Pender	yes	both	yes	both	no		yes	county	none	computer, printer, cell phone	1
Perquimans	no		no		no		no		n/a	iPad	
Person	yes	county	yes	county	no		yes	county	none	no	
Pitt	yes	both	no		no		yes	county	none	no	
Polk	no		no		no		no		n/a	no	
Randolph	yes	no data	no		no		no		none	no	
Richmond	yes	county	yes	county	yes	official	no		none	yes, unspecified	
Robeson	yes	county	yes	official	yes	both	yes	county	none	cell phone, iPad	
Rockingham	no data		no data		no data		no data		no data	no data	
Rowan	yes	both	yes	official	no	}	yes	county	none	any requested	b
Rutherford	yes	no data	yes	no data	no		yes	no data	none	cell phone, computer, iPad	
Sampson	yes	county	yes	county	yes	county	yes	county	none	laptop, fax machine	
Scotland	no		yes	county	no		yes	county	none	iPad	
Stanly	no		no		no		no		none	cell phone	
Stokes	{										
Surry	yes	both	no		no		yes	county	none	iPad, cell phone	b
Swain	1										
Transylvania	yes	no data	yes	no data	no		no		none	laptops	
Tyrrelĺ	yes	official	yes	official	no		no		none	no	
Jnion	no		no		no		yes	county	none	tablets	
Vance	yes	county	yes	county	no	1	no		none	tablets	
Wake	yes	both	yes	both	no		yes	both	none	laptops, tablets, cell phones	f
Warren	no		no		no		no		n/a	laptops	
Vashington	no		no		no	1	no		n/a	\$25/mo for cell phone	
Watauga	yes	no data	yes	no data	yes	no data	yes	no data	no data	no data	
Vayne	yes	no data	no	uuta	no		no		none	tablets	
Vilkes	yes	county	yes	county	no		yes	county	none	cell phone, tablet	

Wilson	no data		no data		no data		no data		none	tablets, laptops	
Yadkin	yes	county	yes	official	yes	official	yes	official	none	iPad	d,j
Yancey	no		no		yes	no data	no		none	iPad	
		}									
 Cell phone 	e provided to	commiss	ion chair								
	id vision pla										
b. Flex spen	ding accoun	ts at officia	al's expense	!							
c. Short Terr			expense								
d. Vision pla	n at official's	expense									
e. Sportsple:	c membersh	ip (County	paid)								
f. AD&D Co											
g. Participation											
i. County pay	s single lev	el coverag	e for Health	/Dental, co	ommissione	r pays for o	dependent	S			
j. Supplemer	ntal life at off	ficial's expe	ense								

3000 C			Service Communication Communic
anne anne	and a supplier of the supplier		and a second sec
	and a second	and the second	
and and			and and another
100			and the second
			1 1 1 1 1 1 1 1 1 1 1 1 1 1 1 1 1 1 1

Halifax	yes	no data	no data	no data
Harnett	yes	yes	no	no
Haywood	yes	yes	yes	yes
Henderson	yes	yes	yes	yes
Hertford	yes	yes	no	no
Hoke	no	yes	no	no
Hyde	no	yes	no	no
Iredell	yes	yes	yes	no
Jackson	yes	yes	no	no
Johnston	yes	yes	no	yes
Jones	yes	yes	no	yes
Lee	yes	yes	no data	yes
Lenoir	no data	no data	no data	no data
Lincoln	no data	no data	no data	no data
McDowell	no	yes	no	no
Macon				
Madison	no	no	no	no
Martin	no data	no data	no data	no data
Mecklenburg	yes	yes	no	yes
Mitchell	no	no data	no data	no data
Montgomery	no	yes	no	no
Moore	yes	yes	no	no
Nash	yes	yes	no	yes
New Hanover	yes	yes	developing	yes
Northampton	yes	yes	no	no
Onslow	yes	no data	no data	no data
Orange	yes	yes	no	yes
Pamlico	no data	yes	no data	no data
Pasquotank	yes	yes	yes	yes
Pender	yes	yes	no	no
Perquimans	yes	yes	no	no
Person	yes	yes	yes	yes
Pitt	yes	yes	no	yes
Polk	yes	yes	no	no
Randolph	yes	yes	no	yes
Richmond	no	yes	no	yes
Robeson	yes	yes	no	no
Rockingham	no data	no data	no data	no data
Rowan	yes	yes	no	yes
Rutherford	yes	yes	no data	yes
Sampson	yes	yes	no	yes

Scotland	no	no	no	yes
Stanly	yes	yes	no data	yes
Stokes				
Surry	yes	yes	no	yes
Swain				
Transylvania	no data	no data	no data	no data
Tyrrell	no	yes	no	no
Union	yes	yes	no	yes
Vance	yes	yes	no	no
Wake	yes	yes	no	yes
Warren	yes	yes	no	no
Washington	no data	no data	no data	no data
Watauga	yes	yes	yes	no
Wayne	yes	yes	yes	yes
Wilkes	no	no	no	no
Wilson	no	yes	yes	yes
Yadkin	yes	no	no	no
Yancey	no	yes	no	yes